

Life and Living Skills

Entry Level 1 10160, 10161, 10162, 10163, 10181, 10164 Entry Level 2 10165, 10166, 10167, 10182, 10168 Entry Level 3 10169, 10170, 10171, 10183, 10172

A Guide to Writing Centre-Set Assignments

February 2015



www.ocr.org.uk

CONTENTS

INTRODUCTION	3
1. UNDERSTANDING THE UNIT DOCUMENT	4
LEARNING OUTCOMES	7
ASSESSMENT CRITERIA	8
THE THIRD COLUMN	9
COMMAND WORDS AND TERMS IN THE AC	10
2. METHODS OF ASSESSMENT	13
3. WRITING A SUCCESSFUL ASSIGNMENT	15
A BEGINNER'S GUIDE	15
A HOLISTIC APPROACH	21
4. COMMON PITFALLS	35
5. CHECKLIST	36



We'd like to know your view on the resources we produce. By clicking on the 'Like' or 'Dislike' button you can help us to ensure that our resources work for you. When the email template pops up please add additional comments if you wish and then just click 'Send'. Thank you.

OCR Resources: the small print

OCR's resources are provided to support the teaching of OCR specifications, but in no way constitute an endorsed teaching method that is required by the Board and the decision to use them lies with the individual teacher. Whilst every effort is made to ensure the accuracy of the content, OCR cannot be held responsible for any errors or omissions within these resources. © OCR 2015 - This resource may be freely copied and distributed, as long as the OCR logo and this message remain intact and OCR is acknowledged as the originator of this work. OCR acknowledges the use of the following content: Front and back cover images: Jane0606/Shutterstock.com • Thumbs up and down icons: alexwhite/Shutterstock.com • Page 7 Cloud Epsicons/Shutterstock.com • Page 7 Cloud Epsicons/Shutterstock.com • Page 16 Hand tree: anemad/Shutterstock.com • Page 7 Lioud Epsicons/Shutterstock.com • Page 17 Flower beds DavidHughes/Shutterstock.com • Page 23 Piggy bank house originalpunkt/Shutterstock.com • Page 23 Shopping basket Cherries/Shutterstock.com

Please get in touch if you want to discuss the accessibility of resources we offer to support delivery of our qualifications: resources feedback@ocr.org.uk

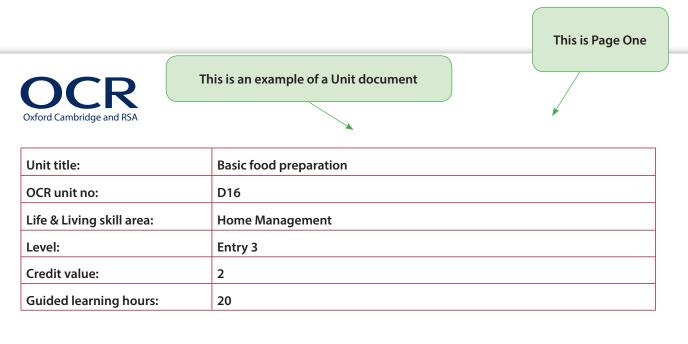
INTRODUCTION

This guide is aimed at supporting assessors to develop assignments that enable learners to produce evidence that shows that they have met the Assessment Criteria for the Life and Living Skills units. It explains the Unit Document, Learning Outcomes (LOs), Assessment Criteria (ACs) and The Third Column. Command Verbs and Methods of Assessment are also explained.

Good centre-set assignments are effective in motivating learners. They also provide the opportunities for learners to meet the required AC. They ensure that there is standardisation across teams, as assessors are using the same assignments. It is important to remember, that whilst learners may be using the same centreset assignment, the evidence generated by the learners must be individual and differentiated.

In this guide we have also provided two examples of how to write centre-set assignments, A Beginner's Guide (covering one Life and Livings Skills units) and A Holistic Approach (covering two Life and Living Skills units, five Cambridge Progression English unit and four Cambridge Progression Mathematics units).

1. UNDERSTANDING THE UNIT DOCUMENT



Unit purpose and aim

This unit introduces learners to preparing food for cold presentation or for cooking safely and hygienically.

Learning Outcomes	Assessment Criteria	Example of ways assessment criteria could be met
The Learner will:1. Be able to prepare food for cold presentation or cooking	The Learner can: 1.1 Select the correct ingredients for basic dishes	The learner will have the opportunity to select correct ingredients for basic dishes. Basic dishes may include salad, jacket potato with filling:, spaghetti Bolognese etc. Learners can select the ingredients from a food storage area such as fridge, freezer, larder etc. Learners can list the ingredients needed; learners can go to a supermarket to purchase the ingredients needed. Learners can select from an extended list which can be written or pictorial/Braille etc.
This is The T Column		Learners can list the equipment needed using speech, written or signed mediums etc according to learner need. Equipment may include serving dishes which are clean; knives to prepare vegetables and using them in a safe manner; cooking pans; using the correct coloured chopping boards to prepare the ingredients; use the cooker safely eg pan handles turned a certain way etc.

This is Page Two		
	1.3 Prepare food items for cold presentation or cooking safely and hygienically	The learner will prepare food items for cold presentation or cooking safely and hygienically eg wash hands, clean preparation area, use equipment safely etc. Food for cold presentation could include a salad (prepare and wash salad items, chop tomatoes and cucumber etc), a selection of sandwiches (butter bread, prepare fillings, make them look presentable); prepare ingredients needed for cooking eg peeling and cutting vegetables, cutting meat; using the correct chopping boards; washing hands after preparing meats etc.
	1.4 Set aside or store prepared food times ready for use according to instructions	The learner will follow guidelines for storage or setting aside prepared food items. This may include putting food in the fridge until required and stored in an appropriate way, wrapping food, separate food items in the fridge according to good food hygiene eg uncooked meat at the bottom of the fridge, salad in a salad drawer. Learners can discuss how different food is stored; physically carry out the activity of storing food.
	1.5 Clean work areas and equipment safely and hygienically during and after preparing food	Learners will ensure work areas and equipment are used safely and hygienically during and after food preparation. This could include wiping down surfaces including the chopping board; cleaning your knife carefully and returning it to its storage holder/block; mopping up any spillages; washing your equipment thoroughly after use, using equipment guards etc.

Assessment

This unit may be assessed using any method, or combination of methods, which clearly demonstrate that the learning outcomes and assessment criteria have been met.

This is Page Three

The basic dish to be prepared will depend on the environment and the equipment you have available to you. Learners should be given the opportunity to carry out basic food preparation.

Possible ways of demonstrating that the assessment criteria have been met are provided in the third column of the unit, these are examples only, learners may demonstrate their ability to meet the criteria in many other ways.

Evidence requirements

The Record of Assessment and Evidence for this unit must be completed in full and signed by the assessor to confirm the evidence is authentic and meets the requirements of the learning outcomes and assessment criteria. The completed Record of Assessment and Evidence, together with any other appropriate form of evidence that has been generated for the unit, must be submitted for moderation.

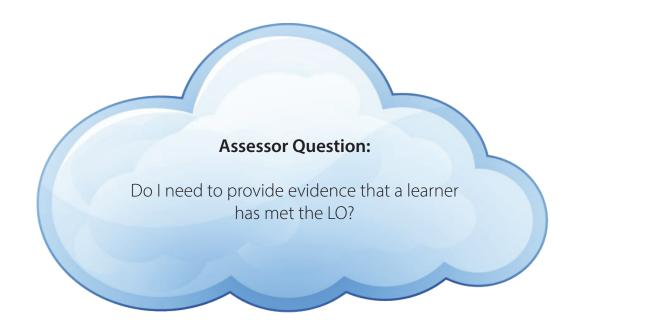
Additional information

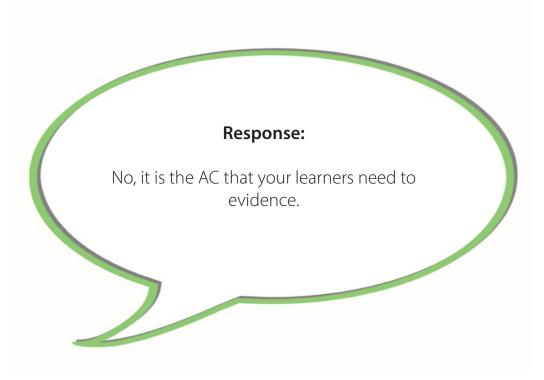
For further information regarding the structure and administration for this qualification please refer to the 'Life and Living Skills Centre Handbook' and the 'Administrative Guide for Vocational Qualifications' (A850).

LEARNING OUTCOMES

The Learning Outcomes are statements that describe what a learner will be able to do as a result of learning.

For example, in the Unit Document for Unit D16, LO1 states 'The learner will be able to prepare food for cold presentation or cooking'.

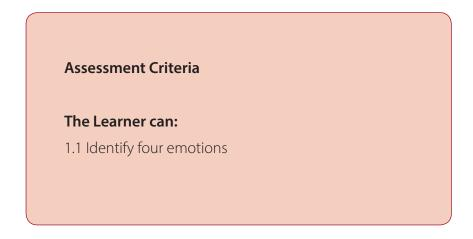




ASSESSMENT CRITERIA

The AC represents elements, which will evidence how a learner has achieved the LO and the overall aim of a unit.

For example, in the Unit Document for Unit M15, the AC 1.1 states 'The learner can identify four emotions'. This AC would need relevant evidence to show that a learner has met the AC.



Assessor witness statement (possible evidence):

I asked Ali to look at four photos of people displaying different emotions. He recognised the first photo was of someone who was happy. When I asked him about the second photo, he said, "This person is angry". He talked about the third photo and stated, "I think this person looks scared". We talked about the final photo and Ali said, "This man looks very sad!".

THE THIRD COLUMN

The third column gives examples of ways the AC could be met. Assessors have used this important information to develop some excellent centre-set assignments. Successful assessors have also found this information to be crucial in helping them to ensure that their learners' evidence has met the AC.

Assessment Criteria

1.1 Make an art or craft product using given resources

Examples of ways assessment criteria could be met

The learner will create an art or craft product. Examples could include: creating a montage such as using artefacts collected from a woodland walk – leaves, twigs, pebbles; creating an item using a simple craft kit; creating a 'sensory' touch picture using sand and pebbles of different grades and sizes.

Assessor Question:

Do I have to use all the examples you give me here?

Response:

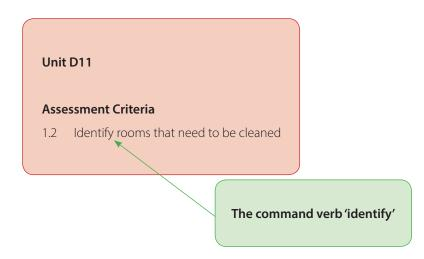
No, they are just ideas, but a great starting point if you are looking for inspiration.

COMMAND VERBS AND TERMS IN THE AC

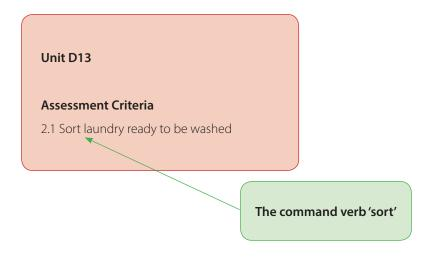
It is key that assessors understand the command verbs in the AC in order to develop effective assignments which, in turn, enable learners to provide good, specific evidence.

Examples of command verbs that are used in the AC:

• **Identify** – in simpler terms this requires a learner to 'name' or 'state'. For example, a learner might write down (identify) two rooms that need to be cleaned.



• **Sort** – in other terms this requires a learner to 'group' or 'organise'. For example, an assessor might record observing a learner taking part in separating dark and light items ready for the washing machine.

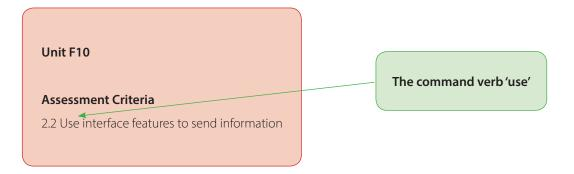


•

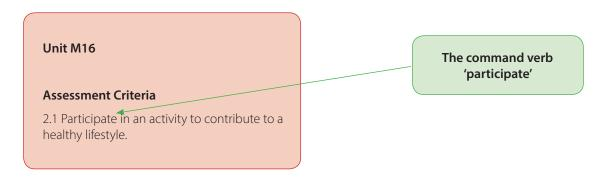
• **Select** – in simpler terms this requires a learner to 'choose' or 'pick'. For example, a learner may pick a mobile phone to receive an email out of a choice of a mobile phone and a laptop. An assessor could record this as evidence in the form of 'observation of learner' method of assessment. See Section 2.

Unit F10	The command verb 'select'
Assessment Criteria 1.1 Select appropriate ICT communication resource to receive information	

• **Use** – in other terms this requires a learner to 'operate'. For example, use mobile phone keys to send texts (see Unit F10, AC 2.2). An assessor could record this as evidence in the form of 'observation of learner' method of assessment. See Section 2.



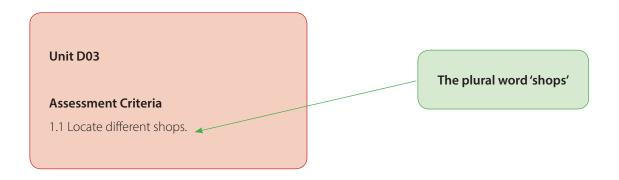
Participate – in simpler terms this requires a learner to 'take part in'. For example, a learner could be photographed taking part in a game of basketball.



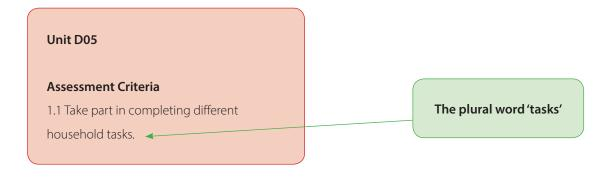
Plural words and phrases must be evidenced appropriately.

For example:

Unit D03, AC 1.1 states the learner can 'Locate different shops'. This means that evidence needs to demonstrate that a learner can locate more than one shop, ie, two or more shops.



Unit D05, AC 1.1 states the learner can 'Take part in completing different household tasks'. This means that evidence needs to demonstrate that a learner can take part in completing more than one household task, ie, two or more household tasks.



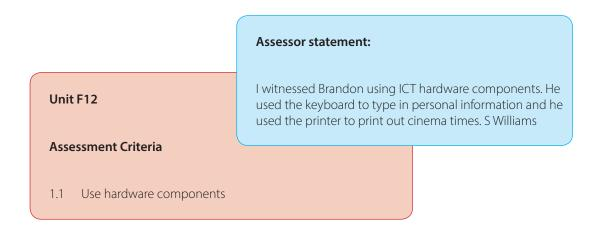
2. METHODS OF ASSESSMENT

For Life and Living Skills there are three main types of evidence.

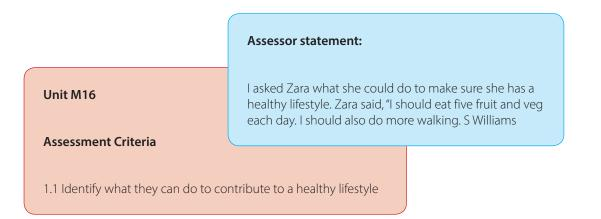
- Observation of learner.
- Questioning of learner/discussion.
- Evidence of product/learner's work.

Below are examples of how these may be recorded/included:

Observation of learner – the assessor writes statements about what they have witnessed and signs it. See the following example:



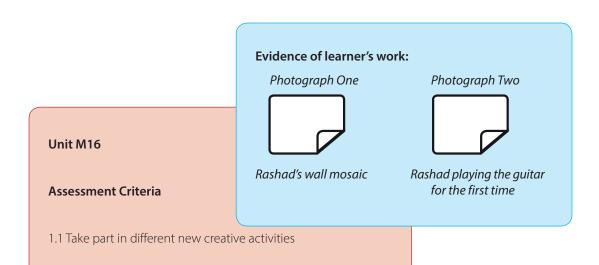
Questioning of learner/discussion – the assessor writes statements about the conversation that took place and signs it. See the following example:



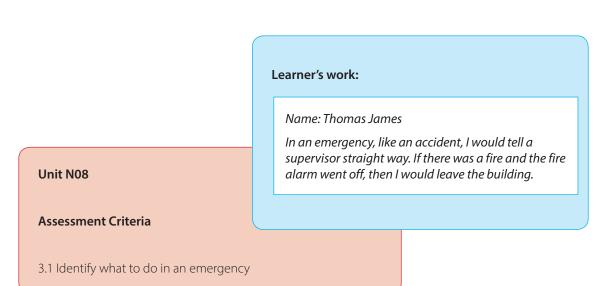
Evidence of product/learner's work - the assessor submits evidence or work completed by the learner.

See the following examples:

a)



b)



3. WRITING A SUCCESSFUL ASSIGNMENT

The best and most motivating assignments are those which:

- State the ACs so that learners and assessors understand what is being assessed at each stage of the assignment.
- Provide one example answer that will provide your learners with an idea (but be careful not to give the most obvious answer as the example).
- Are colourful.
- Include images.
- Are in Comic Sans font (this is a popular choice of fonts for assignment writing for Entry Level learners or those with particular difficulties, ie, dyslexia).

A Beginner's Guide

Choose a unit that suits your learners. In this instance, C07 has been chosen.

Start with a colourful front cover. Then develop subsequent pages that allow learners to meet the AC. Please note that plurals have been underlined and emboldened.

The assignment needs a front cover.



Individual Responsibilities in the Community – C07

Entry Level 2

Name: _____

Group:_____

	Date
1.1 Identify own responsibilitie s in the community.	
hat are you responsible for in your community?	
	Before a learner can answer this, they will have been involved in a learning activity. For example, listen to a presentation by a voluntary group leader.
to look after old people	
2.1 Identify way s of making a positive contribution to the	
2.1 Identify way s of making a positive contribution to the	
2.1 Identify ways of making a positive contribution to the nat can people do to help the community?	community. Before a learner can answer this, they will have been involved in a learning activity. For example, watching a video and
2.1 Identify ways of making a positive contribution to the nat can people do to help the community?	community. Before a learner can answer this, they will have been involved in a learning activity. For example, watching a video and taking part in a group discussion.
2.1 Identify ways of making a positive contribution to the hat can people do to help the community?	community. Before a learner can answer this, they will have been involved in a learning activity. For example, watching a video and taking part in a group discussion.

Name	Date
AC 3.1 State possible consequence s of not acting respon	sibly in the community.
If people do not act responsibly, what problems might in the community?	h t there be Before a learner can answer this, they will have been involved in a learning activity.
	For example, looking at simple case studies and discussing the different consequences of not acting responsibly.
eg, if people don't pick up litter then rats might come into 1	
2	
AC 3.2 State the benefit s of acting responsibly in the com	nmunity.
If people act responsibly what good things could hap	open in the community?
Discuss this with a partner and write down your answers next page.	on the
	Before a learner can answer this, they will have been involved in a learning activity. For example, looking at local newspapers that give details about people who have acted responsibly in the community and this has been of benefit to others.
eg, planting with nice flowers will make people happy.	

AC 3.2 State the benefit s of acting respo		
If people act responsibly what good t	things could happen in the comr	nunity?
<u> </u>		
<u> </u>	/	
	/	
		These good things can happen in the community
<u><u></u></u>		if people act responsibly.
/		
	/	

Assessor Comment:

This evidence does not seem that much. I thought that I would need to send the whole set of activities that we completed on this part of the curriculum.

Response:

Of course, your learners will be doing many underpinning activities throughout the curriculum, but OCR can only certificate evidence that meets the AC of each unit. We don't need to see your learners' other work. It is far better that this stays in your centre as something the learner can keep and share with others.

A Holistic Approach (embedding Cambridge Progression English and Mathematics)

Choose two units that:

- a. suit your learners;
- b. you think will link well.

In the following example, units M19 (Entry Level 2) and D12 (Entry Level 2) have been chosen.

The table below shows the Cambridge Progression Entry 2 Level units which have mapped to units M19 and D12 so you can see how English and maths can be embedded into your Life and Living Skills teaching.

Life and Living Skills Unit:	LO:	Assessment Criteria:	Covered	Cambridge Progression Unit:
M19 LO1 Managing own money	LO1	1.1 Identify their weekly income	4	English Entry code 5444 Speak to provide and request information Mathematics Entry code 5742 Add, subtract and multiply whole numbers Entry code 5746 Extract, sort and present data for interpretation
		1.2 Identify items they need to spend money on	~	English Entry code 5444 Speak to provide and request information Entry code 5431 Understand simple phrases and sentences Entry code 5436 Construct straightforward compound sentences Entry code 5722 Listen and respond to detail
		1.3 Prepare a simple personal weekly budget	~	English Entry code 5426 Read for purpose and meaning in straightforward texts
				Mathematics Entry code 5742 Add, subtract and multiply whole numbers Entry code 5746 Extract, sort and present data for interpretation
	LO2	2.1Demonstrate paying for an item2.2Make simple calculations when paying for an item	√	Mathematics Entry code 5742 Add, subtract and multiply whole numbers Entry code 5743 Time and date formats and simple money calculations

D12 Shopping for daily living	LO1	1.1 Identify items which need to be bought regularly for daily living requirements	*	English Entry code 5436 Construct straightforward compound sentences Entry code 5444 Speak to provide and request information Entry code 5722 Listen and respond to detail
		1.2 Identify shops to be visited to buy items for daily living requirements	~	English Entry code 5431 Understand simple phrases and sentences Entry code 5436 Construct straightforward compound sentences Entry code 5722 Listen and respond to detail
		1.3 Decide on the order in which to visit the shops	~	English Entry code 5431 Understand simple phrases and sentences Entry code 5444 Speak to provide and request information Entry code 5722 Listen and respond to detail
				Mathematics Entry code 5745 Simple fractions and common units of measurement
		1.4 Give reasons for choice of mode of travel to the shops	*	English Entry code 5431 Understand simple phrases and sentences Entry code 5444 Speak to provide and request information Entry code 5722 Listen and respond to detail
				Mathematics Entry code 5746 Extract, sort and present data for interpretation
		1.5 State how much money will be needed	~	English Entry code 5426 Read for purpose and meaning in straightforward texts Entry code 5431 Understand simple phrases and sentences
				Mathematics Entry code 5742 Add, subtract and multiply whole numbers

L	.02 2.1 Demonstrate appropriate behaviour while buying chosen items	✓	English Entry code 5444 Speak to provide and request information Entry code 5722 Listen and respond to detail
	2.2 Use appropriate communication skills when buying items	*	English Entry code 5444 Speak to provide and request information Entry code 5722 Listen and respond to detail
	2.3 Pay for items using cash up to £10	×	Mathematics Entry code 5742 Add, subtract and multiply whole numbers Entry code 5743 Time and date formats and simple money calculations
	2.4 Count change accurately following transactions	v	Mathematics Entry code 5742 Add, subtract and multiply whole numbers Entry code 5743 Time and date formats and simple money calculations

The assignment needs a front cover.



Managing my own money – M19 Shopping for daily living – D12

Entry Level 2

Name: _____

Group:_____

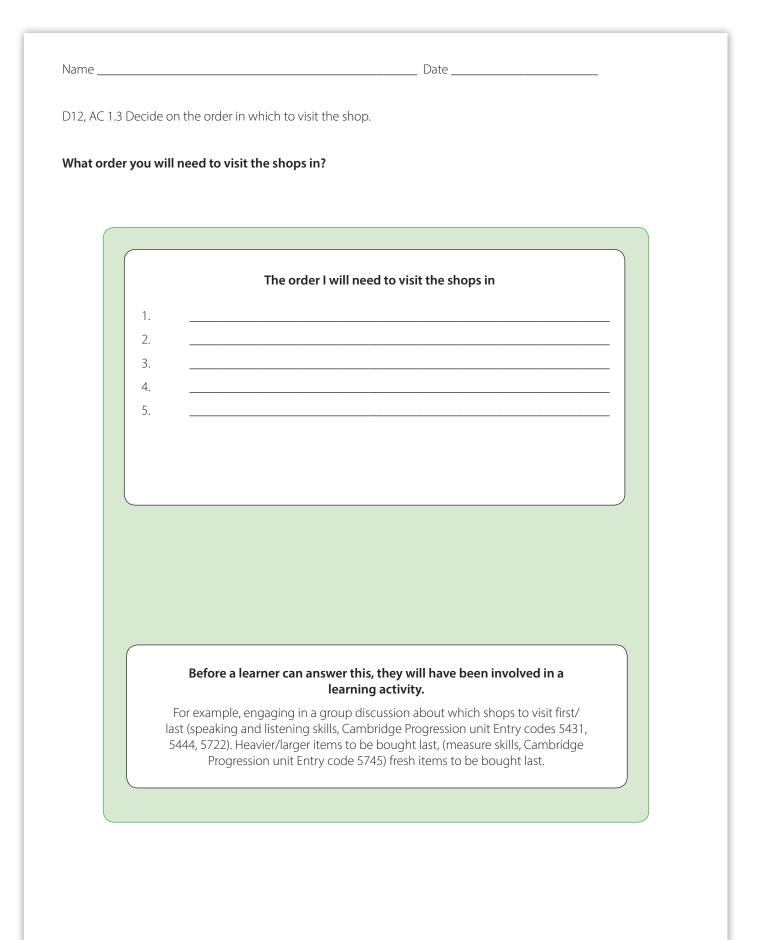
Money I get	t each week
What is it? eg Pocket Money	Amount eg £10
	£
	£
	£
TOTAL	£
Before a learner can complete thi learning	s, they will need to be involved in activities.
skills, Cambridge Progression Entry co tables (using lists and tables, Cambric	urces of income (speaking and listening ode 5444), learning how to use simple lge Progression Entry code 5746) and bridge Progression Entry code 5742).

Make a pos	ter showing two or more things you need to spend money on.
(Assessor to insert photograph of completed poster here.
	Before a learner can complete this, they will need to be involved in learning activities.
	For example, in small groups they can talk about what they NEED to buy each week (speaking and listening skills, Cambridge Progression Entry code 5722) and being shown examples of posters / being taught the format of posters
	(reading and writing skills, Cambridge Progression Entry codes 5431, 5436)

		Му м	veekly Budget	
	Money I ge	t each week	Things I need	to buy each week
W	/hat it is eg pocket	Amount	What it is eg food	Amount
	money	£		£
		£		£
		£		£
	TOTAL			
	IUIAL	£	TOTAL	£
		arner can comple	te this, they will need to ning activities.	

/hat items o	do you need to buy for daily living?
	Daily Living Shopping List
	. Shampoo
	•
	·
	·
	Before a learner can complete this, they will need to be involved in learning activities.
	For example, a small group discussion about items needed for everyday living (speaking and listening skills, Cambridge Progression Entry codes 5444, 5722) and spelling everyday shopping items (writing skills, Cambridge Progression Entry code 5436).

Which shops	will you need to visit to buy these items?	
men snops	will you need to visit to buy these items?	
	Shops that I need to go to	
	Shampoo - Chemist	
	·	
	·	
	·	
	·	
	Before a learner can complete this, they will need to be involved in learning activities.	
	For example, watching a short film about shopping (listening skills, Cambridge	
	Progression Entry unit code 5722) and spelling types of shops (writing skills, Cambridge Progression unit Entry code 5436)	
	Suggested clip: <u>http://learnenglish.britishcouncil.org/en/britain-great/</u>	
	shopping-great-part-1	



	ir tutor about how you will get to the shops and give two reasons why you have chosen that way of
etting the	ere.
	Option 1: Assessor to write statement stating what was said in the one-to-one discussion.
	Option 2: Assessor to include a digital recording of the one-to-one discussion.
	Before a learner can engage fully in this, they will need to be involved in learning activities.
	For example, watching a clip about how to have better communication skills (speaking, listening and discussion skills, Cambridge Progression unit Entry codes 5431, 5444, 5722), being involved in a role play activity (speaking,

Name _
Name

_____ Date _____

D12, AC 1.5 State how much money will be needed.

How much money do you think you will need to buy your daily living items?

You can use the internet to find prices.

How much money will I need?

Item	Amount
	£
	£
	£
	£
TOTAL	£

The learner is looking at work they have already completed (reading skills Cambridge Progression unit Entry codes 5426, 5431) and using simple tables (maths skills, Cambridge Progression unit Entry code 5742).

, eg finding the
, eg finding the
ls, eg using eye
nvolved in

2, AC 2.3 F	Pay for items using cash up to £10.
	Demonstrate paying for an item.
	Make simple calculations when paying for an item.
2, AC 2.4 (Count change accurately following transactions.
	Assessor to write a statement about:
	a. How they observed the learner paying for items using cash up to £10, eg count out the correct number of coins/notes.
	b. How they observed the learner making simple calculations when buying an item, eg adding the cost of two or more items.
	c. How they observed the learner counting change accurately after their purchase, eg calculating and checking change received.
	Before a learner can engage fully in this, they will need to be involved in learning activities.
	For example, counting money, adding amounts and checking calculations (maths skills, Cambridge Progression unit Entry codes 5742, 5743).

4. COMMON PITFALLS

It will not be possible for OCR to certificate leaners' work if:

- A method of copying and pasting evidence into the Record of Assessment and Evidence has been used. Individual learner evidence must be provided.
- Group work is not individually assessed. It is acceptable for learners to work together to complete tasks, but individual learner evidence must be provided.
- AC statements are simply re-written as evidence. Assessors must provide individual and detailed evidence for each learner to show exactly how the AC has been met.

5. CHECKLIST

Assessors should check the learner evidence before it is submitted for certification. They should ensure that:

All of the AC, in each unit, has been evidenced clearly and in a detailed and individualised way.	✓
Any plurals in the AC have been evidenced – remember, plural words mean at least two.	~
Any plurals in the AC have been evidenced – remember, plural words mean at least two.	~
Command verbs in the AC have been accurately assessed and evidenced.	~
'Extra' learner work has not been included. OCR only needs to see the unit specific evidence. There is no need to send additional teaching and learning materials or multiple examples to evidence that the learners have met the AC.	~
All witness statements and records are signed.	~
All learner work has a verification statement and assessor's signature.	~





Contact us

Staff at the OCR Customer Contact Centre are available to take your call between 8am and 5.30pm, Monday to Friday.

Telephone: 02476 851509 Email: vocational.qualifications@ocr.org.uk





For staff training purposes and as part of our quality assurance programme your call may be recorded or monitored. © OCR 2015 Oxford Cambridge and RSA Examinations is a Company Limited by Guarantee. Registered in England. Registered office 1 Hills Road, Cambridge CB1 2EU. Registered company number 3484466. OCR is an exempt charity.