

# The OCR Guide to **Employability**

Version 1



This guide on employability has been produced by OCR to help you understand the skills and techniques you will need to develop, practise and use in progressing your career. This guide has not been written to accompany a specific qualification but focuses on employability skills that relate to many areas of both education and work environments. Other skills guides are available at www.ocr.org.uk.

munication

tion understand

skills employment.

iesources comundent nesources cation employ ion dedge recourses nowidance recourses

9 guidance resources con 9 guidance qualification 9 guidance qualification 9 guidance qualification 9 guidance resources com 19 guidance com 19 guidance resources com 19 guid

ing guidanification indexta and guidanification

Jon Jon Jana skills anning suiter tan under ta

And a skills mining and skills

ance resources condination

alification ant training for the stand of th

incer and an interview of the training and the training a

in the second and the

fication unloy munication industriation independent attion independent attion industriation industri

esources underctanding esources under the sources of the sources o

Supervision universitanding oualification union oualification anniourment train oualification anniourment oualification an

Niedge racourrac communication

Gualification ckille and Gualification ckille and Gualification ckille

windlearning and learning and l

nding learning ing education inding learning ing education inding education indication i

in contraction in a line of the contraction in a line of the contract of the c

understant training industing industring ind

ige resources communication in the second communication in

#### Content

Page 5 What is 'employability'?

Page 6 What are employers looking for?

Page 10 Generic employability skills

Page 12 Problem solving

Page 13 Presenting yourself in a job application or CV

Page 17 Interviews

Page 20 Employment legislation

Page 22 Ongoing training and development

Page 23 Resources



This document is optimised to be printed with reduced colours.

#### Disclaime

Please note that whilst every effort has been made to ensure the accuracy of the content, OCR's resources are provided for general information purposes only to be used at the discretion of practitioners and centres. The resources are provided for guidance purposes only and do not constitute an endorsed teaching method that is required by the Board. OCR shall not have any liability whatsoever for any losses, including losses for any misinterpretation, or subsequent impact howsoever caused.

# What is 'employability'?

In the modern job market employers not only look for qualifications but also a range of skills and personal qualities often referred to as 'employability skills'.

Employability skills have been defined by the CBI (Confederation of British Industry) as "A set of attributes, skills and knowledge that all labour market participants should possess to ensure they have the capability of being effective in the workplace – to the benefit of themselves, their employer and the wider economy."

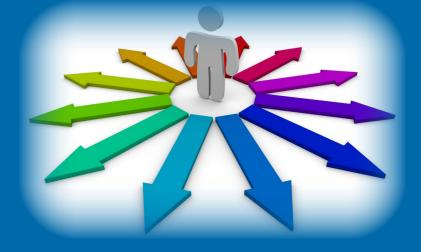
Source: http://www.cbi.org.uk/media/1121435/cbi\_uuk\_ future\_fit.pdf - Page 8 of CBI report entitled 'Future Fit'

More simply, employability skills are the knowledge, personal qualities, attitude and behaviour you need to:

- get work
- stay in work
- do your job well.

#### Why is employability important?

Employability is incredibly important because it affects your ability to realise your potential, both now and later, as you progress through education into your chosen career. It is an opportunity to apply your learning to real life contexts and to use your personal skills and qualities in the work place. Employability is also likely to give you the capacity to move between jobs – or career areas – in order to remain employable throughout your life.



www.ocr.ora.uk

## Employability 5.

#### **Employability and your career**

In practice, the combination of knowledge, skills and personal qualities required by employers will vary according to your chosen career. Certain employability skills will be needed as you search for a career, submit a CV and get an interview regardless of your target industry. These skills should be developed and improved as you start your career and on an ongoing basis to help you perform well in your role and progress to more responsible and challenging roles. It is unlikely that you will stay in the same job within the same organisation for your entire working life so employability skills are key in helping you to manage your career.

Further skills can be acquired throughout your career. Lifelong learning will help you towards a fulfilling career - and is thought highly of by employers too as it shows an ability to be motivated, acquire new information and adapt to change.

Employability skills can also be referred to as transferable skills because skills developed in one area of your life can be transferred to other areas. In the context of career planning and development, they may be called career management skills.

# What are employers looking for?

Based on a number of surveys undertaken by Microsoft, Target Jobs, the BBC, Prospects, and other organisations, this is a summary of the skills which were most often deemed important.

Source: www.kent.ac.uk

Spoken communication	Able to express your ideas clearly and confidently in speech
Teamwork	Work confidently within a group
Commercial awareness	Understand the commercial realities affecting the organisation
Analysing and investigating	Gather information systematically to establish facts and principles; problem solving
Initiative/self-motivation	Able to act on initiative, identify opportunities and be pro-active in putting forward ideas and solutions
Drive	Determination to get things done; make things happen and constantly looking for better ways of doing things
Written communications (Refer to study guide on docu-	Able to express yourself clearly in writing
Planning and organising	Able to plan activities and carry them through effectively
Flexibility	Adapt successfully to changing situations and environments
Time management	Manage time effectively, prioritising tasks and able to work to deadlines.

Links to interactive exercises to further your understanding of terms relating to employability skills and to audit your skills and possible career path are given at the end of this guide.



So an assistant in a pre-school nursery may need the following employability skills:

Spoken communication	<ul> <li>Explaining activities to au</li> <li>Giving encouragement</li> <li>Using body language – a</li> <li>Listening carefully – and</li> <li>Asking questions</li> <li>Persuading and negotiat are reluctant to participa</li> </ul>
Teamwork	<ul> <li>Working with other adult activities as planned to c different stages of develo</li> <li>Working with management</li> </ul>
Commercial awareness	<ul> <li>Knowing current trends i legislation relating to wo</li> <li>Being aware of the activi</li> </ul>
Analysing and investigating	<ul> <li>Observing and gathering nursery</li> </ul>
Initiative/self-motivation	Taking action to help a cl
Drive	<ul> <li>Complete activities even</li> <li>Consider more effective</li> </ul>
Written communications (Refer to study guide on Producing documents)	<ul> <li>Referring carefully to guide</li> <li>Recording accurately chitic writing to parents/carers</li> </ul>
Planning and organising	<ul> <li>Able to contribute ideas planning activities and ca</li> </ul>
Time management	<ul> <li>Punctual in arriving at wo</li> <li>Able to prioritise tasks</li> <li>Keep to a timetable</li> </ul>

#### Spoken and non-spoken communication:

- Body language using it yourself and being sensitive to its use by others; for example, use of eye contact, gestures, head nodding, smiling
- Listening accurately hearing what people are saying and showing interest
- Motivating and supporting giving encouragement; giving thanks for praise or help; working well in a team
- Telephone skills being brief and keeping to the point; think through in advance what you want to say
- summarise what others say.
- Giving and accepting criticism saying 'sorry' in a genuine way, when necessary; allow disagreements to be brought into the open; be constructive if criticising
- Persuading and negotiating back up your points with facts and logic; be tactful to those you disagree with
- Presenting use a logical structure, be clear and concise, encourage questions (see study guide presentation section of 'documents' for further information

## Employability 7.

diences with different levels of communication skills

taking an interest

ts (who may be of different ages, cultures etc) to deliver hildren who may be from different backgrounds and at

n pre-school education, government guidelines and

rking with young children

ties of other local pre-schools


g information about the development of children in the

if there are difficulties ways of doing tasks

Gathering information – ask open and probing questions to understand the views and feeling of others. Clarify and

Research a role that you are interested in and use the blank grid to identify aspects of that role that exemplify these employability skills.

Spoken communication	
Teamwork	
Commercial awareness	
Analysing and investigating	
Initiative/self-motivation	
Drive	
Written communications (Refer to study guide on Producing documents)	
Planning and organising	
Time management	



Other skills that were seen as important by employers include:

Global skills	Able to speak and understand
Leadership	Able to motivate and direct c
Numeracy	Multiply/divide accurately, ca interpret graphs and tables
Computing skills	Word-processing, using datal web pages etc.
Self-awareness	Awareness of achievements, of life
Personal impact/confidence	Presents a strong, professiona and commands respect
Lifelong learning	Continues to learn throughou and future roles
Stress tolerance	Maintains effective performa
Integrity	Adheres to standards and pro propriate behaviour
Independence	Accepts responsibility for view tion and initiative
Developing professionalism	Pays care and attention to qu
Action planning	Able to decide what steps are ment them
Decision making	Determine the best course of present solutions
Interpersonal sensitivity	Recognise and respect differe
Creativity	Generate and applying new i



## Employability 🥑.

# **Generic employability skills**

Some skills sought by employers may seem rather daunting, at this point in your education, but below are some of the qualities you may have now which will be helpful in any job. Refer to the interactive exercises at the end of this guide to audit your skills and gualities.

A combination of the following qualities is likely to contribute to being professional in whichever career path you choose.

Displaying professionalism in any job is striving for excellence. Trying to put quality into everything you do is likely to separate the achievers, who make good progress in their career, from others.

## Dependable

People know you will do the job and do it well.

### Reliable

in your work.

## Hardworking

Taking care with your work and persevere to complete tasks

### Enthusiastic

Showing real and genuine interest in a job.

## Co-operative

## Responsibility

Being able to say what you have done, how and why you have worked in a certain way.

Owning your actions.

## Integrity

and honest; not being

## Punctual

Always being on time or having things ready on

## Honesty

Acting truthfully at all

People can trust in you and

#### **Pro-active**

Making things happen instead of waiting to be told what to do (sometimes referred to as showing

## Independent

Not needing to rely on other people to get a job done.

### Fairness

Sticking to the rules without having a negative effect on others.

# **Problem solving**

Problems can be opportunities as they allow you to see things differently and do things in an alternative way.

Source www.kent.ac.uk/careers

You solve problems on a daily basis, at school/college and in your day-to-day life, for example

- Finding time to revise for module tests and exams and hand in coursework on time
- Dealing with an awkward customer when working part-time in a shop or restaurant
- Working out why your printer won't respond
- Developing a strategy to reach the next level of a computer game.

Any job will also bring problems to be faced and the ability to solve problems is valued by employers. You need to be able to:

- Evaluate information or situations
- Break them down into their key components
- Consider various ways of approaching and resolving them and decide on the most appropriate of these ways.

Analytical and critical thinking skills help you to evaluate the problem and to make decisions. A logical and methodical approach is best in some circumstances; in other situations, using creativity or lateral thinking will be necessary to come up with ideas for resolving the problem and find fresh approaches. Sometimes you will need to be able to draw on your academic or subject knowledge to identify solutions of a practical or technical nature.

As not everyone has these skills in equal measure, team working is often a key part towards problem-solving. The most important thing is to get the job done properly, not to solve it all by yourself so ask for advice or help if you need it! Further skills, such as communication, persuasion and negotiation, are important in finding solutions to problems involving people. The IDEAL model of problem-solving involves these steps:

- Identify the problem
- Define the problem
- Examine the options
- Act on a plan
- Look at the consequences.

The final stage is to put the solution you have decided on into practice and check the results.



# Presenting yourself in a job application or CV

A CV is a marketing document in which you are marketing: you! You need to 'sell' your skills, abilities, qualifications and experience to employers. It is the most flexible and convenient way to make applications and you can put your personal details in a way that presents you in the best possible light.

Preparing your CV is an opportunity for you to audit your employability skills, include relevant ones in your CV and demonstrate others – especially in the way in which you communicate. Good business communication is concise and focuses on key facts and therefore your CV should try to reflect that. By selecting key points and making your CV fairly economical with words, it leaves scope to add further details during the interview.

You can also demonstrate attention to detail by choosing a font size and style that is easy to read, uses white space well and displaying the contents of your CV clearly, logically and accurately – with no spelling or grammatical mistakes.

#### When should a CV be used?

- When an employer asks for applications to be received in this format
- When an employer simply states 'apply to' without specifying the format
- When writing to an employer who has not advertised a vacancy but who you hope may have one. (This is a speculative application and an example of being pro-active.)

A CV can be used to make multiple applications to employers in a general career area but can also be adapted easily for more specific roles.



# Employability **13.** a job application

#### What should go in your CV?

There is no one 'best way' to construct a CV; it is yours to structure in the way you think best. A 'quirky' style may be appropriate for a job that involves creativity; a more traditional approach may be best for some roles. However it should include the following points:

- Your personal details, including contact information
- Education and qualifications
- Work experience
- Interests and achievements
- Skills
- References.

A personal profile is often provided at the start of a CV but, if used, it needs to be original and well written, focussing on the value you can bring to the organisation. Don't just use a phrase such as "I'm a good communicator who works well in a team ..."

#### What makes a good CV?

The best CVs tend to have a lean, mean and clean look with the use of every inch of space carefully considered, so don't make your CV too busy: if in doubt, leave it out!

An employer may have hundreds of CVs to read in a short period of time – and only going to select, for example, five interviewees. If your CV is hard work to read, unclear, badly laid out, contains irrelevant information and contains spelling or grammatical mistakes, they will just move on to the next CV.

#### Therefore:

- structure your CV into bullet points or short paragraphs
- bring out your relevant skills
- be concise don't list every exam you have ever taken and every activity you have been involved in; decide which are most relevant and/or impressive
- be positive highlight your strong points e.g. put your highest exam grades first
- be honest although a CV does allow you to omit certain detail (such as exam resits) which you might prefer the employer not to know about. CVs are not legal documents and you can't be liable for anything within it, but if a recruiter thinks you are not being honest you are likely to be rejected. If you get the job and are subsequently found to have lied, either deliberately or by omission, then you may be subject to disciplinary action or dismissal.

Some employers may spend as little as 45 seconds skimming a CV before branding it "not of interest", "maybe" or "of interest".

#### How long should a CV be?

There are no absolute rules but, generally, have no more than two sides of A4 paper. Never back a CV; use a separate sheet of paper for each page. Put your name in the footer area so that it appears on each sheet.

If you can fit all relevant details on to a single sheet, that is fine but take care not to leave out important items, to crowd the page or use a font that is too small to read comfortably.

If you are posting your CV, don't fold it – put it in a fullsized A4 envelope so that it doesn't arrive creased.

It is important to attach a brief covering letter to your CV, giving information about your suitability for the job and your availability. Find the name of the most relevant person in the company to write to. Don't just write to the Managing Director or 'to whom it may concern'!

Links to interactive exercises to further your understanding of CVs as well as examples of good and bad covering letters are given at the end of this guide.

#### **Application forms**

An application form is designed to bring out the essential information and personal qualities that the employer requires. Some application forms are quite lengthy and the time needed to fill out these forms is seen as a reflection of your commitment to the career. This is the reason that some large companies will not accept CVs and use their own application forms.

A CV must be truthful but does allow you to gloss over your weaker points. An application form which you have signed to confirm that the contents are true is a legal document and forms part of your contract of employment if you are recruited.

## Some do's and don'ts – before your complete a paper based application form.

DO

- Do read the form carefully and follow all instructions
- Photocopy the application form and do your first draft on that to make sure that you can fit everything you want to include in the space available
- Use black ink your form will probably be photocopied (so that several people within the company can have a copy) and this makes it easier to read.
- Proof read your draft or get someone else to do so
   to check for mistakes in spelling or grammar
- Do make sure you are using the right form some employers have different forms for different job functions.
- Find a quiet place to fill out the actual form. Keep coffee cups, bars of chocolate and small children well out of the way!
- Research the company, the career area and the actual job for which you are applying. Make sure you can offer the qualifications, experience and personal skills required.



DON'T

- Use a standard application form or CV where the employer specifies that you should use their own application form.
- Write on the actual application form until you've written and checked a draft version.

Keep a copy of each completed application form. If you are invited to an interview it is incredibly helpful to remember what you have told the employer!

#### Presentation

The form should be neat and tidy with no crossings out or correcting fluid. (Doing a draft first should help to avoid this.)

Try to fill all the space provided. Leaving too much blank space may make your application look as if you don't have the required skills or can't be bothered to include enough detail.

Include a covering letter with your form to highlight your main skills and selling points. If, in the form, you feel there is not enough space to say all that you need, put these points in the covering letter too.

#### **General points**

Be informative and detailed but concise. (This is another example of written communication being one of the key employability skills.) Give the employer the essential detail but leave them wanting to invite you to an interview to find out more!

Keep in mind the skills and qualities that the employer is looking for and answer questions in ways that demonstrate you have these qualities.

Don't miss out any questions or dismiss anything as irrelevant. For example, holiday jobs, work experience and/or voluntary work questions can be used to demonstrate your motivation and a range of skills.

Don't make lists. 'Reading', 'films', 'sport' under 'Interests' will not tell the employer anything useful about you. So give details of the extent of your interests and your involvement in clubs, societies and achievements related to them.

Links to interactive exercises to further your understanding of completing applications foms are given at the end of this guide.

## Employability 15.

#### Online application forms

Increasingly companies are using online application forms rather than paper-based ones. They make the job application more efficient and practical for you and the recruiter. However most of the same rules apply as for paper applications – it's only the medium which is different – so learn good paper-based application skills first.

Applications are usually sent and handled securely so that only you and the employer have access to your details so normally you will have to register and make up a password.

Some applications allow you to view the whole form without filling it in. In which case, download it or print it so that you can make a rough draft first. Some questions may be compulsory and you may not be able to access the next page until you have filled them in. In either case, make sure you read the instructions carefully first so you know what you have to do.

Some forms expect you to complete it one session and may 'crash' when you submit it, or before, so make sure you save your answers frequently. Others will be saving your answers as you go along, so you don't have to start again if the system crashes. You may be able to save what you have done and can return to the form to complete at a later point.

You can cut and paste points from your CV or other applications. It's a good idea to do this for longer questions – and you can re-use some points for use in further applications. Online forms may not have a spelling or grammar checker so use your word processor to allow you to do this. However, remember that spell checkers can't find all mistakes so try to get someone else, with a high level of literacy, to check what you have keyed in.

Never use informal English, as if you were communicating electronically with friends! As with a paper application form use good quality English and give evidence to show relevant skills.

If a question specifies a maximum number of words for your answer, use the word count function of your word processor. Going over the word count suggests you can't follow instructions – or are not able to make your answers concise.

Check the form carefully before you click 'submit'. If you do accidentally submit an incomplete form, ring or email the company straight away and ask them to delete your application, so you can start again.

Targetjobs.co.uk has a great on line simulator for trying out electronic application forms

www.selectsimulator.com

#### **Selection tests**

Some online applications also incorporate selection tests. These may be:

- aptitude tests for example, multiple choice verbal and numerical reasoning tests
- personality tests matching your responses with • profiles of successful employees
- cultural fit tests to see if your values match the • organisation's culture.

There are links to some example aptitude tests at the end of this guide.



## **Interviews**

Getting an interview is an achievement in itself. Only a small proportion of applicants are selected for interview so you've already made a positive impression to have been invited to an interview!

CAREFULLY RESEARCH THE JOB, INDUSTRY AND EMPLOYER. PREPARE ANSWERS TO POSSIBLE QUESTIONS.

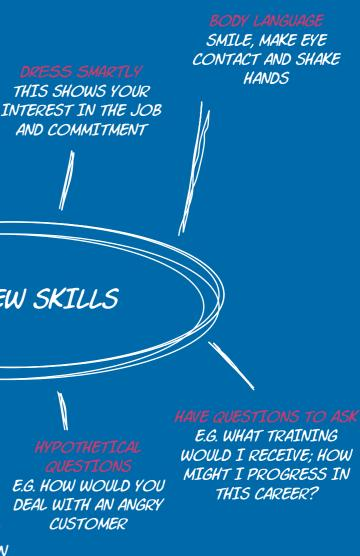
MAKE SURE YOU READ THESE AGAIN CAREFULLY BEFORE THE INTERVIEW

## INTERVIEW SKILLS

THE SKILLS AND QUALITIES THAT MAKE YOU STAND OUT FROM OTHER CANDIDATES

E.G. DESCRIBE A SITUATION WHERE YOU WORKED IN A TEAM





#### The purpose of the interview

The interviewer has an indication of your suitability from your CV or application form but now wants to assess you in person to see if you match the requirements of the job, how well you express yourself and your motivation and enthusiasm.

Use the advice below to make the most of the interview opportunity – rather than be fearful of it.

#### Preparing for an interview

Research the career area for which you are applying and remind yourself why you are interested in this career. Enthusiasm is important.

Research the employer too. From the company website, or using a search engine, find out things like:

- Size of the organisation
- How long has it been in business
- What are its future plans
- Who are its main competitors
- What sort of reputation or public image does it have
- What types of training and development does it have.

Re-read your application form as if you were the interviewer and try to anticipate questions that might be asked. Also think about any awkward points that might be picked on and how you'd handle them.

Take a small notepad and pen with you to jot down any points you are told during or at the end of the interview. After the interview, write down any difficult questions you were asked so you can think of better answers should you need to in the future.

Prepare some questions to ask the employer.



#### What to wear

Whatever the job, you want the interviewer to remember you for your personality and performance not 'the one with the weird tie/the short skirt/the nose stud etc.' If you look smart you will feel confident and make a good first impression. Once you have the job, you can wear whatever the employer approves of (many organisations have a dress code).

So the first rule of dressing for interviews is – you can't go wrong by being boring and conventional!

You may well be interviewed by someone as old as your grandparents so ask them what they think of your choice of clothes for the interview rather than a friend of your own age.

#### Arriving for the interview

Plan how you will get to the venue – allow time for traffic jams or the bus/train being late. You could even try out the journey in advance? Aim to arrive about 10 minutes early. (Certainly arriving late will not display your employability to best effect!) Time waiting in reception can help you to prepare yourself. There may be publications about the employer or their industry to read and you'll have chance to relax and focus before you go in. Be polite and friendly to everyone you meet, including receptionists and security staff.

#### **First impressions**

These are very important as they set the tone for the rest of the interview. Many interviewers will make a decision about the candidate within the first two or three minutes. Snap judgements may be made about your trustworthiness, attractiveness, likeability, competitiveness and aggressiveness and the rest of the interview will confirm or deny these opinions.

Interviewers may be put off by a weak handshake or lack of eye contact, by poor body language or by poor posture. For example, slumped shoulders suggest lack of confidence.

Smiling appears to be a central ingredient for successfully interviewing for a job.

#### During the interview

Shake hands firmly and warmly but wait to be invited to sit down. A firm handshake may communicate sociability and friendliness which are usually desirable qualities whilst weak handshakes may indicate being introverted or shy. As a handshake is at the start of the interview it sets a positive tone.

Smile and keep up good eye contact with the interviewer.

You may be offered tea or coffee. Accept this if you feel it will help you relax but it's fine to refuse, politely.

Try to relax. Don't perch on the edge of your chair but don't slouch either. Try not to fidget.

Speak clearly and not too fast. Give yourself a moment to think before replying. Try to avoid phrases like 'you know'.

There are no right or wrong answers to interview questions. The impression you give, is as important as what you say. Try to be yourself; if you have to put on a completely false act to get through the interview, will it really be the right job for you?



## Employability 19.

Drive was listed as one of the top ten skills that employers want. Drive is the determination to get things done, to make things happen and to look for better ways of doing things. This may be regarded by some employers as more important than sheer intelligence. Drive or determination may be assessed on application forms and at interviews by asking you questions about when you faced a challenge or made a significant achievement in your life. You may be able to evidence this through your interests, for example, training for a sporting event or learning to play a musical instrument to a high grade.

Links to interactive exercises to further your understanding of interviews are given at the end of this guide.



# **Employment legislation**

There is a wide variety of employment legislation to protect your rights and safety at work, to ensure that you are treated fairly, receive a minimum wage and paid leave.

An employer must have policies and procedures to make sure that all employees are aware of their rights and responsibilities under these laws. This will normally be done through induction when you start work, your contract of employment and, depending on the employer, you will have a staff handbook so that important information is easily accessible to you.

It is also important to know what your employer expects of you, what you are entitled to in return for wages and the procedures you must follow to be safe at work and keep within the law. You should refer carefully to the documentation provided by the employer. If you'd like to find out more about employment legislation, see OCR's skills guide on legislation, available from www.ocr.org.uk.

#### The Employment Rights Act 1996

This Act requires certain terms and conditions to be set out in a single written document which must be provided to employees within two months of starting work. The terms and conditions will include statutory rights – those protected by law – and contractual rights – those negotiated between the employer and the employee.

The written statement must include:

- the names of the employer and the employee
- the date on which employment began and when continuous employment began
- rate of pay, intervals of payment and any other benefits
- hours of work
- holiday entitlement
- place of work and the address of the employer
- the job title and a brief description of the role
- the period for which employment (if temporary) is expected to continue

- any collective agreements affecting terms and conditions, for example, employment issues preagreed between the employer and trade unions affecting all workers
- terms relating to sickness, notification of sickness, pay relating to this period and rules relating to statutory sick pay \*
- pension arrangements
- length of notice that the employee is entitled to receive or required to give to terminate employment
- disciplinary rules and procedure as well as the appeals and grievance procedure. \*
- additional details in working outside of the UK for more than one month.

\* This information may be in a separate document so that it's easy to access.

The above are the legal minimum terms and conditions but most contracts contain other items too such as method of payment, maternity entitlements and terms for altering or varying the contract.

Self-employed workers, some trainees and those working for less than a month are not covered by these provisions.

#### **Employment Act (2008)**

This Act strengthens, simplifies and clarifies key aspects of UK employment law and brings together parts of previous employment legislation.

It sets out details for resolving disputes between the employer and employee, makes changes to the enforcement of the national minimum wage and strengthens the powers of Employment Agency Standards inspectors.

Source: Department for Business, Innovation and Skills

www.bis.gov.uk

The Citizens Advice Bureau website gives information about 'your rights at work'

www.adviceguide.org.uk/index/life/employment/basic\_ rights\_at\_work.htm







# **Ongoing training and development**

Lifelong learning is one of the skills that employers have identified as being of importance to employability – for current and future roles. Enthusiasm and motivation to continue training, and learning, throughout your life using both formal and informal learning is likely to increase your employability and lead to a fulfilling career. Existing skills can be developed and improved and new skills can be acquired.

It is not sufficient to think that you have the skills you have to be able to provide convincing evidence too. Deconstruct your social, study and employment activities to reveal and evaluate the skills that you regularly use. Make use of your existing involvement in extra-curricular activities, undertaking work experience, part-time work, volunteering and involvement in clubs or societies – or consider becoming involved in such activities. The knowledge and experience acquired will add to the skills acquired through academic study.

Employability skills mean that an employee adds value to the organisation and has the skills and gualities to help organisations move on in the face of continuous and rapid economic and technological change.

"Underpinning all these attributes, the key foundation must be a positive attitude: a 'can-do' approach, a readiness to take part and contribute, openness to new ideas and a drive to make these happen."

Source: http://www.cbi.org.uk/media/1121435/cbi\_uuk future\_fit.pdf - CBI report entitled 'Future Fit'



## **Resources**

Some of the following resources could be helpful to audit your employability skills and improve your CV, completing application forms and coping with interviews:

Moving On is a free resource from the BT Learning and Skills programme which offers easy-to-follow online modules to help young adults aged 14-19 to learn more about themselves, the skills they need in life and work and how best to develop and demonstrate these as they identify and apply for jobs that are a good fit for their personality, interests and skills. Available as an iPhone app too:

www.btplc.com/Responsiblebusiness/ Supportingourcommunities/Learningandskills/ Freeresources/ResourceView.aspx?id=58

Personal Skills Journey consists of a series of twelve PDF downloads designed to provide young people with knowledge and skills to help in the transition from learning to the wider world:

www.btplc.com/Responsiblebusiness/ Supportingourcommunities/Learningandskills/ Freeresources/Personalskillsjourney/index.htm

Careersbox have worked together to identify seven fundamental stages of the interview process and presented them in fun and educational bite size levels:

www.careersbox.co.uk/films/level7/

Explore your skills and match them to world of work and training opportunities:

www.careersbox.co.uk/skillsexplorer/

## Employability 23.

The following resources are reproduced with permission of the University of Kent Careers Advisory Service www. kent.ac.uk/careers who own copyright.

Contact Bruce Woodcock (bw@kent.ac.uk) for details.

What are your strengths?: www.kent.ac.uk/careers/Choosing/strengths.htm Identify your work related interests: www.kent.ac.uk/careers/Choosing/InterestsProfile.htm

Analyse your employability skills: www.kent.ac.uk/careers/sk/skillsinventory.html

Which jobs will suit my skills?: www.kent.ac.uk/careers/sk/skillsjobs.htm

I want to work in ...: www.kent.ac.uk/careers/workin.htm

Skills game - Match the employability skills with their descriptions: www.kent.ac.uk/careers/sk/cards5.html

CV quiz: www.kent.ac.uk/careers/cvquiz.htm

Good and bad covering letters: www.kent.ac.uk/careers/cv/goodbadcovlet.htm

General application form: www.kent.ac.uk/careers/cv/exampleaf1.htm



Bad application form: www.kent.ac.uk/careers/cv/badaf.htm

Difficult application form: www.kent.ac.uk/careers/cv/difficultapplications.htm

Psychometric tests: www.kent.ac.uk/careers/psychotests.htm

Interviews - Common questions and how to answer them:

www.kent.ac.uk/careers/interviews/ivquest.htm

Interview skills quiz:

www.kent.ac.uk/careers/ivquiz.htm

Body language quiz:

www.kent.ac.uk/careers/interviews/nvc.htm

Time management quiz: www.kent.ac.uk/careers/sk/time.htm





#### **CONTACT US**

Staff at the OCR Customer Contact Centre are available to take your call between 8am and 5.30pm, Monday to Friday. We're always delighted to answer questions and give advice.

Telephone 01223 553998

www.ocr.org.uk