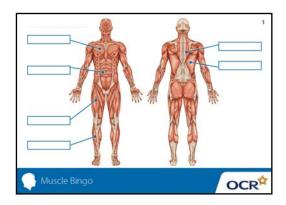




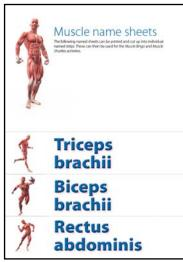
# Unit 1 – Principles of anatomy and physiology in sport

# **Muscle Games**

## Instructions and answers for Teachers



Resource 1

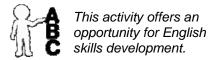


Resource 2

Associated files:
Muscle bingo
Muscle name sheets

Muscle bingo – approx. 15 minutes

Muscle shuttles – approx. 20 minutes



## Muscle bingo

Split the class into groups of seven. Give six of the learners a different body sheet (Resource 1). The seventh player should have the muscle cards (Resource 2) in a bag/box. One at a time player 7 should pull a card out and shout out the name of the muscle. For additional games the players should take turns at being player 7.

The six other players should write the name of the muscle <u>if</u> they have a relevant box identifying it on their sheet. The winner is the first player who completes all their muscles correctly.





# **Sport** Level 3



## **Muscle shuttles**

Split the class into groups of five. At one end of the sports hall place a set of muscle cards for each team, the team should be at the other end of the sports hall.

### **Head to Toe**

One at a time a player runs and collects one card. The process is repeated until all the muscle cards have been collected. The winning team is the first to have collected all their cards and place them in the correct order they appear in the body – from head to toe.

To give us feedback on, or ideas about the OCR resources you have used, email resourcesfeedback@ocr.org.uk

#### OCR Resources: the small print

OCR's resources are provided to support the teaching of OCR specifications, but in no way constitute an endorsed teaching method that is required by the Board, and the decision to use them lies with the individual teacher. Whilst every effort is made to ensure the accuracy of the content, OCR cannot be held responsible for any errors or omissions within these resources.

© OCR 2013 - This resource may be freely copied and distributed, as long as the OCR logo and this message remain intact and OCR is acknowledged as the originator of this work

OCR acknowledges the use of the following content:

Named sheets images: Ramona Kaulitzki //Shutterstock.com

• Main diagram image: stihii/Shutterstock.com

