

GCSE (9–1) Combined Science (Biology) A (Gateway Science) J250/02 Paper 2 (Foundation Tier)

F

Sample Question Paper

Date – Morning/Afternoon

Version 2.1

Time allowed: 1 hour 10 minutes

You may use:

- · a scientific or graphical calculator
- a ruler



First name	
Last name	
Centre number	Candidate number

INSTRUCTIONS

- Use black ink. You may use an HB pencil for graphs and diagrams.
- Complete the boxes above with your name, centre number and candidate number.
- Answer all the questions.
- Write your answer to each question in the space provided.
- Additional paper may be used if required but you must clearly show your candidate number, centre number and question number(s).
- Do not write in the bar codes.

INFORMATION

- The total mark for this paper is 60.
- The marks for each question are shown in brackets []
- Quality of extended responses will be assessed in questions marked with an asterisk (*).
- This document consists of 24 pages.



SECTION A

Answer **all** the questions.

You should spend a maximum of 20 minutes on this section.

1	Co	mmunities within an ecosystem are affected by biotic factors.	
	Wh	ich of the following is a biotic factor?	
	Α	Disease	
	В	Light intensity	
	С	Rainfall	
	D	Wind speed	
	You	ur answer	[1]
2	The	e picture shows an animal which lives in soil.	
	Wh	ich apparatus could not be used to collect this animal?	
	Α	Net	
	В	Pitfall trap	
	С	Pooter	
	D	Quadrat	
	You	ur answer	[1]

^	Λ		1		can run fast.
-2	/\ raconore	α α	vante a r	anren that	Can run tact
.)	A lacends	- UVVII-I V	vai iis a i	IUISE IIIAI	Call Iuli Iasi

He mates his fastest male horse with his fastest female horse.

He hopes that the offspring will be as fast as their parents.

What process is this an example of?

- A Genetic engineering
- **B** Mitosis
- C Natural selection
- **D** Selective breeding

4 The picture shows the leaf of a potato plant.

The leaf is infected with a fungus.



The fungus reproduces by releasing spores into the air.

Suggest which method best describes how the fungus spreads.

- A Blown by the wind
- **B** Direct contact
- **C** Spraying the potatoes with fungicide
- **D** Tissue fluids from the plant

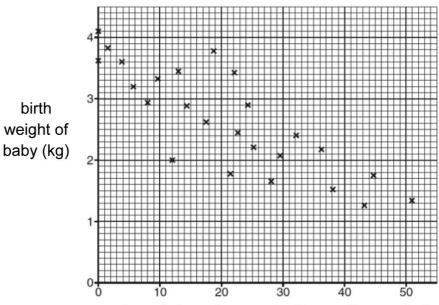


5	Th	e moisture content of four different soils is investigated.	
	Th	e same amount of all four soil samples is needed.	
	WI	nich apparatus should be used?	
	Α	Balance	
	В	Beaker	
	С	Measuring cylinder	
	D	Syringe	
	Yo	ur answer	[1]

6 Scientists recorded the birth weights of some babies.

They also recorded how many cigarettes each baby's mother smoked each day.

The results are shown on the graph.



number of cigarettes smoked by mother each day

Which statement is true?

- A All mothers who smoke 12 cigarettes a day will have babies that weigh 2 kg.
- **B** Birth weight increases as the number of cigarettes smoked increases.
- **C** The data only represents a small percentage of births per year.
- **D** The trend in the data shows a positive correlation.

Your answer	[1]

7 A student investigates the number of daisy plants growing on the school playing field.

She uses a quadrat to count the number of daisy plants growing in different areas of the field.

The table shows her results.

Quadrat	Number of daisy plants
1	8
2	2
3	7
4	5

Each quadrat has an area of 0.25 m².

	•	The school playing field has an area of 15 000 m ² .
	Est	imate the population of daisy plants growing on the school field.
	Α	682
	В	82500
	С	330 000
	D	1320000
	You	ur answer
В	Cys	stic fibrosis is an inherited disorder caused by a recessive allele.
	Sur	ndip and Ben are both heterozygous for cystic fibrosis.
	Wh	at is the percentage chance that they will have a baby with cystic fibrosis?
	Α	25%
	В	50%
	С	75%
	D	100%
	Υοι	ur answer

[1]

[1]

9	The	ere are different levels of organisation within an ecosystem.	
	Wh	at is the correct order of these levels?	
	A (Community, individual, ecosystem, population	
	В	Individual, community, population, ecosystem	
	С	Individual, population, community, ecosystem	
	D F	Population, community, ecosystem, individual	
	Υοι	ur answer	[1]
10	Do	ctors often talk about communicable disease .	
	Wh	ich statement describes a communicable disease?	
	Α	A disease that can be treated using only antibiotics.	
	В	A disease that damages the immune system.	
	С	A disease that is a direct result of lifestyle choices.	
	D	A disease that is transmitted from one individual to another.	
	Υοι	ur answer	[1]

Answer **all** the questions.

11 Scientists have mapped the human genome.

		D	1				
(8	a)	Describe	wnat i	s meant	by the	term	genome

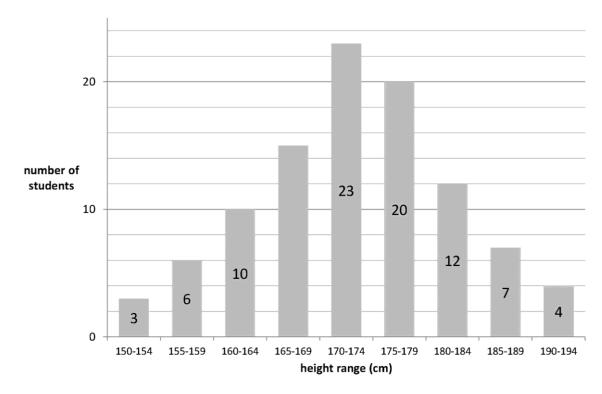
		[11

(b) The human genome could be used to predict if someone is likely to get heart disease.

Suggest **one** reason why some people may object to this use of the human genome.

______[1]

(c) Variation within organisms is linked to their genome and the environment. The graph shows the variation in height of a group of students.



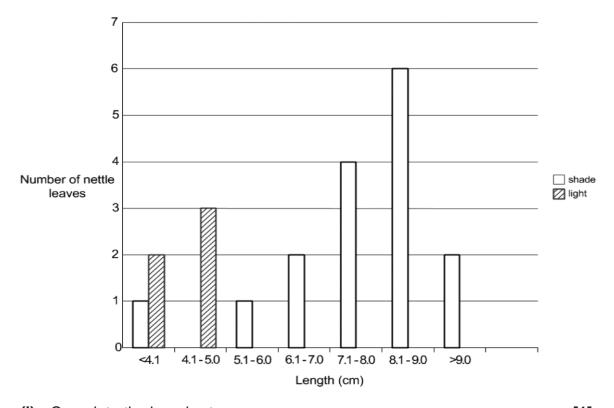
	(i)	How many students were in the height range of 165–169 cm?
	(ii)	Show that the median is in the height range 170–174.
		[2]
(d)		scribe how the genome and the environment could affect the height of an vidual.
(e)		e flow chart shows some of the stages in the theory of evolution by ural selection.
	Cor	mplete the missing step in the flow chart.
		There is variation within the species.
		<u> </u>
		Organisms compete for limited resources.
		The successful adaptations are passed onto the next generation. [1]

- 12 Two students investigate the effect of light on plant growth.
 - They collect leaves from nettle plants growing in an area of shade and in an area of light.
 - They then measure the length of each leaf.

The tally chart shows their results.

	Nettle	leaves
Length (cm)	Shade	Light
< 4.1	/	//
4.1–5.0		///
5.1–6.0	/	<i>IIII</i> /
6.1–7.0	//	1
7.1–8.0	////	
8.1–9.0	//// /	
>9.0	//	

(a) The students draw a bar chart of their results.



(i) Complete the bar chart.

© OCR 2021 J250/02

[1]

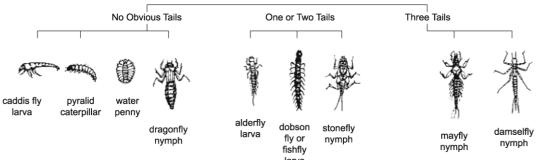
	(ii)	Compare the mode for the nettle leaves in light and shade.	
		[2]
	(iii)	Suggest reasons for the differences in the mode.	
		[2]
(b)		e student suggests that they measure the length of more nettle leaves in h area.	
	Wh	y will taking more measurements improve their results?	
		[1]
(c)	The	other student suggests that soil pH may be a variable in their investigation	١.
	Exp	plain how they can compare the pH of soil in both areas tested.	
		[3]

A student investigates the animals living in a pond.

13

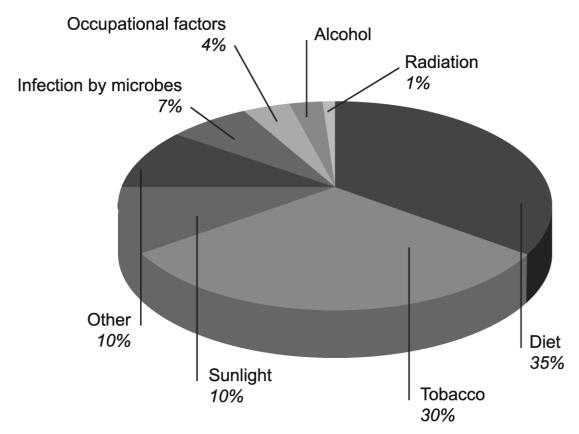
(a)	The student wants to find out which animals live on the surface of the pond and which live at the bottom of the pond.
	Explain the method the student should use to collect the animals.

(b) The student uses a key to identify some of the animals found in the pond.
The diagram shows part of the key they used.



		dragonfly nymph	alderfly larva	dobson fly or fishfly larva	stonefly nymph	mayfly nymph	damselfly nymph	
(i)	Which anima	ıls have no w	ings and	d three	tails?			
								[1]
(ii)	The student	catches the a	animal sl	hown l	oelow.			
	Use the key	to name and	describe	e the a	nimal.			
								[3]

14 The pie chart shows some of the main causes of cancer.



(a) (i) Calculate the percentage of cancer cases caused by alcohol.

	Answer =%	[1
(ii)	150 people with cancer are sampled.	
	Estimate the number of people in this sample whose cancer was caused by infection from microbes?	ЭУ
	[1]

(b)	Identify and explain the two biggest lifestyle changes people could make to reduce their risk of cancer.
	Use the data in your answer.
	[4]
(c)	Explain the link between mitosis and cancer.
	[2]

1	5*	Read	the	facts	about	mistletoe
	J	11000	1111	ICIUIO	annu	HIIOUGUG

Mistletoe is a small evergreen shrub that grows on trees.

Instead of growing roots into the ground, mistletoe sends out root-like structures into tree branches.

Mistletoe is known as a semi-parasite.
Would you agree with this statement and why?
[6]

17

BLANK PAGE

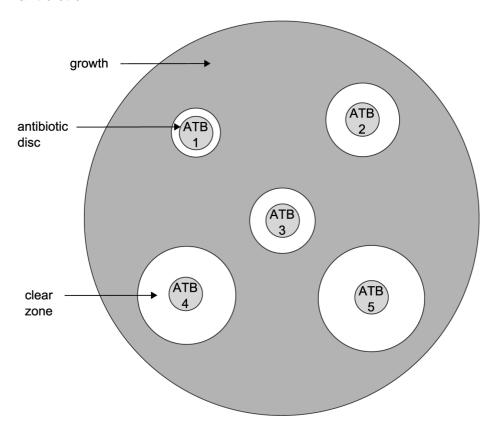
TURN OVER FOR THE NEXT QUESTION

	Describe the role of white blood cells and antibodies in the defence against pathogens.
	[3]
(b)	Measles is a disease caused by a pathogen.
	The graph shows the number of measles cases in one country between 1950 and 2001.
	number of cases 500 400 300 200 1950 1960 1970 1980 1990 2000
	1300 1300 1370 1380 1330 2000
	year
	Suggest which year a measles vaccination was introduced to the country.
	Explain your answer.

.....[2]

- (c) A student investigates different antibiotics.
 - He puts antibiotic (ATB) discs onto agar containing bacteria.
 - The bacteria are left to grow.
 - The diagram shows his results.

The larger the clear zone around the antibiotic disc the more effective the antibiotic.



The table shows the cross-sectional areas for the antibiotic discs tested.

Antibiotic	Cross-sectional area (mm²)
ATB1	79
ATB2	154
ATB3	122
ATB4	
ATB5	314

	Show your working.
	Answer = mm ² [3]
(ii)	A student concludes that ATB5 is the best antibiotic for treating bacterial infections.
	Evaluate his conclusion.
	[3]

END OF QUESTION PAPER

21 **BLANK PAGE**

DO NOT WRITE ON THIS PAGE

22 BLANK PAGE

DO NOT WRITE ON THIS PAGE

23 BLANK PAGE

DO NOT WRITE ON THIS PAGE

Summary of updates

Date	Version	Details
October 2021	2.1	Updated copyright acknowledgements.

Copyright Information:

© Studio 37. Image supplied by Shutterstock, www.shutterstock.com

Adapted Image courtesy of Wisonsin-Extension in co-operation with the natural department of Natural Resources. www.uwex.edu Reproduced with permission from University of Wisconsin-Madison.

OCR is committed to seeking permission to reproduce all third-party content that it uses in the assessment materials. OCR has attempted to identify and contact all copyright holders whose work is used in this paper. To avoid the issue of disclosure of answer-related information to candidates, all copyright acknowledgements are reproduced in the OCR Copyright Acknowledgements booklet. This is produced for each series of examinations and is freely available to download from our public website (www.ocr.org.uk) after the live examination series.

If OCR has unwittingly failed to correctly acknowledge or clear any third-party content in this assessment material, OCR will be happy to correct its mistake at the earliest possible opportunity.

For queries or further information please contact the Copyright Team, The Triangle Building, Shaftesbury Road, Cambridge, CB2 8EA.

OCR is part of the Cambridge Assessment Group; Cambridge Assessment is the brand name of University of Cambridge Local Examinations Syndicate (UCLES), which is itself a department of the University of Cambridge.



...day SAMs20XX - Morning/Afternoon

GCSE (9–1) Combined Science (Biology) A (Gateway Science) J250/02 Paper 2 (Foundation Tier)

60

SAMPLE MARK SCHEME

Duration: 1 hour 10 minutes

MAXIMUM MARK

This document consists of 16 pages

MARKING INSTRUCTIONS

PREPARATION FOR MARKING

SCORIS

- 1. Make sure that you have accessed and completed the relevant training packages for on-screen marking: scoris assessor Online Training; OCR Essential Guide to Marking.
- 2. Make sure that you have read and understood the mark scheme and the question paper for this unit. These are posted on the RM Cambridge Assessment Support Portal http://www.rm.com/support/ca
- 3. Log-in to scoris and mark the **required number** of practice responses ("scripts") and the **required number** of standardisation responses.

YOU MUST MARK 10 PRACTICE AND 10 STANDARDISATION RESPONSES BEFORE YOU CAN BE APPROVED TO MARK LIVE SCRIPTS.

MARKING

- 1. Mark strictly to the mark scheme.
- 2. Marks awarded must relate directly to the marking criteria.
- 3. The schedule of dates is very important. It is essential that you meet the scoris 50% and 100% (traditional 50% Batch 1 and 100% Batch 2) deadlines. If you experience problems, you must contact your Team Leader (Supervisor) without delay.
- 4. If you are in any doubt about applying the mark scheme, consult your Team Leader by telephone, email or via the scoris messaging system.

- 5. Work crossed out:
 - a. where a candidate crosses out an answer and provides an alternative response, the crossed out response is not marked and gains no marks
 - b. if a candidate crosses out an answer to a whole question and makes no second attempt, and if the inclusion of the answer does not cause a rubric infringement, the assessor should attempt to mark the crossed out answer and award marks appropriately.
- 6. Always check the pages (and additional objects if present) at the end of the response in case any answers have been continued there. If the candidate has continued an answer there then add a tick to confirm that the work has been seen.
- 7. There is a NR (No Response) option. Award NR (No Response)
 - if there is nothing written at all in the answer space
 - OR if there is a comment which does not in any way relate to the question (e.g. 'can't do', 'don't know')
 - OR if there is a mark (e.g. a dash, a question mark) which isn't an attempt at the question.

Note: Award 0 marks – for an attempt that earns no credit (including copying out the question).

- 8. The scoris **comments box** is used by your Team Leader to explain the marking of the practice responses. Please refer to these comments when checking your practice responses. **Do not use the comments box for any other reason.**If you have any questions or comments for your Team Leader, use the phone, the scoris messaging system, or email.
- 9. Assistant Examiners will send a brief report on the performance of candidates to their Team Leader (Supervisor) via email by the end of the marking period. The report should contain notes on particular strengths displayed as well as common errors or weaknesses. Constructive criticism of the question paper/mark scheme is also appreciated.

10. For answers marked by levels of response:

Read through the whole answer from start to finish, using the Level descriptors to help you decide whether it is a strong or weak answer. The indicative scientific content in the Guidance column indicates the expected parameters for candidates' answers, but be prepared to recognise and credit unexpected approaches where they show relevance. Using a 'best-fit' approach based on the skills and science content evidenced within the answer, first decide which set of level descriptors, Level 1, Level 2 or Level 3, best describes the overall quality of the answer. Once the level is located, award the higher or lower mark:

The higher mark should be awarded where the level descriptor has been evidenced and all aspects of the communication statement (in italics) have been met.

The lower mark should be awarded where the level descriptor has been evidenced but aspects of the communication statement (in italics) are missing.

In summary:

The skills and science content determines the level.

The communication statement determines the mark within a level.

11. Annotations

Annotation	Meaning
DO NOT ALLOW	Answers which are not worthy of credit
IGNORE	Statements which are irrelevant
ALLOW	Answers that can be accepted
()	Words which are not essential to gain credit
_	Underlined words must be present in answer to score a mark
ECF	Error carried forward
AW	Alternative wording
ORA	Or reverse argument

12. Subject-specific Marking Instructions

INTRODUCTION

Your first task as an Examiner is to become thoroughly familiar with the material on which the examination depends. This material includes:

- the specification, especially the assessment objectives
- the question paper
- the mark scheme.

You should ensure that you have copies of these materials.

You should ensure also that you are familiar with the administrative procedures related to the marking process. These are set out in the OCR booklet **Instructions for Examiners**. If you are examining for the first time, please read carefully **Appendix 5 Introduction to Script Marking: Notes for New Examiners**.

Please ask for help or guidance whenever you need it. Your first point of contact is your Team Leader.

The breakdown of Assessment Objectives for GCSE (9–1) in Combined Science A (Gateway Science):

	Assessment Objective
AO1	Demonstrate knowledge and understanding of scientific ideas and scientific techniques and procedures.
AO1.1	Demonstrate knowledge and understanding of scientific ideas.
AO1.2	Demonstrate knowledge and understanding of scientific techniques and procedures.
AO2	Apply knowledge and understanding of scientific ideas and scientific enquiry, techniques and procedures.
AO2.1	Apply knowledge and understanding of scientific ideas.
AO2.2	Apply knowledge and understanding of scientific enquiry, techniques and procedures.
AO3	Analyse information and ideas to interpret and evaluate, make judgements and draw conclusions and develop and improve experimental procedures.
AO3.1	Analyse information and ideas to interpret and evaluate.
AO3.1a	Analyse information and ideas to interpret.
AO3.1b	Analyse information and ideas to evaluate.
AO3.2	Analyse information and ideas to make judgements and draw conclusions.
AO3.2a	Analyse information and ideas to make judgements.
AO3.2b	Analyse information and ideas to draw conclusions.
AO3.3	Analyse information and ideas to develop and improve experimental procedures.
AO3.3a	Analyse information and ideas to develop experimental procedures.
AO3.3b	Analyse information and ideas to improve experimental procedures.

SECTION A

Question	Answer	Marks	AO element	Guidance
1	A	1	1.1	
2	D	1	1.2	
3	D	1	2.1	
4	A	1	2.1	
5	A	1	1.2	
6	С	1	2.1	
7	A	1	2.2	
8	A	1	2.1	
9	С	1	1.1	
10	D	1	1.1	

Qı	Question		Answer		AO element	Guidance
11	(a)		the entire genetic material of an organism (1)	1	1.1	
	(b)		may not want to know / idea that it may be used against the individual (1)	1	2.1	e.g. insurance companies / stop them getting a job
	(c)	(i)	15 (1)	1	2.2	
		(ii)	100 ÷ 2 = 50	1	3.2a	
			the 50 th student occurs in the height range 170-174	1		
	(d)		Genome – idea that they inherit height from parents or height is controlled by genes / DNA / different alleles (1)	2	2.1	IGNORE just height is controlled by genome
			Environment – idea that diet or disease may affect height (1)			IGNORE just height is controlled by environment
	(e)		idea of survival of those best suited to their environment (1)	1	1.1	ALLOW survival of the fittest

Q	uesti	ion	Answer	Marks	AO element	Guidance		
12	(a)	a) (i)			(i) bars drawn at 6 (5.1-6.0) and 1 (6.1-7.0) (1)		2.2	
	(a)	(ii)	mode for light is at 5.1-6.0 but 8.1-9.0 for shade (1) value of mode is the same / both modes are 6 (1)	2	1.2 2.2			
	(a)	(iii)	Any one from: (leaves in shade are larger) because there is <i>less</i> light to take in / absorb v (leaves in shade) need to be larger to absorb <i>more</i> light (1) THEN idea of needing to absorb enough light for photosynthesis (1)	2	3.1a 2.2			
	(b)		to check accuracy / larger sample will more accurately represent the total population (1)	1	3.3a	ALLOW so it is easier to identify anomalies		
	(c)		collect soil samples from both areas (1) add Universal Indicator solution or paper / use pH paper / use pH probe (1) ideas of comparing values or colours (1)	3	1.2			

SECTION B

Q	uesti	on	Answer	Marks	AO element	Guidance	
13	(a)		Any four from: use a (sweep) net (1) sweep the net so that it skims the surface of the water/pond (1) sweep the net so that it touches the bottom of the water/pond (1) idea of putting samples collected into different trays (1) sample surface and bottom in different areas of the pond (1)	4	1.2		
	(b)	(i)	matfly nymph and damselfly nymph (1)	1	2.2	Both needed for mark	
	(b)	(ii)	dragonfly nymph (1) six legs (1) no tail (1)	3	2.2		

Q	Question		Answer		AO element	Guidance
14	(a)	(i)	3 (%) (1) 1 2.2			
	(a)	(ii)	11 (1)	1	2.1	ALLOW 10 IGNORE 10.5
	(b)		eat healthy diet / change diet (1) not smoking (1)	4	3.1a 3.1a	
			eat healthy diet this is the biggest cause of cancer / food we eat can affect the body / being overweight may cause cancer /some foods can protect us from cancer (1)		2.1	
			not smoking chemicals or tar in cigarette smoke cause cancer (1)		2.1	IGNORE references to nicotine
	(c)		Mitosis is cell division (1)	2	1.1	
			Cancer is when cells divide and grow out of control (1)			Idea that cancer is when mitosis is out of control (2)

Question	Answer	Marks	AO element	Guidance
Question 15*	Please refer to the marking instructions on page 4 of this mark scheme for guidance on how to mark this question. Level 3 (5–6 marks) Analyses the information and gives evidence for and against mistletoe being a parasite, drawing on their wider knowledge of biology (e.g. talking about photosynthesis and transpiration). Clearly understands the concept of parasitism. There is a well-developed line of reasoning which is clear and logically structured. The information presented is relevant and substantiated. Level 2 (3–4 marks) Analyses the information and gives evidence either for or against mistletoe being a parasite. Understands parasitism, includes ideas about how mistletoe gains its nutrition. There is a line of reasoning presented with some structure. The information presented is relevant and supported by some evidence. Level 1	Marks 6		 AO3.2a: Judgement as to whether mistletoe is a parasitic or not A suitable judgement is made as to the parasitic nature of mistletoe which is backed up by a suitable scientific explanation How mistletoe collects water from the xylem rather than the soil This can harm/reduce fitness of the host plant Mistletoe benefits at expense of host plant How mistletoe makes its sugars Has chlorophyll Can photosynthesise Mistletoe does not gain the majority of its sugars from the host plant/gets some sugars from the host Via the phloem AO2.1: Apply knowledge and understanding of parasitism and give a reason why mistletoe may be
	(1–2 marks) Uses the information to make a simple statement about how mistletoe gains nutrients.			Takes minerals / water from host Dags not get water / minerals from
	There is an attempt at a logical structure with a line of reasoning. The information is in the most part relevant.			 Does not get water / minerals from soil Removes available water/minerals for plant host
	0 marks No response or no response worthy of credit.			Reduces fitness of host/harms host

Question	Answer	Marks	AO element	Guidance	
				 Mistletoe benefits from the association 'roots' are attached to host Penetration of host can cause disease AO1.1: Demonstrate knowledge of parasitism A simple definition of parasitism Harms host Parasite benefits at expense of host Reduces biological fitness of host Adapted to live in host 	

Q	uesti	on	Answer	Marks	AO element	Guidance
16	(a)		antibodies attach to antigens (on pathogens) (1) idea that antibodies on pathogens help the white blood cells to identify the pathogens (1) white blood cells <i>engulf</i> the pathogens (1)	3	1.1	for extra marking points ALLOW idea that antibodies are specific to antigens ALLOW higher level ideas of white blood cells being memory cells / multiplying quickly
	(b)		1958 or 1965 (1)	1	3.1b	ALLOW 1965
			Big drop in the number of cases / initial drop followed by fewer cases over time (1)	1	3.2a	
	(c)	(i)	415 (3)	3	1.1 2.2 2.1	if incorrect then ALLOW : $\pi r^2 \text{ (1)}$ or identifying radius as 11.5 (1) $\pi \text{ x11.5x11.5 (2)}$
	(c)	(ii)	Correct in that it does have the largest area / clear zone (1) But only correct for the antibiotics tested (1) Idea that results are not valid as very close together or idea that results are not valid because he has only tested them once /not done any repeats (1)	3	3.2b 3.3a 3.3a	ALLOW comment on specific bacterial infections / don't know which bacteria were used in this test / may get different results for different bacteria

Summary of updates

Date	Version	Change
May 2018	2	We've reviewed the look and feel of our papers through text, tone, language, images and formatting. For more information please see our assessment principles in our "Exploring our question papers" brochures on our website