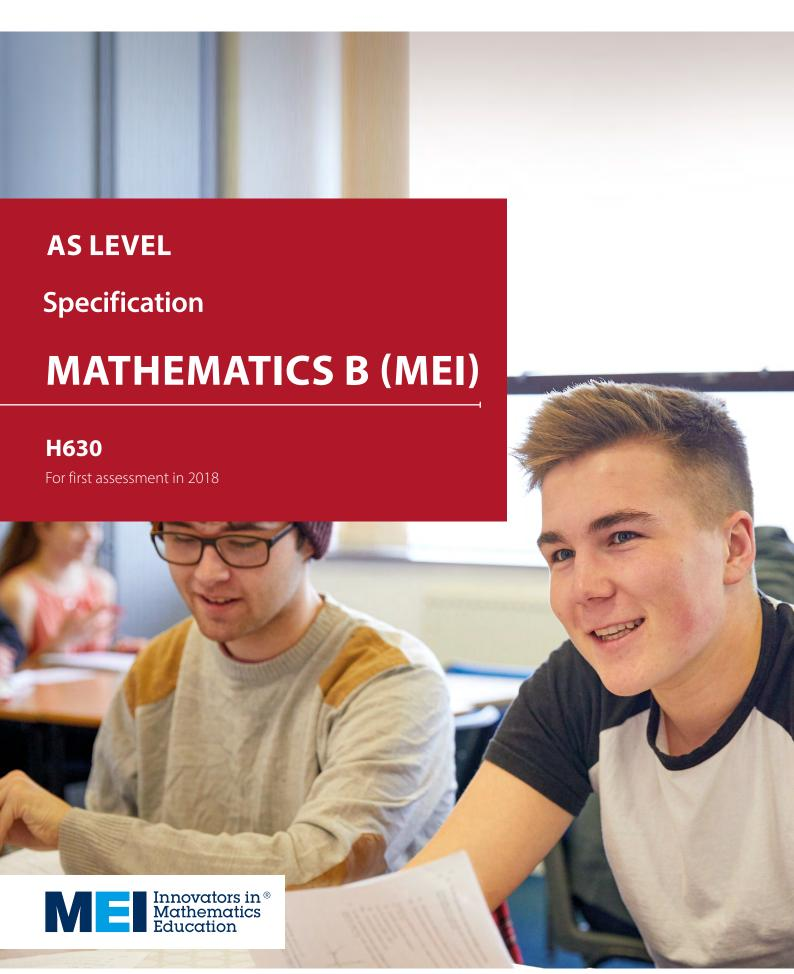
Qualification Accredited





Disclaimer

Registered office: The Triangle Building Shaftesbury Road Cambridge CB2 8EA

OCR is an exempt charity.

Specifications are updated over time. Whilst every effort is made to check all documents, there may be contradictions between published resources and the specification, therefore please use the information on the latest specification at all times. Where changes are made to specifications these will be indicated within the document, there will be a new version number indicated, and a summary of the changes. If you do notice a discrepancy between the specification and a resource please contact us at: resources.feedback@ocr.org.uk

We will inform centres about changes to specifications. We will also publish changes on our website. The latest version of our specifications will always be those on our website (ocr.org.uk) and these may differ from printed versions.

© 2024 OCR. All rights reserved.

Copyright

OCR retains the copyright on all its publications, including the specifications. However, registered centres for OCR are permitted to copy material from this specification booklet for their own internal use.

Oxford Cambridge and RSA is a Company Limited by Guarantee. Registered in England. Registered company number 3484466.

Contents

1	OCI	R's AS Level in Mathematics B (MEI)	2
	1a.	Why choose an OCR AS Level in Mathematics B (MEI)?	3
	1b.	What are the key features of this specification?	4
	1c.	Aims and learning outcomes	5
	1d.	How do I find out more information?	6
2	The	specification overview	7
	2a.	Content of AS Level in Mathematics B (MEI)	7
	2b.	Pre-release material	8
	2c.	Use of technology	9
	2d.	Command words	10
	2e.	Overarching Themes	16
	2f.	Content of AS Level in Mathematics B (MEI)	22
	2g.	Prior knowledge, learning and progression	47
3	Ass	essment of AS Level in Mathematics B (MEI)	48
	3a.	Forms of assessment	48
	3b.	Assessment Objectives (AO)	49
	3c.	Total qualification time	50
	3d.	Qualification availability outside of England	50
	3e.	Language	50
	3f.	Assessment availability	50
	3g.	Retaking the qualification	51
	3h.	Assessment of extended response	51
	3i.	Synoptic assessment	51
	3j.	Calculating qualification results	51
4	Adr	min: what you need to know	52
	4a.	Pre-assessment	52
	4b.	Special consideration	53
	4c.	External assessment arrangements	53
	4d.	Results and certificates	53
	4e.	Post-results services	54
	4f.	Malpractice	54
5	App	pendices	55
	5a.	Overlap with other qualifications	55
	5b.	Accessibility	55
	5c.	Mathematical notation	55
	5d.	Mathematical formulae and identities	59
	Sum	mary of updates	63

1

1 OCR's AS Level in Mathematics B (MEI)

Content Overview

Assessment Overview

Component 01 assesses content from areas 1 and 2

Pure Mathematics and Mechanics (01)

70 marks

1 hour 30 minutes

Written paper

50% of total AS Level

Component 02 assesses content from areas 1 and 3

Pure Mathematics and Statistics (02)

70 marks

1 hour 30 minutes

Written paper

50% of total AS Level

All A level qualifications offered by OCR are accredited by Ofqual, the Regulator for qualifications offered in England. The accreditation number for OCR's A Level in Mathematics B (MEI) is QN: 603/1002/9.

Learners will be given formulae in each assessment on page 2 of the question paper. See section 5d for a list of these formulae.

Learners must take both Components 01 and 02 to be awarded the OCR AS Level in Mathematics B (MEI).

Content is in three areas:

- 1 Pure mathematics
- 2 Mechanics
- 3 Statistics

1a. Why choose an OCR AS Level in Mathematics B (MEI)?

OCR A Level Mathematics B (MEI) has been developed in partnership with Mathematics in Education and Industry (MEI).

OCR A Level in Mathematics B (MEI) provides a framework within which a large number of young people continue the subject beyond GCSE (9–1). It supports their mathematical needs across a broad range of subjects at this level and provides a basis for subsequent quantitative work in a very wide range of higher education courses and in employment. It also supports the study of AS and A Level Further Mathematics.

OCR A Level in Mathematics B (MEI) builds from GCSE (9–1) level mathematics and introduces calculus and its applications. It emphasises how mathematical ideas are interconnected and how mathematics can be applied to model situations using algebra and other representations, to help make sense of data, to understand the physical world and to solve problems in a variety of contexts, including social sciences and business. It prepares students for further study and employment in a wide range of disciplines involving the use of mathematics.

AS Level Mathematics B (MEI), which can be co-taught with the A Level as a separate qualification, consolidates and develops GCSE level mathematics and supports transition to higher education or employment in any of the many disciplines that make use of quantitative analysis, including those involving calculus.

This qualification is part of a wide range of OCR mathematics qualifications, which allows progression from Entry Level Certificate and Functional Skills, through GCSE (9–1) and Additional Maths to Core Maths, AS and A level.

All of our mathematics specifications have been developed by OCR and MEI with subject and teaching experts. We have worked in close consultation with teachers from learned societies, industry and representatives from Higher Education (HE).

We recognise that teachers want to be able to choose qualifications that suit their learners so we offer two suites of qualifications in mathematics and further mathematics.

Mathematics A builds on our existing popular course. We've based the redevelopment of our current suite around an understanding of what works well in centres and have updated areas of content and assessment where stakeholders have identified that improvements could be made.

Mathematics B (MEI) is based on the existing suite of qualifications assessed by OCR. MEI is a long established, independent curriculum development body. MEI provides advice and CPD relating to all the curriculum and teaching aspects of the course. It also provides teaching resources, which for this specification can be found on the website (www.mei.org.uk).

1b. What are the key features of this specification?

Exemplar content

Clear command words and guidance on calculator use.

Separate Question Papers and Answer Booklets so that students can always see the whole of a question at one time and to allow for diagrams and tables for them to work on.

Easy to follow mark schemes with complete solutions and clear guidance.

Applied content (statistics and mechanics) assessed on separate papers so that the content domains assessed on any given paper don't cover both at once.

Mathematics A H230 Mathematics B (MEI) H630 Single pre-release data set designed to last the life Three data sets available at all times, so that you can of the qualification. use all three for teaching, but for each cohort of students just one will be the context for some of the Components 01 and 02 are in two sections: questions in the exam. Each data set will be clearly section A on the Pure Mathematics content; labelled as to when it is used. The Same AS data section B on either Statistics or Mechanics. set will apply for subsequent A Level in the following year. Components 01 and 02 are in two sections: section A consists of shorter questions with minimal reading and interpretation; section B includes longer questions and problem solving.

1c. Aims and learning outcomes

OCR AS Level in Mathematics B (MEI) encourages learners to:

- understand mathematics and mathematical processes in a way that promotes confidence, fosters enjoyment and provides a strong foundation for progress to further study
- extend their range of mathematical skills and techniques
- understand coherence and progression in mathematics and how different areas of mathematics are connected
- apply mathematics in other fields of study and be aware of the relevance of mathematics to the world of work and to situations in society in general
- use their mathematical knowledge to make logical and reasoned decisions in solving problems both within pure mathematics and in a variety of contexts, and communicate the mathematical rationale for these decisions clearly
- reason logically and recognise incorrect reasoning
- generalise mathematically
- construct mathematical proofs
- use their mathematical skills and techniques to solve challenging problems which require them to decide on the solution strategy

- recognise when mathematics can be used to analyse and solve a problem in context
- represent situations mathematically and understand the relationship between problems in context and mathematical models that may be applied to solve them
- draw diagrams and sketch graphs to help explore mathematical situations and interpret solutions
- make deductions and inferences and draw conclusions by using mathematical reasoning
- interpret solutions and communicate their interpretation effectively in the context of the problem
- read and comprehend mathematical arguments, including justifications of methods and formulae, and communicate their understanding
- read and comprehend articles concerning applications of mathematics and communicate their understanding
- use technology such as calculators and computers effectively and recognise when such use may be inappropriate
- take increasing responsibility for their own learning and the evaluation of their own mathematical development.

1d. How do I find out more information?

If you are already using OCR specifications you can contact us at: www.ocr.org.uk

If you are not already a registered OCR centre then you can find out more information on the benefits of becoming one at: www.ocr.org.uk.

Get in touch with one of OCR's Subject Advisors:

Email: maths@ocr.org.uk

Twitter: <a>@OCR Maths

Customer Contact Centre: 01223 553998

Teacher resources, blogs and support: available from: www.ocr.org.uk

Sign up for our monthly Maths newsletter, Total Maths

Access CPD, training, events and support through OCR's CPD Hub

 Access our online past papers service that enables you to build your own test papers from past OCR exam questions through OCR's <u>ExamBuilder</u>

Access our free results analysis service to help you review the performance of individual learners or whole schools through <u>Active Results</u>

2 The specification overview

2a. Content of AS Level in Mathematics B (MEI)

This AS level qualification builds on the skills, knowledge and understanding set out in the GCSE (9–1) subject content for mathematics for first teaching from 2015.

AS Level Mathematics B (MEI) is a linear qualification, with no options. The content is listed below, under three areas.

- Pure mathematics includes proof, algebra, graphs, an introduction to binomial expansions, trigonometry, logarithms, calculus and vectors
- 2. Mechanics includes kinematics in 1 dimension, working with forces and Newton's laws
- Statistics includes working with data from a sample to make inferences about a population, simple probability calculations, using the binomial distribution as a model and statistical hypothesis testing

There will be two examination papers, at the end of the course, to assess all the content.

- Pure Mathematics and Mechanics (01), a 1½ hour paper assessing pure mathematics and mechanics
- Pure Mathematics and Statistics (02), a
 1½ hour paper assessing pure mathematics
 and statistics

Although the content is listed under three separate areas, links should also be made between pure mathematics and each of mechanics and statistics; some of the links which can be made are indicated in the notes in the detailed content.

The overarching themes should be applied, along with associated mathematical thinking and understanding, across the whole of the detailed content in pure mathematics, statistics and mechanics.

2b. Pre-release material

Pre-release material will be made available in advance of the examinations. It will be relevant to some (but not all) of the questions in component 02. The pre-release material will be a large data set (LDS) that can be used as teaching material throughout the course. It is comparable to a set text for a literature course. It will be published in advance of the course. In the examination it will be assumed that learners are familiar with the contexts covered by this data set and that they have used a spreadsheet or other statistical software when working with the data. Questions based on these assumptions will be set in Pure Mathematics and Statistics (02).

The intention is that these questions should give a material advantage to learners who have studied, and are familiar with, the prescribed large data set. They might include questions requiring learners to interpret data in ways which would be too demanding in an unfamiliar context.

Learners will NOT have a printout of the pre-release data set available to them in the examination but selected data or summary statistics from the data set may be provided, within the examination paper.

Different LDS will be issued for different years; three large data sets will be available at any time. Only one of these data sets will be used in a given series of examinations. Each data set will be clearly labelled with the year of the examination series in which it will be used. The expectation is that teachers will use all three data sets but they do have the choice of concentrating more on the examination data set (or of using just that one if they wish). To support progression and co-teachability, students taking AS Level Mathematics B (MEI) will use the same data set if they take A Level Mathematics B (MEI) in the following year.

The intention of the large data set is that it and associated contexts are explored in the classroom using technology, and that learners become familiar with the context and main features of the data.

To support the teaching and learning of statistics with the large data set, we suggest that the following activities are carried out throughout the course:

- 1. Exploratory data analysis: Learners should explore the LDS with both quantitative and visual techniques to develop insight into underlying patterns and structures, suggest hypotheses to test and to provide a reason for further data collection. This will include the use of the following techniques.
 - Creating diagrams: Learners should use spreadsheets or statistical graphing tools to create diagrams from data.
 - Calculations: Learners should use appropriate technology to perform statistical calculations.
 - Investigating correlation: Learners should use appropriate technology to explore correlation between variables in the LDS.
- Modelling: Learners should use the LDS to provide estimates of probabilities for modelling and to explore possible relationships between variables.
- Repeated sampling: Learners should use the LDS as a model for the population to perform repeated sampling experiments to investigate variability and the effect of sample size. They should compare the results from different samples with each other and with the results from the whole LDS.
- Hypothesis testing: Learners should use the LDS as the population against which to test hypotheses based on their own sampling.

2c. Use of technology

It is assumed that learners will have access to appropriate technology when studying this course such as mathematical and statistical graphing tools and spreadsheets. When embedded in the mathematics classroom, the use of technology can facilitate the visualisation of abstract concepts and deepen learners' overall understanding. Learners are not expected to be familiar with any particular software, but they are expected to be able to use their calculator for any function it can perform, when appropriate. Examination questions may include printouts from software which learners will need to complete or interpret. They should be familiar with language used to describe spreadsheets such as row, column and cell.

To support the teaching and learning of mathematics using technology, we suggest that the following activities are carried out through the course:

1. Graphing tools: Learners should use graphing software to investigate the relationships between graphical and algebraic representations, e.g. understanding the effect of changing the parameter k in the graphs of $y = \frac{1}{x} + k$ or $y = x^2 - kx$; e.g. investigating tangents to curves.

- Spreadsheets: Learners should use spreadsheets to generate tables of values for functions, to investigate functions numerically and as an example of applying algebraic notation. Learners should also use spreadsheet software to investigate numerical methods for solving equations and for modelling in statistics and mechanics.
- Statistics: Learners should use spreadsheets or statistical software to explore data sets and statistical models including generating tables and diagrams, and performing standard statistical calculations.
- 4. Mechanics: Learners should use graphing and/or spreadsheet software for modelling, including kinematics and projectiles.
- 5. Computer Algebra System (CAS): Learners could use CAS software to investigate algebraic relationships, including derivatives and integrals, and as an investigative problem solving tool. This is best done in conjuction with other software such as graphing tools and spreadsheet.

Use of calculators

Calculators must comply with the published Instructions for conducting examinations, which can be found at http://www.jcq.org.uk/

It is expected that calculators available in the examinations will include the following features:

- An iterative function such as an ANS key.
- The ability to compute summary statistics and access probabilities from the binomial distribution.

When using calculators, candidates should bear in mind the following:

- Candidates are advised to write down explicitly any expressions, including integrals, that they use the calculator to evaluate.
- 2. Candidates are advised to write down the values of any parameters and variables that they input into the calculator. Candidates are not expected to write down data transferred from question paper to calculator.
- 3. Correct mathematical notation (rather than "calculator notation") should be used; incorrect notation may result in loss of marks.

2d. Command words

It is expected that learners will simplify algebraic and numerical expressions when giving their final answers, even if the examination question does not explicitly ask them to do so.

Example 1:

$$80\frac{\sqrt{3}}{2}$$
 should be written as $40\sqrt{3}$.

Example 2:

$$\frac{1}{2}(1+2x)^{-\frac{1}{2}}\times 2 \text{ should be written as either } (1+2x)^{-\frac{1}{2}} \text{ or } \frac{1}{\sqrt{1+2x}}.$$

Example 3:

$$\ln 2 + \ln 3 - \ln 1$$
 should be written as $\ln 6$.

Example 4:

The equation of a straight line should be given in the form y = mx + c or ax + by = c unless otherwise stated.

The meanings of **some** instructions and words used in this specification are detailed below.

Other command words, for example "explain" or "calculate", will have their ordinary English meaning.

Exact

An exact answer is one where numbers are not given in rounded form. The answer will often contain an irrational number such as $\sqrt{3}$, e or π and these numbers should be given in that form when an exact answer is required.

The use of the word 'exact' also tells learners that rigorous (exact) working is expected in the answer to the question.

Example 1:

Find the exact solution of $\ln x = 2$.

The correct answer is e^2 and not 7.389 056.

Example 2:

Find the exact solution of 3x = 2.

The correct answer is $x = \frac{2}{3}$ or x = 0.6, not x = 0.67 or similar.

Prove

Learners are given a statement and must provide a formal mathematical argument which demonstrates its validity.

A formal proof requires a high level of mathematical detail, with candidates clearly defining variables, correct algebraic manipulation and a concise conclusion.

Example Question

Prove that the sum of the squares of any three consecutive positive integers cannot be divided by 3.

Example Response

Let the three consecutive positive integers be n-1, n and n+1

$$(n-1)^2 + n^2 + (n+1)^2 = 3n^2 + 2$$

This always leaves a remainder of 2 and so cannot be divided by 3.

Show that

Learners are given a result and have to show that it is true. Because they are given the result, the explanation has to be sufficiently detailed to cover every step of their working.

Example Question

Show that the curve $y = x \ln x$ has a stationary point $\left(\frac{1}{e}, -\frac{1}{e}\right)$.

Example Response

$$\frac{\mathrm{d}y}{\mathrm{d}x} = 1.\ln x + x.\frac{1}{x} = \ln x + 1$$

$$\frac{\mathrm{d}y}{\mathrm{d}x} = 0$$
 for stationary point

When
$$x = \frac{1}{e} \Rightarrow \frac{dy}{dx} = \ln \frac{1}{e} + 1 = 0$$
 so stationary

When
$$x = \frac{1}{e}$$
, $y = \frac{1}{e} \ln \frac{1}{e} \Rightarrow y = -\frac{1}{e} \operatorname{so} \left(\frac{1}{e}, -\frac{1}{e} \right)$ is a stationary point on the curve.

Verify

A clear substitution of the given value to justify the statement is required.

Example Question

Verify that the curve $y = x \ln x$ has a stationary point at $x = \frac{1}{e}$.

Example Response

$$\frac{\mathrm{d}y}{\mathrm{d}x} = \ln x + 1$$

At
$$x = \frac{1}{e}$$
, $\frac{\mathrm{d}y}{\mathrm{d}x} = \ln\frac{1}{e} + 1 = -1 + 1 = 0$ therefore it is a stationary point.

Find, Solve, Calculate

These command words indicate that, while working may be necessary to answer the question, no justification is required. A solution could be obtained from the efficient use of a calculator, either graphically or using a numerical method.

Example Question

Find the coordinates of the stationary point of the curve $y = x \ln x$.

Example Response

$$(0.368, -0.368)$$

Determine

This command word indicates that justification should be given for any results found, including working where appropriate.

Example Question

Determine the coordinates of the stationary point of the curve $y = x \ln x$.

Example Response

$$\frac{\mathrm{d}y}{\mathrm{d}x} = 1.\ln x + x.\frac{1}{x} = \ln x + 1$$

$$\ln x + 1 = 0 \Rightarrow x = 0.368...$$

When
$$x = 0.368..., y = 0.368... \times \ln \frac{1}{0.368...} = -0.368...$$

So
$$(0.368, -0.368)$$

Give, State, Write down

These command words indicate that neither working nor justification is required.

In this question you must show detailed reasoning.

When a question includes this instruction learners must give a solution which leads to a conclusion showing a detailed and complete analytical method. Their solution should contain sufficient detail to allow the line of their argument to be followed. This is not a restriction on a learner's use of a calculator when tackling the question, e.g. for checking an answer or evaluating a function at a given point, but it is a restriction on what will be accepted as evidence of a complete method.

In these examples variations in the structure of the answers are possible, for example using a different base for the logarithms in example 1, and different intermediate steps may be given.

Example 1:

Use logarithms to solve the equation $3^{2x+1} = 4^{100}$, giving your answer correct to 3 significant figures.

The answer is x = 62.6, but the learner *must* include the steps $\log 3^{2x+1} = \log 4^{100}$, $(2x+1)\log 3 = \log 4^{100}$ and an intermediate evaluation step, for example 2x+1=126.18... Using the solve function on a calculator to skip one of these steps would not result in a complete analytical method.

Example 2:

Evaluate
$$\int_{0}^{1} x^3 + 4x^2 - 1 \, dx$$
.

The answer is $\frac{7}{12}$, but the learner *must* include at least $\left[\frac{1}{4}x^4 + \frac{4}{3}x^3 - x\right]_0^1$ and the substitution $\frac{1}{4} + \frac{4}{3} - 1$. Just writing down the answer using the definite integral function on a calculator would therefore not be awarded any marks.

Example 3:

Solve the equation $3 \sin 2x = \cos x$ for $0^{\circ} \le x \le 180^{\circ}$.

The answer is $x = 9.59^{\circ}$, 90° or 170° (to 3sf), but the learner *must* include ... $6 \sin x \cos x - \cos x = 0$, $\cos x (6 \sin x - 1) = 0$, $\cos x = 0$ or $\sin x = \frac{1}{6}$.

A graphical method which investigated the intersections of the curves $y = 3 \sin 2x$ and $y = \cos x$ would be acceptable to find the solution at 90° if carefully verified, but the other two solutions must be found analytically, not numerically.

Hence

When a question uses the word 'hence', it is an indication that the next step should be based on what has gone before. The intention is that learners should start from the indicated statement.

You are given that $f(x) = 2x^3 - x^2 - 7x + 6$. Show that (x - 1) is a factor of f(x).

Hence find the three factors of f(x).

Hence or otherwise

This is used when there are multiple ways of answering a given question. Learners starting from the indicated statement may well gain some information about the solution from doing so, and may already be some way towards the answer. The command phrase is used to direct learners towards using a particular piece of information to start from or to a particular method. It also indicates to learners that valid alternate methods exist which will be given full credit, but that they may be more time-consuming or complex.

Example:

Show that $(\cos x + \sin x)^2 = 1 + \sin 2x$ for all x.

Hence or otherwise, find the derivative of $(\cos x + \sin x)^2$.

You may use the result

When this phrase is used it indicates a given result that learners would not normally be expected to know, but which may be useful in answering the question.

The phrase should be taken as permissive; use of the given result is not required.

Plot

Learners should mark points accurately on the graph in their printed answer booklet. They will either have been given the points or have had to calculate them. They may also need to join them with a curve or a straight line, or draw a line of best fit through them.

Example:

Plot this additional point on the scatter diagram.

Sketch

Learners should draw a diagram, not necessarily to scale, showing the main features of a curve. These are likely to include at least some of the following.

- Turning points
- Asymptotes
- Intersection with the *y*-axis
- Intersection with the *x*-axis
- Behaviour for large x (+ or –)

Any other important features should also be shown.

Example:

Sketch the curve with equation $y = \frac{1}{(x-1)}$

Draw

Learners should draw to an accuracy appropriate to the problem. They are being asked to make a sensible judgement about this.

Example 1:

Draw a diagram showing the forces acting on the particle.

Example 2:

Draw a line of best fit for the data.

2e. Overarching Themes

These Overarching Themes should be applied, along with associated mathematical thinking and understanding, across the whole of the detailed content in this

specification. These statements are intended to direct the teaching and learning of AS Level Mathematics, and they will be reflected in assessment tasks.

OT1 Mathematical argument, language and proof

	Knowledge/Skill
OT1.1	Construct and present mathematical arguments through appropriate use of diagrams; sketching graphs; logical deduction; precise statements involving correct use of symbols and connecting language, including: constant, coefficient, expression, equation, function, identity, index, term, variable
OT1.2	Understand and use mathematical language and syntax as set out in the content
OT1.3	Understand and use language and symbols associated with set theory, as set out in the content Apply to solutions of inequalities
OT1.4	Not Applicable to AS Mathematics
OT1.5	Comprehend and critique mathematical arguments, proofs and justifications of methods and formulae, including those relating to applications of mathematics

OT2 Mathematical problem solving

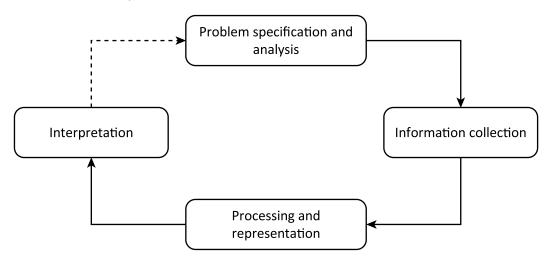
	Knowledge/Skill
OT2.1	Recognise the underlying mathematical structure in a situation and simplify and abstract appropriately to enable problems to be solved
OT2.2	Construct extended arguments to solve problems presented in an unstructured form, including problems in context
OT2.3	Interpret and communicate solutions in the context of the original problem
OT2.4	Not Applicable to AS Mathematics.
OT2.5	Evaluate, including by making reasoned estimates, the accuracy or limitations of solutions
OT2.6	Understand the concept of a mathematical problem solving cycle, including specifying the problem, collecting information, processing and representing information and interpreting results, which may identify the need to repeat the cycle
OT2.7	Understand, interpret and extract information from diagrams and construct mathematical diagrams to solve problems, including in mechanics

OT3 Mathematical modelling

	Knowledge/Skill
OT3.1	Translate a situation in context into a mathematical model, making simplifying assumptions
OT3.2	Use a mathematical model with suitable inputs to engage with and explore situations (for a given model or a model constructed or selected by the student)
OT3.3	Interpret the outputs of a mathematical model in the context of the original situation (for a given model or a model constructed or selected by the student)
OT3.4	Understand that a mathematical model can be refined by considering its outputs and simplifying assumptions; evaluate whether the model is appropriate
OT3.5	Understand and use modelling assumptions

Mathematical Problem Solving Cycle

Mathematical problem solving is a core part of mathematics. The problem solving cycle gives a general strategy for dealing with problems which can be solved using mathematical methods; it can be used for problems within mathematical contexts and for problems in real-world contexts.



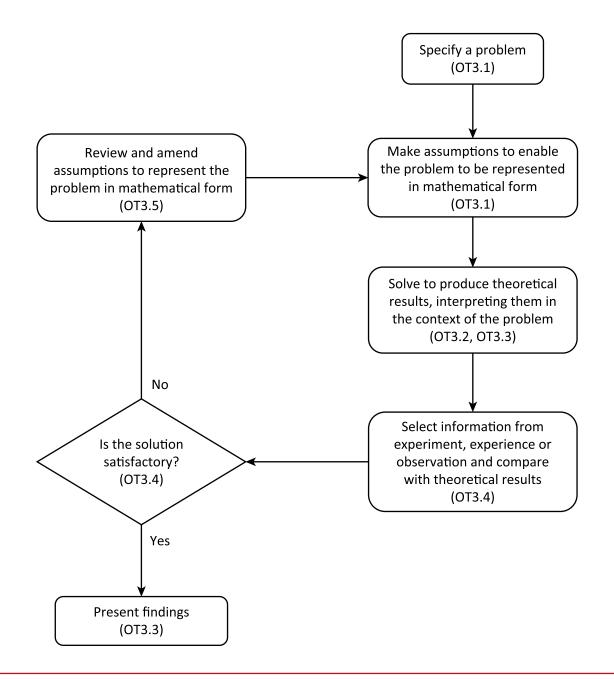
Process	Description
Problem specification and analysis	The problem to be addressed needs to be formulated in a way which allows mathematical methods to be used. It then needs to be analysed so that a plan can be made as to how to go about it. The plan will almost always involve the collection of information in some form. The information may already be available (e.g. online) or it may be necessary to carry out some form of experimental or investigational work to gather it.
	In some cases the plan will involve considering simple cases with a view to generalising from them. In others, physical experiments may be needed. In statistics, decisions need to be made at this early stage about what data will be relevant and how they will be collected.
	The analysis may involve considering whether there is an appropriate standard model to use (e.g. the Normal distribution or the particle model) or whether the problem is similar to one which has been solved before.
	At the completion of the problem solving cycle, there needs to be consideration of whether the original problem has been solved in a satisfactory way or whether it is necessary to repeat the problem solving cycle in order to gain a better solution. For example, the solution might not be accurate enough or might only apply in some cases.
Information collection	This stage involves getting the necessary inputs for the mathematical processing that will take place at the next stage. This may involve deciding which are the important variables, finding key measurements or collecting data.
Processing and representation	This stage involves using suitable mathematical techniques, such as calculations, graphs or diagrams, in order to make sense of the information collected in the previous stage. This stage ends with a provisional solution to the problem.
Interpretation	This stage of the process involves reporting the solution to the problem in a way which relates to the original situation. Communication should be in clear plain English which can be understood by someone who has an interest in the original problem but is not an expert in mathematics. This should lead into reflection on the solution to consider whether it is satisfactory or if further work is needed.

The Modelling Cycle

The examinations will assume that learners have used the full modelling cycle during the course.

Mathematics can be applied to a wide variety of **problems** arising from real situations but real life is complicated, and can be unpredictable, so some **assumptions** need to be made to simplify the situation and allow mathematics to be used. Once answers have been obtained, we need to **compare with experience** to make sure that the answers are useful. For example, the government might want to

know how many primary school children there will be in the future so that they can make sure that there are enough teachers and school places. To find a reasonable estimate, they might assume that the birth rate over the next five years will be similar to that for the last five years and those children will go to school in the area they were born in. They would evaluate these assumptions by checking whether they fit in with new data and review the estimate to see whether it is still reasonable.



Learning outcomes

Learning outcomes are designed to help users by clarifying the requirements, but the following points need to be noted.

- Content that is covered by a learning outcome with a reference code may be tested in an examination question without further guidance being given.
- Learning outcomes marked with an asterisk*
 are assumed knowledge and will not form the
 focus of any examination questions. These
 statements are included for clarity and
 completeness.
- Many examination questions will require learners to use two or more learning outcomes at the same time without further guidance being given. Learners are expected to be able to make links between different areas of mathematics.
- Learners are expected to be able to use their knowledge and understanding to reason

mathematically and solve problems both within mathematics and in context. Content that is covered by any learning outcomes may be required in problem solving, modelling and reasoning tasks even if that is not explicitly stated in the learning outcome statement.

- Each learning outcome has an implied prefix: 'A learner should...'.
- Each reference code for a learning outcome is unique. For example, in the code Mc1, M refers to Mathematics, c refers to 'calculus' (see below) and 1 means that it is the first such learning outcome in the list. To assist with co-teaching, AS Mathematics B (MEI) uses the same learning outcomes as in A level Mathematics B (MEI) for the same content.
- The letters used in assigning reference codes to learning outcomes are common to all qualifications in spec B (H630, H640, H635 and H645). Only those used in AS level Mathematics B (MEI) are shown below.

```
algebra
а
b
                                                        В
      calculus
                                                        C
                                                              Curves, Curve sketching
C
                                                              Data presentation & interpretation
d
                                                        D
      equations
                                                        Ε
                                                              Exponentials and logarithms
e
f
      functions
                                                        F
                                                              Forces
                                                        G
      geometry, graphs
                                                        Н
                                                              Hypothesis testing
h
      kinematics
                                                        K
                                                        L
                                                        M
m
      Newton's laws
                                                        Ν
n
                                                        0
o
      mathematical processes (modelling, proof, etc)
                                                        Ρ
                                                        Q
q
                                                        R
                                                              Random variables
                                                        S
      sequences and series
S
                                                        Т
      trigonometry
t
      probability (uncertainty)
                                                        U
u
                                                        ٧
      vectors
                                                        W
w
                                                        Χ
Х
      projectiles
                                                        Υ
                                                        Ζ
```

Notes, notation and exclusions

The notes, notation and exclusions columns in the specification are intended to assist teachers and learners.

- The notes column provides examples and further detail for some learning outcomes. All exemplars contained in the specification are for illustration only and do not constitute an exhaustive list.
- The notation column shows notation and terminology that learners are expected to know, understand and be able to use.
- The exclusions column lists content which will not be tested, for the avoidance of doubt when interpreting learning outcomes.

S Level in Mathematics B (MEI)

2f. Content of AS Level in Mathematics B (MEI)

Specification	Ref.	Learning outcomes	Notes	Notation	Exclusions	
		PURE M	ATHEMATICS: PROOF			
Proof	Mp1	Understand and be able to use the structure of mathematical proof.	Proceeding from given assumptions through a series of logical steps to a conclusion.			
		Use methods of proof, including proof by deduction and proof by exhaustion.				
	p2	Be able to disprove a conjecture by the use of a counter example.				
		PURE MA	THEMATICS: ALGEBRA			
Algebraic language						
Solution of equations	*	Be able to solve linear equations in one unknown.	Including those containing brackets, fractions and the unknown on both sides of the equation.			
	*	Be able to change the subject of a formula.	Including cases where the new subject appears on both sides of the original formula, and cases involving squares, square roots and reciprocals.			

Specification	Ref.	Learning outcomes	Notes	Notation	Exclusions
Solution of equations	Ma2	Be able to solve quadratic equations.	By factorising, completing the square, using the formula and graphically. Includes quadratic equations in a function of the unknown.		
	a3	Be able to find the discriminant of a quadratic function and understand its significance.	The condition for distinct real roots of $ax^2 + bx + c = 0$ is: Discriminant > 0 . The condition for repeated roots is: Discriminant $= 0$. The condition for no real roots is: Discriminant < 0 .	For $ax^2 + bx + c = 0$ the discriminant is $b^2 - 4ac$.	Complex roots.
	a4	Be able to solve linear simultaneous equations in two unknowns.	By elimination and by substitution.		
	a5	Be able to solve simultaneous equations in two unknowns with one equation linear and one quadratic.	By elimination and by substitution.		
	a6	Know the significance of points of intersection of two graphs with relation to the solution of equations.	Including simultaneous equations.		

AS Leve	
AS Level in Mathematics B (MEI	Version 2.5 @ OCR 2024

Specification	Ref.	Learning outcomes	Notes	Notation	Exclusions
		PURE MATI	HEMATICS: ALGEBRA		
Inequalities	Ma7	Be able to solve linear inequalities in one variable. Be able to represent and interpret linear inequalities graphically e.g. $y > x + 1$.	Including those containing brackets and fractions.		
	a8	Be able to solve quadratic inequalities in one variable. Be able to represent and interpret quadratic inequalities graphically e.g. $y > ax^2 + bx + c$.	Algebraic and graphical treatment of solution of quadratic inequalities. For regions defined by inequalities learners must state clearly which regions are included and whether the boundaries are included. No particular shading convention is expected.		Complex roots.
	a9	Be able to express solutions of inequalities through correct use of 'and' and 'or', or by using set notation.	Learners will be expected to express solutions to quadratic inequalities in an appropriate version of one of the following ways. • $x \le 1$ or $x \ge 4$ • $\{x: x \le 1\} \cup \{x: x \ge 4\}$ • $2 < x < 5$ • $x < 5$ and $x > 2$ • $\{x: x < 5\} \cap \{x: x > 2\}$	$\{x:x>4\}$	
Surds	a10	Be able to use and manipulate surds.			
Indices	a11	Be able to rationalise the denominator of a surd.	e.g. $\frac{1}{5+\sqrt{3}} = \frac{5-\sqrt{3}}{22}$		
	a12	Understand and be able to use the laws of indices for all rational exponents.	$x^{a} \times x^{b} = x^{a+b}, x^{a} \div x^{b} = x^{a-b}, (x^{a})^{n} = x^{an}$		
	a13	Understand and be able to use negative, fractional and zero indices.	$x^{-a} = \frac{1}{x^a}, x^0 = 1 (x \neq 0), x^{\frac{1}{a}} = \sqrt[a]{x}$		
Proportion	a14	Understand and use proportional relationships and their graphs.	For one variable directly or inversely proportional to a power or root of another.		

Specification	Ref.	Learning outcomes	Notes	Notation	Exclusions
		PURE MATH	EMATICS: FUNCTIONS		
Polynomials	Mf1	Be able to add, subtract, multiply and divide polynomials.	Expanding brackets and collecting like terms.		Division by non-linear expressions.
	f2	Understand the factor theorem and be able to use it to factorise a polynomial or to determine its zeros.	$f(a) = 0 \Leftrightarrow (x - a)$ is a factor of $f(x)$. Including when solving a polynomial equation.		Equations of degree > 4.
		PURE MAT	HEMATICS: GRAPHS		
Graphs	MC1	Understand and use graphs of functions.			
Sketching curves	C2	Understand how to find intersection points of a curve with coordinate axes.	Including relating this to the solution of an equation.		
	C3	Understand and be able to use the method of completing the square to find the line of symmetry and turning point of the graph of a quadratic function and to sketch a quadratic curve (parabola).	The curve $y = a(x+p)^2 + q$ has • a minimum at $(-p,q)$ for $a > 0$ or a maximum at $(-p,q)$ for $a < 0$ • a line of symmetry $x = -p$.		
	C4	Be able to sketch and interpret the graphs of simple functions including polynomials.	Including cases of repeated roots for polynomials.		
	C5	Be able to use stationary points when curve sketching.	Including distinguishing between maximum and minimum turning points.		
	C6	Be able to sketch and interpret the graphs of $y = \frac{a}{x}$ and $y = \frac{a}{x^2}$.	Including their vertical and horizontal asymptotes and recognising them as graphs of proportional relationships.		
Transformations	MC7	Be able to sketch curves of the forms $y = af(x), y = f(x) + a, y = f(x + a)$ and $y = f(ax)$, given the curve of $y = f(x)$ and describe the associated transformations. Be able to form the equation of a graph following a single transformation.	Including working with sketches of graphs where functions are not defined algebraically.	Map(s) onto. Translation, stretch, reflection.	

5	
Level	
⊒.	
⋜	3
at	9
he	ī
3	;
ati	(
rics B	(
₿	9
9	į
₫	0 000
Ξ	•

Specification	Ref.	Learning outcomes	Notes	Notation	Exclusions
		PURE MATHEMAT	TICS: COORDINATE GEOMETRY		
The coordinate	*	Understand and use the equation $y = mx + c$.			
geometry of straight lines	Mg1	Know and be able to use the relationship between the gradients of parallel lines and perpendicular lines.	For parallel lines $m_1 = m_2$. For perpendicular lines $m_1 m_2 = -1$.		
	g2	Be able to calculate the distance between two points.			
	g3	Be able to find the coordinates of the midpoint of a line segment joining two points.			
	g4	Be able to form the equation of a straight line.	Including $y-y_1=m(x-x_1)$ and $ax+by+c=0$.		
	g5	Be able to draw a line given its equation.	By using gradient and intercept or intercepts with axes as well as by plotting points.		
	g6	Be able to find the point of intersection of two lines.	By solution of simultaneous equations.		
	g7	Be able to use straight line models.	In a variety of contexts; includes considering the assumptions that lead to a straight line model.		

Equations of straight lines

Many learners taking AS Mathematics will be familiar with the equation of a straight line in the form y = mx + c. Their understanding at AS level should extend to different forms of the equation of a straight line including $y - y_1 = m(x - x_1)$, ax + by + c = 0 and $\frac{y - y_1}{y_2 - y_1} = \frac{x - x_1}{x_2 - x_1}$.

Specification	Ref.	Learning outcomes	Notes	Notation	Exclusions
		PURE MATHEMAT	ICS: COORDINATE GEOMETRY		
The coordinate geometry of	Mg8	Be able to find the point(s) of intersection of a line and a curve or of two curves.			
curves	g9	Be able to find the point(s) of intersection of a line and a circle.			
	g10	Understand and use the equation of a circle in the form $(x-a)^2 + (y-b)^2 = r^2$.	Includes completing the square to find the centre and radius.		
	g11	 Know and be able to use the following properties: the angle in a semicircle is a right angle; the perpendicular from the centre of a circle to a chord bisects the chord; the radius of a circle at a given point on its circumference is perpendicular to the tangent to the circle at that point. 	These results may be used in the context of coordinate geometry.		
		PURE MATHEMAT	TICS: SEQUENCES AND SERIES		
Binomial expansions	Ms1	Understand and use the binomial expansion of $(a+bx)^n$ where n is a positive integer.			
	s2	Know the notations $n!$ and ${}_{n}C_{r}$ and that ${}_{n}C_{r}$ is the number of ways of selecting r distinct objects from n .	The meaning of the term factorial. n a positive integer. Link to binomial probabilities.	${}_{n}C_{r} = \frac{n!}{r!(n-r)!}$ $n! = 1.2.3n$ ${}_{n}C_{0} = {}_{n}C_{n} = 1$ $0! = 1$ ${}^{n}C_{r}, {n \choose r}$	"C, will only be used in the context of binomial expansions and binomial probabilities.

AS Level	
Level in Mathematics B (MEI)	Version 2.5 © OCR 2024

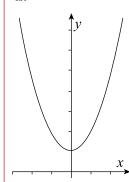
Specification	Ref.	Learning outcomes	Notes	Notation	Exclusions
		PURE MATHE	MATICS: TRIGONOMETRY		
Basic trigonometry	*	Know how to solve right-angled triangles using trigonometry.			
Trig. functions	Mt1	Be able to use the definitions of $\sin\theta$, $\cos\theta$ and $\tan\theta$ for any angle.	By reference to the unit circle, $\sin \theta = y$, $\cos \theta = x$, $\tan \theta = \frac{y}{x}$.		
	t2	Know and use the graphs of $\sin\theta$, $\cos\theta$ and $\tan\theta$ for all values of θ , their symmetries and periodicities.	Stretches, translations and reflections of these graphs.	Period.	More than one transformation of a trig graph. General solutions
	*	Know and be able to use the exact values of $\sin\theta$ and $\cos\theta$ for $\theta=0^\circ, 30^\circ, 45^\circ$, 60° and 90° and the exact values of $\tan\theta$ for $i=0^\circ, 30^\circ, 45^\circ$ and 60° .			
Area of triangle; sine	t3	Know and be able to use the fact that the area of a triangle is given by $\frac{1}{2}$ $ab \sin C$.			
and cosine rules	t4	Know and be able to use the sine and cosine rules.	Use of bearings may be required.		
Identities	t5	Understand and be able to use $\tan \theta = \frac{\sin \theta}{\cos \theta}$.	e.g. solve $\sin \theta = 3 \cos \theta$ for $0^{\circ} \le \theta \le 360^{\circ}$.		
	t6	Understand and be able to use the identity $\sin^2\theta + \cos^2\theta = 1$.	e.g. solve $\sin^2\theta = \cos\theta$ for $0^\circ \le \theta \le 360^\circ$.		
Equations	t7	Be able to solve simple trigonometric equations in given intervals and know the principal values from the inverse trigonometric functions.	e.g. $\sin\theta=0.5$, $\ln\left[0^\circ,360^\circ\right] \Leftrightarrow \theta=30^\circ,150^\circ$ Includes equations involving multiples of the unknown angle e.g. $\sin 2\theta=3\cos 2\theta$. Includes quadratic equations.	$ \begin{array}{ccc} \operatorname{arcsin} x & \sin^{-1} x \\ \operatorname{arccos} x & \cos^{-1} x \\ \operatorname{arctan} x & \tan^{-1} x \end{array} $	solutions.

Specification	Ref.	Learning outcomes	Notes	Notation	Exclusions	
	PURE MATHEMATICS: EXPONENTIALS AND LOGARITHMS					
Exponentials	ME1	Know and use the function $y = a^x$ and its graph.	For $a > 0$.			
and Logarithms	E2	Be able to convert from an index to a logarithmic form and vice versa.	$x = a^y \Leftrightarrow y = \log_a x \text{ for } a > 0 \text{ and } x > 0.$			
	E3	Understand a logarithm as the inverse of the appropriate exponential function and be able to sketch the graphs of exponential and logarithmic functions.	$y = \log_a x \Leftrightarrow a^y = x$ for $a > 0$ and $x > 0$. Includes finding and interpreting asymptotes.			
	E4	Understand the laws of logarithms and be able to apply them, including to taking logarithms of both sides of an equation.	$\log_a(xy) = \log_a x + \log_a y$ $\log_a \left(\frac{x}{y}\right) = \log_a x - \log_a y$ $\log_a(x^k) = k \log_a x$ Including, for example $k = -1$ and $k = -\frac{1}{2}$		Change of base of logarithms.	
	E5	Know and use the values of $\log_a a$ and $\log_a 1$.	$\log_a a = 1, \log_a 1 = 0$			
	E6	Be able to solve an equation of the form $a^x = b$.	Includes solving related inequalities.			
	E7	Know how to reduce the equations $y = ax^n$ and $y = ab^x$ to linear form and, using experimental data, to use a graph to estimate values of the parameters.	By taking logarithms of both sides and comparing with the equation $y=mx+c$. Learners may be given graphs and asked to select an appropriate model.			

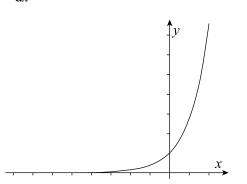
Specification	Ref.	Learning outcomes	Notes	Notation	Exclusions			
	PURE MATHEMATICS: EXPONENTIALS AND LOGARITHMS							
Exponentials and natural logarithms	ME8	Know and be able to use the function $y = e^x$ and its graph.						
	E9	Know that the gradient of e^{kx} is ke^{kx} and hence understand why the exponential model is suitable in many applications.						
	E10	Know and be able to use the function $y = \ln x$ and its graph. Know the relationship between $\ln x$ and e^x .	$\ln x$ is the inverse function of e^x .	$\log_{\rm e} x = \ln x$				
Exponential growth and decay	E11	Be able to solve problems involving exponential growth and decay; be able to consider limitations and refinements of exponential growth and decay models.	Understand and use exponential growth and decay: use in modelling (examples may include the use of e in continuous compound interest, radioactive decay, drug concentration decay, exponential growth as a model for population growth); consideration of limitations and refinements of exponential models. Finding long term values.					

Graphs with gradient proportional to one of the coordinates

 $\frac{\mathrm{d}y}{\mathrm{d}x} \propto x$ results in a quadratic graph.



 $\frac{\mathrm{d}y}{\mathrm{d}x} \propto y$ results in an exponential graph.

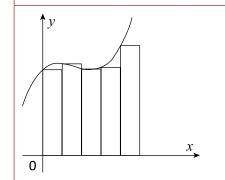


Specification	Ref.	Learning outcomes	Notes	Notation	Exclusions
		PURE MATHE	MATICS: CALCULUS		
Basic differentiation	Mc1	Know and use that the gradient of a curve at a point is given by the gradient of the tangent at the point.			
	c2	Know and use that the gradient of the tangent at a point A on a curve is given by the limit of the gradient of chord AP as P approaches A along the curve.			The modulus function.
	c3	Understand and use the derivative of $f(x)$ as the gradient of the tangent to the graph of $y = f(x)$ at a general point (x, y) . Know that the gradient function $\frac{\mathrm{d}y}{\mathrm{d}x}$ gives the gradient of the curve and measures the rate of change of y with respect to x .	Be able to deduce the units of rate of change for graphs modelling real situations. The term derivative of a function.	$\frac{dy}{dx} = \lim_{\delta x \to 0} \frac{\delta y}{\delta x}$ $f'(x) = \lim_{h \to 0} \left(\frac{f(x+h) - f(x)}{h} \right)$	
	с4	Be able to sketch the gradient function for a given curve.			
Differentiation of functions	с5	Be able to differentiate $y = kx^n$ where k is a constant and n is rational, including related sums and differences	Differentiation from first principles for small positive integer powers.		
Applications of differentiation	c6	Understand and use the second derivative as the rate of change of gradient.		$f''(x) = \frac{d^2y}{dx^2}$	
to functions and graphs	с7	Be able to use differentiation to find stationary points on a curve: maxima and minima.	Distinguish between maximum and minimum turning points.		
	c8	Understand the terms increasing function and decreasing function and be able to find where the function is increasing or decreasing.	In relation to the sign of $\frac{dy}{dx}$.		
	с9	Be able to find the equation of the tangent and normal at a point on a curve.			

AS Level	
l in Mathematics B (MEI)	A C C V C C C C C C C C C C C C C C C C

Specification	Ref.	Learning outcomes	Notes	Notation	Exclusions		
	PURE MATHEMATICS: CALCULUS						
Integration as reverse of	Mc19	Know that integration is the reverse of differentiation.	Fundamental Theorem of Calculus.				
differentiation	c20	Be able to integrate functions of the form kx^n where k is a constant and $n \neq -1$.	Including related sum and differences.				
	c21	Be able to find a constant of integration given relevant information.	e.g. Find y as a function of x given that $\frac{\mathrm{d}y}{\mathrm{d}x} = x^2 + 2$ and $y = 7$ when $x = 1$.				
Integration to find area under a curve	c22	Know what is meant by indefinite and definite integrals. Be able to evaluate definite integrals.	e.g. $\int_{1}^{3} (3x^2 + 5x - 1) dx$.				
a curve	c23	Be able to use integration to find the area between a graph and the x -axis.	Includes areas of regions partly above and partly below the <i>x</i> -axis. General understanding that the area under a graph can be found as the limit of a sum of areas of rectangles.		Formal understanding of the continuity conditions required for the Fundamental Theorem of Calculus.		

The Fundamental Theorem of Calculus



One way to define the integral of a function is as follows.

The area under the graph of the function is approximately the sum of the areas of narrow rectangles (as shown). The limit of this sum as the rectangles become narrower (and there are more of them) is the integral. The fundamental theorem of calculus says that this is the same as doing the reverse of differentiation.

Specification	Ref.	Learning outcomes	Notes	Notation	Exclusions
		PURE MATHEM	ATICS: VECTORS		
General vectors	Mv1	Understand the language of vectors in two-dimensions.	Scalar, vector, modulus, magnitude, direction, position vector, unit vector, cartesian components, equal vectors, parallel vectors, collinear.	Vectors printed in bold . Unit vectors i , j , $\hat{\mathbf{r}}$ The magnitude of the vector a is written $ \mathbf{a} $ or a . $\mathbf{a} = \begin{pmatrix} a_1 \\ a_2 \end{pmatrix}$	
	v2	Be able to add and subtract vectors using a diagram or algebraically, multiply a vector by a scalar, and express a vector as a combination of others.	Geometrical interpretation. Includes general vectors not expressed in component form.		
	v3	Be able to calculate the magnitude and direction of a vector and convert between component form and magnitude-direction form.		Magnitude- direction	
Position vectors	v4	Understand and use position vectors.	Including interpreting components of a position vector as the cartesian coordinates of the point. $\overrightarrow{AB} = \mathbf{b} - \mathbf{a}$	\overrightarrow{OB} or b . $\mathbf{r} = \begin{pmatrix} x \\ y \end{pmatrix}$	
	v5	Be able to calculate the distance between two points represented by position vectors.			
Using vectors	v6	Be able to use vectors to solve problems in pure mathematics and in context, including problems involving forces.	Includes interpreting the sum of vectors representing forces as the resultant force.		

AS	
S	
Leve	
<u>=</u>	;
≥	į
aŧ	9
Ĕ	C. C
at	(
ß	
В(
ĭ	
≝	5

Specification	Ref.	Learning outcomes	Notes	Notation	Exclusions
		STATISTICS:	SAMPLING		
Population and	Mp21	Understand and use the terms population and sample.			
sample	p22	Be able to use samples to make informal inferences about a population, recognising that different samples might lead to different conclusions.	e.g. using sample mean or variance as an estimate of population mean or variance.		
Sampling techniques	p23	Understand and be able to use the concept of random sampling.	Simple random sampling. Every sample of the required size has the same probability of being selected.		
	p24	Understand and be able to use a variety of sampling techniques.	Opportunity sampling, systematic sampling, stratified sampling, quota sampling, cluster sampling, self-selected samples. Any other techniques will be explained in the question.		
	p25	Be able to select or evaluate sampling techniques in the context of solving a statistical problem.	Includes recognising possible sources of bias and being aware of the practicalities of implementation.		

Population and sample

Population in statistics means all the individuals we are interested in for a particular investigation e.g. all cod in an area of the sea. A population can be infinite e.g. all possible tosses of a particular coin. A probability distribution can be used to model some characteristic of the population which is of interest.

A **sample** is a set of items chosen from a population. When sampling from an infinite population it does not matter whether the sampling is with or without replacement. When taking a sample of individuals, e.g. for a sample survey, it is usual to sample without replacement to avoid getting data from the same individual more than once.

Specification	Ref.	Learning outcomes	Notes	Notation	Exclusions		
	STATISTICS: DATA PRESENTATION AND INTERPRETATION						
Data presentation for single variable	MD1	Be able to recognise and work with categorical, discrete, continuous and ranked data. Be able to interpret standard diagrams for grouped and ungrouped single-variable data.	Includes knowing this vocabulary and deciding what data presentation methods are appropriate: bar chart, dot plot, histogram, vertical line chart, pie chart, stem-and-leaf diagram, box-and-whisker diagram (box plot), frequency chart. Learners may be asked to add to diagrams in examinations in order to interpret data.	A frequency chart resembles a histogram with equal width bars but its vertical axis is frequency. A dot plot is similar to a bar chart but with stacks of dots in lines to represent frequency.	Comparative pie charts with area proportional to frequency.		
	D2	Understand that the area of each bar in a histogram is proportional to frequency. Be able to calculate proportions from a histogram and understand them in terms of estimated probabilities.	Includes use of area scale and calculation of frequency from frequency density.				
	D3	Be able to interpret a cumulative frequency diagram.					
	D4	Be able to describe frequency distributions.	Symmetrical, unimodal, bimodal, skewed (positively and negatively).		Measures of skewness.		

S	
AS Lev	
<u>è</u>	
₹.	á
⋜	
a	5
#	-
듄	r
ã	i
<u>a</u>	1.0
母.	e
ß	C
tics B	
<u>~</u>	7
2	ņ
=	,
ш.	3
_	-

Specification	Ref.	Learning outcomes	Notes	Notation	Exclusions
		STATISTICS: DATA PRESE	NTATION AND INTERPRETATION		
Data presentation	MD5	Understand that diagrams representing unbiased samples become more representative of theoretical probability distributions with increasing sample size.	e.g. A bar chart representing the proportion of heads and tails when a fair coin is tossed tends to have the proportion of heads increasingly close to 50% as the sample size increases.		
	D6	Be able to interpret a scatter diagram for bivariate data, interpret a regression line or other best fit model, including interpolation and extrapolation, understanding that extrapolation might not be justified.	Including the terms association, correlation, regression line. Learners should be able to interpret other best fit models produced by software (e.g. a curve). Learners may be asked to add to diagrams in examinations in order to interpret data.		Calculation of equation of regression line from data or summary statistics.
	D7	Be able to recognise when a scatter diagram appears to show distinct sections in the population. Be able to recognise and comment on outliers in a scatter diagram.	An outlier is an item which is inconsistent with the rest of the data. Outliers in scatter diagrams should be judged by eye.		
	D8	Be able to recognise and describe correlation in a scatter diagram and understand that correlation does not imply causation.	Positive correlation, negative correlation, no correlation, weak/ strong correlation.		
	D9	Be able to select or critique data presentation techniques in the context of a statistical problem.	Including graphs for time series.		

Bivariate data, association and correlation

Bivariate data consists of two variables for each member of the population or sample. An **association** between the two variables is some kind of relationship between them. **Correlation** measures linear relationships. At AS level, learners are expected to judge relationships from scatter diagrams by eye.

Specification	Ref.	Learning outcomes	Notes	Notation	Exclusions
		STATISTICS: DATA PRESENTA	TION AND INTERPRETATION		
Summary measures	MD10	Know the standard measures of central tendency and be able to calculate and interpret them and to decide when it is most appropriate to use one of them.	Median, mode, (arithmetic) mean, midrange. The main focus of questions will be on interpretation rather than calculation. Includes understanding when it is appropriate to use a weighted mean e.g. when using populations as weights.	$Mean = \overline{x}$	
	D11	Know simple measures of spread and be able to use and interpret them appropriately.	Range, percentiles, quartiles, interquartile range.		

S	
Level	
⊒.	ċ
⋜	3
a±	9
<u>ब</u>	!
na	C. C
Ė	
tics B	è
=	:
≦	į
Ξ	1

Specification	Ref.	Learning outcomes	Notes	Notation	Exclusions	
	STATISTICS: DATA PRESENTATION AND INTERPRETATION					
Summary measures	MD12	Know how to calculate and interpret variance and standard deviation for raw data, frequency distributions, grouped frequency distributions. Be able to use the statistical functions of a calculator to find mean and standard deviation.	sample variance: $s^2 = \frac{S_{xx}}{n-1}$ (†) where $S_{xx} = \sum_{i=1}^{n} (x_i - \overline{x})^2$ sample standard deviation: $s = \sqrt{\text{variance}}$ (‡)	s²	Corrections for class interval in these calculations.	
	D13	Understand the term outlier and be able to identify outliers. Know that the term outlier can be applied to an item of data which is: at least 2 standard deviations from the mean; OR at least 1.5 × IQR beyond the nearer quartile.	An outlier is an item which is inconsistent with the rest of the data.			
	D14	Be able to clean data including dealing with missing data, errors and outliers.				

Notation for sample variance and sample standard deviation

The notations s^2 and s for sample variance and sample standard deviation, respectively, are written into both British Standards (BS3534-1, 2006) and International Standards (ISO 3534). The definitions are those given above in equations (†) and (‡). The calculations are carried out using divisor (n-1).

In this specification, the usage will be consistent with these definitions. Thus the meanings of 'sample variance', denoted by s^2 , and 'sample standard deviation', denoted by s, are defined to be calculated with divisor (n-1).

In early work in statistics it is common practice to introduce these concepts with divisor n rather than (n-1). However there is no recognised notation to denote the quantities so derived.

Students should be aware of the variations in notation used by manufacturers on calculators and know what the symbols on their particular models represent.

Specification	Ref.	Learning outcomes	Notes	Notation	Exclusions
		STATISTICS	PROBABILITY		
Probability of events in a	*	Be able to calculate the probability of an event.	Using modelling assumptions such as equally likely outcomes.	P(A)	
finite sample space	ж	Understand the concept of a complementary event and know that the probability of an event may be found by means of finding that of its complementary event.		A' is the event "not- A ".	
Probability of two or more	*	Be able to calculate the expected frequency of an event given its probability.		Expected frequency $= nP(A)$	
events	*	Be able to use appropriate diagrams to assist in the calculation of probabilities.	e.g. tree diagrams, sample space diagrams, Venn diagrams.		
	Mu1	Understand and use mutually exclusive events and independent events.			Formal notation and definitions.
	u2	Know to add probabilities for mutually exclusive events.	e.g. to find $P(A \text{ or } B)$.		
	u3	Know to multiply probabilities for independent events.	e.g. to find $P(A \text{ and } B)$. Including the use of complementary events, e.g. finding the probability of at least one 6 in five throws of a dice.		

S	
Level	
⊒.	á
⋜	21010
ᇍ	3
the	=
œ	!
ematics	
₫.	0
S	9
₿	5
$\widehat{}$	'n
≦	c
(MEI)	1707

Specification	Ref.	Learning outcomes	Notes	Notation	Exclusions
	1	STATISTICS: PROBA	BILITY DISTRIBUTIONS		
Situations leading to a	MR1	Recognise situations which give rise to a binomial distribution.			
binomial distribution	R2	Be able to identify the probability of success, p , for the binomial distribution.	The binomial distribution as a model for observed data.	B(n, p), q = 1 - p \sim means 'has the distribution'.	
Calculations relating to binomial distribution	R3	Be able to calculate probabilities using the binomial distribution.	Including use of calculator functions.		
Mean and expected	R4	Understand and use mean $= np$.			Derivation of mean = np
frequencies for binomial distribution	R5	Be able to calculate expected frequencies associated with the binomial distribution.			
Discrete probability distributions	R6	Be able to use probability functions, given algebraically or in tables. Know the term discrete random variable.	Restricted to simple finite distributions.	X for the random variable. x or r for a value of the random variable.	
	R7	Be able to calculate the numerical probabilities for a simple distribution. Understand the term discrete uniform distribution.	Restricted to simple finite distributions.	$P(X = x)$ $P(X \le x)$	Calculation of $E(X)$ or $Var(X)$.

Situations which give rise to a binomial distribution

- An experiment or trial is conducted a fixed number of times.
- There are exactly 2 outcomes, which can be thought of as "success" or "failure".
- The probability of "success" is the same each time.
- The probability of "success" on any trial is independent of what has happened in previous trials.
- The random variable of interest is "the number of successes".

Specification	Ref.	Learning outcomes	Notes	Notation	Exclusions			
STATISTICS: STATISTICAL HYPOTHESIS TESTING								
Hypothesis testing	MH1	Understand the process of hypothesis testing and the associated language.	Null hypothesis, alternative hypothesis. Significance level, test statistic, 1-tail test, 2-tail test. Critical value, critical region (rejection region), acceptance region, p-value.					
	H2	Understand when to apply 1-tail and 2-tail tests.						
	НЗ	Understand that a sample is being used to make an inference about the population and appreciate that the significance level is the probability of incorrectly rejecting the null hypothesis.	For a binomial hypothesis test, the probability of the test statistic being in the rejection region will always be less than or equal to the intended significance level of the test, and will usually be less than the significance level of the test. Learners will not be tested on this distinction. If asked to give the probability of incorrectly rejecting the null hypothesis for a particular binomial test, either the intended significance level or the probability of the test statistic being in the rejection region will be acceptable.					

Null and alternative hypotheses

The null hypothesis for a hypothesis test is the default position which will only be rejected in favour of the alternative hypothesis if the evidence is strong enough. Assuming the null hypothesis is true, as a default position, allows the calculation of values of the test statistic which would be unlikely (have low probability) if the null hypothesis were true; this is the critical region (rejection region).

Specification	Ref.	Learning outcomes	Notes	Notation	Exclusions	
	STATISTICS: STATISTICAL HYPOTHESIS TESTING					
Hypothesis testing for a binomial	H4	Be able to identify null and alternative hypotheses (H ₀ and H ₁) when setting up a hypothesis test based on a binomial probability model.	H_0 of form $p=$ a particular value, with p a probability for the whole population.	H ₀ é, H ₁		
probability <i>p</i>	Н5	Be able to conduct a hypothesis test at a given level of significance. Be able to draw a correct conclusion from the results of a hypothesis test based on a binomial probability model and interpret the results in context.			Normal approximation.	
	Н6	Be able to identify the critical and acceptance regions.				

Conclusion from a hypothesis test

Learners are expected to make non-assertive conclusions in context.

E.g. "There is not enough evidence to conclude that the proportion of... has increased."

E.g. "There is enough evidence to indicate that the probability of has changed."

Specification	Ref.	Learning outcomes	Notes	Notation	Exclusions		
	MECHANICS: MODELS AND QUANTITIES						
Standard models in mechanics	Mp31	Know the language used to describe simplifying assumptions in mechanics.	Including the words: light; smooth; uniform; particle; inextensible; thin; rigid; long term.				
	p32	Understand and use the particle model.					
Units and quantities	p33	Understand and use fundamental quantities and units in the S.I. system: length, time, mass.	Metre (m), second (s), kilogram (kg).				
	p34	Understand and use derived quantities and units: velocity, acceleration, force, weight.	Metre per second (m s ⁻¹), metre per second per second (m s ⁻²), newton (N).				

S	
Level in	
⊒.	á
2	010101
<u>a</u>	7
≊	3
ther	r
ž	
ನ	7
matics	0
rics B	C
Ë	Č
	7
ME	707
_	c
▥	ņ
=	4

Specification	Ref.	Learning outcomes	Notes	Notation	Exclusions			
	MECHANICS: KINEMATICS IN 1 DIMENSION							
Motion in 1 dimension	Mk1	Understand and use the language of kinematics.	Position, displacement, distance travelled; speed, velocity; acceleration, magnitude of acceleration; relative velocity (in 1-dimension).					
			Average speed = distance travelled ÷ elapsed time					
			Average velocity = overall displacement ÷ elapsed time					
	k2	Know the difference between position, displacement, distance and distance travelled.						
	k3	Know the difference between velocity and speed, and between acceleration and magnitude of acceleration.						
Kinematics graphs	k4	Be able to draw and interpret kinematics graphs for motion in a straight line, knowing the significance (where appropriate) of their gradients and the areas underneath them.	Position-time, displacement-time, distance-time, velocity-time, speed-time, acceleration-time.					
Calculus in kinematics	k5	Be able to differentiate position and velocity with respect to time and know what measures result.		$v = \frac{\mathrm{d}r}{\mathrm{d}t}, a = \frac{\mathrm{d}v}{\mathrm{d}t} = \frac{\mathrm{d}^2r}{\mathrm{d}t^2}$				
	k6	Be able to integrate acceleration and velocity with respect to time and know what measures result.		$r = \int v \mathrm{d}t, v = \int a \mathrm{d}t$				
Constant acceleration formulae	k7	Be able to recognise when the use of constant acceleration formulae is appropriate.	Learners should be able to derive the formulae.	$s = ut + \frac{1}{2}at^{2}$ $s = vt - \frac{1}{2}at^{2}$ $v = u + at$ $s = \frac{1}{2}(u + v)t$				
Problem solving	k8	Be able to solve kinematics problems using constant acceleration formulae and calculus for motion in a straight line.		$v^2 - u^2 = 2as$				

Specification	Ref.	Learning outcomes	Notes	Notation	Exclusions		
MECHANICS: FORCES							
Identifying and representing	MF1	Understand the language relating to forces.	Weight, tension, thrust or compression, normal reaction (or normal contact force), frictional force, resistance, driving force.				
forces			Understand that the value of the normal reaction depends on the other forces acting.				
			Understand that there may be frictional force when the surface is not smooth (i.e. is rough).				
	F2	Know that the acceleration due to gravity is not a universal constant but depends on location in the universe. Know that on earth, the acceleration due to gravity is often modelled to be a constant, g m s ⁻² .	$g \approx 10$, $g \approx 9.8$ Unless otherwise specified, in examinations the value of g should be taken to be 9.8 .	Acceleration due to gravity, g m s ⁻² .	Inverse square law for gravitation.		
	F3	Be able to identify the forces acting on a system and represent them in a force diagram. Understand the difference between external and internal forces and be able to identify the forces acting on part of the system.					
Vector treatment of forces	F4	Be able to find the resultant of several concurrent forces when the forces are parallel or in two perpendicular directions or in simple cases of forces given as 2-D vectors in component form.					
	F5	Understand the concept of equilibrium and know that a particle is in equilibrium if and only if the vector sum of the forces acting on it is zero in the cases where the forces are parallel or in two perpendicular directions or in simple cases of forces given as 2-D vectors in component form.					

Acceleration due to gravity

The acceleration due to gravity ($g \text{ m s}^{-2}$) varies on earth between 9.76 and 9.83. It depends on latitude and height above sea level. The standard acceleration due to gravity is internationally agreed to be 9.80665; this value is stored in some calculators.

AS	
Level i	
3	;
Mati	
hem	;
ati	(
않.	(
В	9
(MEI)	000

Specification	Ref.	Learning outcomes	Notes	Notation	Exclusions
		MECHANICS: NEWTON'S L	AWS OF MOTION		
Newton's laws	Mn1	n1 Know and understand the meaning of Newton's three laws. Includes applying the laws to problems.			
for a particle	n2	Understand the term equation of motion.			
	n3	Be able to formulate the equation of motion for a particle moving in a straight line when the forces acting are parallel or in two perpendicular directions or in simple cases of forces given as 2-D vectors in component form.	Including motion under gravity.	F = ma where F is the resultant force. $F = ma$ where F is the resultant force.	Variable mass.
Connected particles	n4	Be able to model a system as a set of connected particles.	e.g. simple smooth pulley systems, trains. Internal and external forces for the system.		
	n5	Be able to formulate the equations of motion for the individual particles within the system.			
	n6	Know that a system in which none of its components have any relative motion may be modelled as a single particle with the mass of the system.	e.g. Train.		

Newton's laws of motion

- An object continues in a state of rest or uniform motion in a straight line unless it is acted on by a resultant force.
- II A resultant force \mathbf{F} acting on an object of fixed mass m gives the object an acceleration \mathbf{a} given by $\mathbf{F} = m\mathbf{a}$.
- When one object exerts a force on another, there is always a reaction which is equal in magnitude and opposite in direction to the acting force.

2g. Prior knowledge, learning and progression

- It is assumed that learners are familiar with the content of GCSE (9–1) Mathematics for first teaching from 2015.
- AS Level Mathematics B (MEI) provides the framework within which a large number of young people continue the subject beyond GCSE. It supports their mathematical needs across a broad range of other subjects at this level and provides a basis for subsequent quantitative work in a very wide range of higher education courses and in employment. It also supports the study of A Level Mathematics and AS Level Further Mathematics B (MEI).
- AS Level Mathematics B (MEI) builds from GCSE Mathematics and introduces calculus and its applications. It emphasises how mathematical ideas are interconnected and how mathematics can be applied to help make sense of data, to understand the physical world and to solve problems in a variety of contexts, including social sciences and business. It prepares students for further study and

- employment in a wide range of disciplines involving the use of mathematics.
- Some learners may wish to follow a
 mathematics course only up to AS Level, in
 order to broaden their curriculum, and to
 develop their interest and understanding of
 different areas of the subject. Others may
 follow a co-teachable route, completing a
 one—year AS course and then continuing to
 complete the second year of the two—year A
 level course, developing a deeper knowledge
 and understanding of mathematics and its
 applications.
- Learners who wish to specialise in mathematics or STEM subjects such as physics or engineering can further extend their knowledge and understanding of mathematics and its applications by taking AS or A Level Further Mathematics B (MEI).

There are a number of Mathematics specifications at OCR. Find out more at www.ocr.org.uk

3 Assessment of AS Level in Mathematics B (MEI)

3a. Forms of assessment

OCR AS Level in Mathematics B (MEI) consists of two components that are externally assessed.

The two externally assessed components (01–02) contain some synoptic assessment and some extended response questions.

Pure Mathematics and Mechanics (Component 01)

This component is worth 50% of the total AS level. All questions are compulsory and there are 70 marks in total; 18 to 22 of the marks are for mechanics. The

paper has a gradient of difficulty from shorter to longer questions and from easier to harder questions.

Pure Mathematics and Statistics (Component 02)

This component is worth 50% of the total AS level. All questions are compulsory and there are 70 marks in total; 28 to 32 of the marks are for statistics with some of these being for questions based on the pre-release data set. The paper has a gradient of difficulty from shorter to longer questions and from easier to harder questions.

3b. Assessment Objectives (AO)

There are 3 Assessment Objectives in OCR AS Level Mathematics B (MEI). These are detailed in the table below.

	Accordment Objectives	Weightings*
	Assessment Objectives	AS level
A01	Use and apply standard techniques Learners should be able to: select and correctly carry out routine procedures; and accurately recall facts, terminology and definitions.	60% (±2%)
AO2	Reason, interpret and communicate mathematically Learners should be able to:	20% (±2%)
	for the ability to 'use and apply standard techniques' (AO1) and/or to 'solve problems within mathematics and other contexts' (AO3) an appropriate proportion of the marks for the question/task will be attributed to the corresponding assessment objective(s).	
AO3	 Solve problems within mathematics and in other contexts Learners should be able to: translate problems in mathematical and non-mathematical contexts into mathematical processes; interpret solutions to problems in their original context, and, where appropriate, evaluate their accuracy and limitations; translate situations in context into mathematical models; use mathematical models; and evaluate the outcomes of modelling in context, recognise the limitations of models and, where appropriate, explain how to refine them. 	20% (±2%)
	Where questions/tasks targeting this assessment objective will also credit Learners for the ability to 'use and apply standard techniques' (AO1) and/or to 'reason, interpret and communicate mathematically' (AO2) an appropriate proportion of the marks for the question/task will be attributed to the corresponding assessment objective(s).	

AO weightings in AS Level in Mathematics B (MEI)

The relationship between the Assessment Objectives and the components are shown in the following table:

Community	AO marks per component			
Component	AO1	AO2	AO3	
Pure and Mechanics (H630/01)	40–44 marks	10–14 marks	14–18 marks	
Pure and Statistics (H630/02)	40–44 marks	14–18 marks	10–14 marks	
% of OCR AS Level in Mathematics B (MEI) (H630)	58–62%	18–22%	18–22%	

Across both papers combined in any given series, AO totals will fall within the stated percentages for the qualification. More variation is allowed per component, however, to allow for flexibility in the design of items.

3c. Total qualification time

Total qualification time (TQT) is the total amount of time, in hours, expected to be spent by a learner to achieve a qualification. It includes both guided learning hours and hours spent in preparation, study,

and assessment. The total qualification time for AS Level in Mathematics B (MEI) is 180 hours. The total guided learning time is 180 hours.

3d. Qualification availability outside of England

This qualification is available in England. For Wales and Northern Ireland please check the Qualifications in Wales Portal (QIW) or the Northern Ireland Department of Education Performance Measures /

Northern Ireland Entitlement Framework Qualifications Accreditation Number (NIEFQAN) list to see current availability.

3e. Language

This qualification is available in English only. All assessment materials are available in English only and all candidate work must be in English.

3f. Assessment availability

There will be one examination series available each year in May/June to **all** learners.

All examined components must be taken in the same examination series at the end of the course.

This specification will be certificated from the June 2018 examination series onwards.

3g. Retaking the qualification

Learners can retake the qualification as many times as they wish. They must retake all components of the qualification.

3h. Assessment of extended response

The assessment materials for this qualification provide learners with the opportunity to demonstrate their ability to construct and develop a sustained and coherent line of reasoning and marks for extended

responses are integrated into the marking criteria. Tasks which offer this opportunity will be found across both components.

3i. Synoptic assessment

- Synoptic assessment is the learner's understanding of the connections between different elements of the subject. It involves the explicit drawing together of knowledge, skills and understanding within different parts of the AS Level course.
- The emphasis of synoptic assessment is to encourage the understanding of Mathematics as a discipline.
- Synoptic assessment allows learners to demonstrate the understanding they have acquired from the course as a whole and their ability to integrate and apply that understanding. This level of understanding is needed for successful use of the knowledge and skills from this course in future life, work and study.
- Learners are required to know and understand the content of all the pure mathematics and to be able to apply the overarching themes, along with associated mathematical thinking and understanding, in both the assessment components of AS Mathematics B (MEI).
- In all the examination papers, learners will be required to integrate and apply their understanding in order to address problems which require both breadth and depth of understanding in order to reach a satisfactory solution.
- Learners will be expected to reflect on and interpret solutions, drawing on their understanding of different aspects of the course.

3j. Calculating qualification results

A learner's overall qualification grade for AS Level in Mathematics B (MEI) will be calculated by adding together their marks from the two components taken to give their total mark.

This mark will then be compared to the qualification level grade boundaries for the relevant exam series to determine the learner's overall qualification grade.

4 Admin: what you need to know

The information in this section is designed to give an overview of the processes involved in administering this qualification so that you can speak to your exams officer. All of the following processes require you to submit something to OCR by a specific deadline.

More information about the processes and deadlines involved at each stage of the assessment cycle can be found in the Administration area of the OCR website

OCR's *Admin overview* is available on the OCR website at http://www.ocr.org.uk/administration.

4a. Pre-assessment

Estimated entries

Estimated entries are your best projection of the number of learners who will be entered for a qualification in a particular series. Estimated entries should be submitted to OCR by the specified deadline. They are free and do not commit your centre in any way.

Final entries

Final entries provide OCR with detailed data for each learner, showing each assessment to be taken. It is essential that you use the correct entry code, considering the relevant entry rules.

Final entries must be submitted to OCR by the published deadlines or late entry fees will apply.

All learners taking AS Level in Mathematics B (MEI) must be entered for H630.

Entry code	Title	Component code	Component title	Assessment type
H630	Mathematics B (MEI)	01	Pure Mathematics and Mechanics	External Assessment
		02	Pure Mathematics and Statistics	External Assessment

Collecting evidence of student performance to ensure resilience in the qualifications system

Regulators have published guidance on collecting evidence of student performance as part of long-term contingency arrangements to improve the resilience of the qualifications system. You should review and consider this guidance when delivering this qualification to students at your centre.

For more detailed information on collecting evidence of student performance please visit our website at: https://www.ocr.org.uk/administration/general-qualifications/assessment/

4b. Special consideration

Special consideration is a post-assessment adjustment to marks or grades to reflect temporary injury, illness or other indisposition at the time the assessment was taken.

Detailed information about eligibility for special consideration can be found in the *JCQ* publication *A quide to the special consideration process*.

4c. External assessment arrangements

Regulations governing examination arrangements are contained in the JCQ *Instructions for conducting* examinations.

Head of centre annual declaration

The Head of Centre is required to provide a declaration to the JCQ as part of the annual NCN update, conducted in the autumn term, to confirm that the centre is meeting all of the requirements detailed in the specification. Any failure by a centre

to provide the Head of Centre Annual Declaration will result in your centre status being suspended and could lead to the withdrawal of our approval for you to operate as a centre.

Private candidates

Private candidates may enter for OCR assessments.

A private candidate is someone who pursues a course of study independently but takes an examination or assessment at an approved examination centre. A private candidate may be a part-time student, someone taking a distance learning course, or someone being tutored privately. They must be based in the UK.

Private candidates need to contact OCR approved centres to establish whether they are prepared to host them as a private candidate. The centre may charge for this facility and OCR recommends that the arrangement is made early in the course.

Further guidance for private candidates may be found on the OCR website: http://www.ocr.org.uk

4d. Results and certificates

Grade Scale

AS level qualifications are graded on the scale: A, B, C, D, E, where A is the highest. Learners who fail to reach the minimum standard for E will be

Unclassified (U). Only subjects in which grades A to E are attained will be recorded on certificates.

Results

Results are released to centres and learners for information and to allow any queries to be resolved before certificates are issued.

Centres will have access to the following results information for each learner:

- the grade for the qualification
- the raw mark for each component
- the total mark for the qualification.

The following supporting information will be available:

- raw mark grade boundaries for each component
- raw mark grade boundaries for the qualification.

Until certificates are issued, results are deemed to be provisional and may be subject to amendment.

A learner's final results will be recorded on an OCR certificate. The qualification title will be shown on the certificate as 'OCR Level 3 Advanced Subsidiary GCE in Mathematics B (MEI)'.

4e. Post-results services

A number of post-results services are available:

- Review of marking If you are not happy with the outcome of a learner's results, centres may request a review of marking. Full details of the post-results services are provided on the OCR website.
- Missing and incomplete results This service should be used if an individual subject result for a learner is missing, or the learner has been omitted entirely from the results supplied.
- Access to scripts Centres can request access to marked scripts.

4f. Malpractice

Any breach of the regulations for the conduct of examinations and non-exam assessment may constitute malpractice (which includes maladministration) and must be reported to OCR as

soon as it is detected. Detailed information on malpractice can be found in the JCQ publication Suspected Malpractice in Examinations and Assessments: Policies and Procedures.

5 Appendices

5a. Overlap with other qualifications

This qualification overlaps with A Level Mathematics A and with other specifications

in A Level Mathematics and AS Level Mathematics.

5b. Accessibility

Reasonable adjustments and access arrangements allow learners with special educational needs, disabilities or temporary injuries to access the assessment and show what they know and can do, without changing the demands of the assessment. Applications for these should be made before the examination series. Detailed information about eligibility for access arrangements can be found in the JCQ Access Arrangements and Reasonable Adjustments.

The AS Level qualification and subject criteria have been reviewed in order to identify any feature which could disadvantage learners who share a protected Characteristic as defined by the Equality Act 2010. All reasonable steps have been taken to minimise any such disadvantage.

5c. Mathematical notation

The tables below set out the notation that must be used by AS mathematics specifications. Students will be expected to understand this notation without need for further explanation.

1		Set Notation
1.1	€	is an element of
1.2	∉	is not an element of
1.3	⊆	is a subset of
1.4	С	is a proper subset of
1.5	$\{x_1, x_2, \ldots\}$	the set with elements x_1, x_2, \dots
1.6	{x:}	the set of all x such that
1.7	n(A)	the number of elements in set $\it A$
1.8	Ø	the empty set
1.9	ε	the universal set
1.10	A'	the complement of the set $\it A$
1.11	N	the set of natural numbers, $\{1, 2, 3,\}$
1.12	Z	the set of integers, $\{0,\pm 1,\pm 2,\pm 3,\dots\}$
1.13	\mathbb{Z}^{+}	the set of positive integers, $\{1, 2, 3,\}$
1.14	\mathbb{Z}_0^+	the set of non-negative integers, $\{0, 1, 2, 3,\}$

1.15	\mathbb{R}	the set of real numbers	
1.16	Q	the set of rational numbers, $\left\{ rac{p}{q} \colon p \in \mathbb{Z}, \; q \in \mathbb{Z}^+ ight\}$	
1.17	U	union	
1.18	Λ	intersection	
1.19	(x, y)	the ordered pair x, y	
1.20	[a, b]	the closed interval $\{x \in \mathbb{R} : a \le x \le b\}$	
1.21	[a, b)	the interval $\{x \in \mathbb{R} : a \le x < b\}$	
1.22	(a, b]	the interval $\{x \in \mathbb{R} : a < x \le b\}$	
1.23	(a, b)	the open interval $\{x \in \mathbb{R} : a < x < b\}$	
2		Miscellaneous Symbols	
2.1	=	is equal to	
2.2	<i>≠</i>	is not equal to	
2.3	=	is identical to or is congruent to	
2.4	≈	is approximately equal to	
2.5	∞	infinity	
2.6	α	is proportional to	
2.7	\therefore	therefore	
2.8	···	because	
2.9	<	is less than	
2.10	≤, ≤	is less than or equal to, is not greater than	
2.11	>	is greater than	
2.12	<i>></i> ,≥	is greater than or equal to, is not less than	
2.13	$p \Rightarrow q$	p implies q (if p then q)	
2.14	$p \Leftarrow q$	p is implied by q (if q then p)	
2.15	$p \Leftrightarrow q$	p implies and is implied by q (p is equivalent to q)	
3	Operations		
3.1	a+b	a plus b	
3.2	a-b	a minus b	
3.3	$a \times b$, ab , $a.b$	a multiplied by b	
3.4	$a \div b, \frac{a}{b}$	a divided by b	

3.7	\sqrt{a}	the non-negative square root of <i>a</i>		
3.9	n!	<i>n</i> factorial: $n! = n \times (n-1) \times \times 2 \times 1, \ n \in \mathbb{N}; \ 0! = 1$		
3.10	$\binom{n}{r}$, ${}^{n}C_{r}$, ${}_{n}C_{r}$	the binomial coefficient $\frac{n!}{r!(n-r)!}$ for $n,r\in\mathbb{Z}_0^+,r\leqslant n$ or $\frac{n(n-1)\dots(n-r+1)}{r!}$ for $n\in\mathbb{Q},r\in\mathbb{Z}_0^+$		
4		Functions		
4.1	f(x)	the value of the function f at x		
4.2	$f: x \mapsto y$	the function f maps the element x to the element y		
4.5	$\lim_{x \to a} f(x)$	the limit of $f(x)$ as x tends to a		
4.6	Δx , δx	an increment of x		
4.7	$\frac{\mathrm{d}y}{\mathrm{d}x}$	the derivative of y with respect to x		
4.8	$\frac{\mathrm{d}^n y}{\mathrm{d} x^n}$	the n^{th} derivative of y with respect to x		
4.9	$f'(x), f''(x),, f^{(n)}(x)$	the first, second,, n^{th} derivatives of $f(x)$ with respect to x		
4.10	$\dot{x}, \ddot{x}, \ldots$	the first, second, derivatives of x with respect to t		
4.11	$\int y \mathrm{d}x$	the indefinite integral of y with respect to x		
4.12	$\int_a^b y \mathrm{d}x$	the definite integral of y with respect to x between the limits $x=a$ and $x=b$		
5		Exponential and Logarithmic Functions		
5.1	e	base of natural logarithms		
5.2	e^x , $\exp x$	exponential function of x		
5.3	$\log_a x$	logarithm to the base a of x		
5.4	$\ln x$, $\log_{\rm e} x$	natural logarithm of x		
6	Trigonometric Functions			
6.1	sin, cos, tan	the trigonometric functions		
6.2	sin ⁻¹ , cos ⁻¹ , tan ⁻¹ arcsin, arccos, arctan	the inverse trigonometric functions		
6.3	0	degrees		
		,		

9	Vectors			
9.1	a , <u>a</u> , <u>a</u>	a, a, a the vector a, a, a; these alternatives apply throughout section 9		
9.2	AB	the vector represented in magnitude and direction by the directed line segment $AB\/$		
9.3	â	a unit vector in the direction of a		
9.4	i, j	unit vectors in the directions of the cartesian coordinate axes		
9.5	a , a	the magnitude of a		
9.6	AB , AB	the magnitude of \overrightarrow{AB}		
9.7	$\begin{pmatrix} a \\ b \end{pmatrix}$, $a\mathbf{i} + b\mathbf{j}$	column vector and corresponding unit vector notation		
9.8	r	position vector		
11	Probability and Statistics			
11.1	A, B, C, etc.	events		
11.4	P(A)	probability of the event A		
11.5	A'	complement of the event $\it A$		
11.7	X, Y, R, etc.	random variables		
11.8	x, y, r, etc.	values of the random variables X, Y, R etc.		
11.9	x_1, x_2, \dots	values of observations		
11.10	f_1, f_2, \dots	frequencies with which the observations x_1, x_2, \dots occur		
11.11	p(x), P(X=x)	probability function of the discrete random variable \boldsymbol{X}		
11.12	p_1, p_2, \dots	probabilities of the values x_1, x_2, \ldots of the discrete random variable X		
11.15	~	has the distribution		
11.16	B(n, p)	binomial distribution with parameters n and p , where n is the number of trials and p is the probability of success in a trial		
11.17	q	q=1-p for binomial distribution		
11.22	μ	population mean		
11.25	\overline{x}	sample mean		
11.26	s^2	sample variance		
11.27	S	sample standard deviation		
11.28	H_0	Null hypothesis		
11.29	H ₁	Alternative hypothesis		

12	Mechanics			
12.1	kg	kilograms		
12.2	m	metres		
12.3	km	kilometres		
12.4	m/s, m s ⁻¹	metres per second (velocity)		
12.5	m/s ² , m s ⁻²	metres per second per second (acceleration)		
12.6	F	Force or resultant force		
12.7	N	Newton		
12.9	t	time		
12.10	S	displacement		
12.11	u	initial velocity		
12.12	v	velocity or final velocity		
12.13	a	acceleration		
12.14	g	acceleration due to gravity		

5d. Mathematical formulae and identities

Learners must be able to use the following formulae and identities for AS mathematics, without these formulae and identities being provided, either in these forms or in equivalent forms. These formulae and identities may only be provided where they are the starting point for a proof or as a result to be proved.

Pure Mathematics

Quadratic Equations

$$ax^2 + bx + c = 0$$
 has roots
$$\frac{-b \pm \sqrt{b^2 - 4ac}}{2a}$$

Laws of Indices

$$a^{x} a^{y} \equiv a^{x+y}$$

$$a^{x} \div a^{y} \equiv a^{x-y}$$

$$(a^{x})^{y} \equiv a^{xy}$$

Laws of Logarithms

$$x = a^n \Leftrightarrow n = \log_a x \text{ for } a > 0 \text{ and } x > 0$$

$$\log_a x + \log_a y \equiv \log_a (xy)$$

$$\log_a x - \log_a y \equiv \log_a \left(\frac{x}{y}\right)$$
 $k \log_a x \equiv \log_a (x^k)$

Coordinate Geometry

A straight line graph, gradient m passing through (x_1, y_1) has equation

$$y - y_1 = m(x - x_1)$$

Straight lines with gradients m_1 and m_2 are perpendicular when $m_1m_2=-1$

Trigonometry

In the triangle ABC

Sine rule:

$$\frac{a}{\sin A} = \frac{b}{\sin B} = \frac{c}{\sin C}$$

Cosine rule:
$$a^2 = b^2 + c^2 - 2bc \cos A$$

$$Area = \frac{1}{2}ab\sin C$$

$$\cos^2 A + \sin^2 A \equiv 1$$

Mensuration

Circumference and Area of circle, radius *r* and diameter *d*:

$$C = 2\pi r = \pi d$$
 $A = \pi r^2$

Pythagoras' Theorem: In any right-angled triangle where a, b and c are the lengths of the sides and c is the hypotenuse:

$$c^2 = a^2 + b^2$$

Area of a trapezium = $\frac{1}{2}(a+b)h$, where a and b are the lengths of the parallel sides and h is their perpendicular separation.

Volume of a prism = area of cross section \times length

Calculus and Differential Equations

Differentiation

Function Derivative

 nx^{n-1} x^n e^{kx} ke^{kx}

f'(x) + g'(x)f(x) + g(x)

Integration

Function

 $\frac{1}{n+1}x^{n+1}+c, \ n \neq -1$ x^n

f'(x) + g'(x)f(x) + g(x) + c

Area under a curve = $_{a}\int^{b}y\,\mathrm{d}x\,(y\geq0)$

Vectors

$$|x\mathbf{i} + y\mathbf{j}| = \sqrt{(x^2 + y^2)}$$

Mechanics

Forces and Equilibrium

Weight =
$$mass \times g$$

Newton's second law in the form: F = ma

Kinematics

For motion in a straight line with variable acceleration:

$$v = \frac{dr}{dt} \qquad a = \frac{dv}{dt} = \frac{d^2r}{dt^2}$$
$$r = \int v \, dt \qquad v = \int a \, dt$$

Statistics

The mean of a set of data:
$$\overline{x} = \frac{\sum x}{n} = \frac{\sum fx}{\sum f}$$

Learners will be given the following formulae sheet in each question paper:

Formulae AS Level Mathematics B (H630)

Binomial series

$$(a+b)^n = a^n + {^nC_1} \ a^{n-1}b + {^nC_2} \ a^{n-2}b^2 + \dots + {^nC_r} \ a^{n-r}b^r + \dots + b^n \qquad (n \in \mathbb{N}),$$
 where ${^nC_r} = {n \choose r} = \frac{n!}{r! \ (n-r)!}$
$$(1+x)^n = 1 + nx + \frac{n(n-1)}{2!} x^2 + \dots + \frac{n(n-1)\dots(n-r+1)}{r!} x^r + \dots (\mid x \mid < 1, \ n \in \mathbb{R})$$

Differentiation from first principles

$$f'(x) = \lim_{h \to 0} \frac{f(x+h) - f(x)}{h}$$

Sample variance

$$s^{2} = \frac{1}{n-1} S_{xx} \text{ where } S_{xx} = \sum (x_{i} - \overline{x})^{2} = \sum x_{i}^{2} - \frac{\left(\sum x_{i}\right)^{2}}{n} = \sum x_{i}^{2} - n\overline{x}^{2}$$

Standard deviation, $s = \sqrt{\text{variance}}$

The binomial distribution

If
$$X \sim B(n, p)$$
 then $P(X = r) = {}^{n}C_{r}p^{r}q^{n-r}$ where $q = 1 - p$

Mean of X is np

Kinematics

Motion in a straight line

$$v = u + at$$

$$s = ut + \frac{1}{2}at^{2}$$

$$s = \frac{1}{2}(u + v)t$$

$$v^{2} = u^{2} + 2as$$

$$s = vt - \frac{1}{2}at^2$$

Summary of updates

Date	Version	Section	Title of section	Change
June 2018	1.1	Front cover	Disclaimer	Addition of Disclaimer
September 2018	2.1	Multiple		Revised sections 1 and 2 with new subsections focusing on key features and command words. Correction of minor typographical errors. No changes have been made to any assessment requirements.
January 2020	2.2	Back cover	NA	Delete reference to Social Community and replace with Online Support Centre
February 2021	2.3			Update to specification covers to meet digital accessibility standards
February 2023	2.4	3c	Total qualification time	Update to include Total Qualification Time and Guided Learning Hours (TQT/GLH) to comply with Qualifications in Wales regulations
February 2024	2.5	3d, 3e	Qualification availability, Language	Inclusion of disclaimer regarding language and availability
		4a	Pre-assessment	Update to include resilience guidance
		Checklist		Inclusion of Teach Cambridge

YOUR CHECKLIST

Our aim is to provide you with all the information and support you need to deliver our specifications.

	Bookmark OCR website for all the latest information and news on AS Leve Mathematics B (MEI)
	Sign up for <u>Teach Cambridge</u> : our personalised and secure website that provides teachers with access to all planning, teaching and assessment support materials
	Be among the first to hear about support materials and resourcesas they become available – register for <u>Mathematics B (MEI)</u>
	Find out about our <u>professional development</u>
	View our range of <u>skills guides</u> for use across subjects and qualifications
	Discover our new online <u>past paper service</u>
	Learn more about <u>Active Results</u>
П	Visit our <u>Online Support Centre</u>

Download high-quality, exciting and innovative AS Level Mathematics B (MEI) resources from ocr.org.uk/aslevelmathsmei

Resources and support for our AS Level Mathematics B (MEI) qualification, developed through collaboration between our Mathematics Subject Advisors, teachers and other subject experts, are available from our website. You can also contact our Mathematics Subject Advisors who can give you specialist advice, guidance and support.

Contact the team at:

01223 553998

maths@ocr.org.uk

@OCR_Maths

To stay up to date with all the relevant news about our qualifications, register for email updates at **ocr.org.uk/updates**

Visit our Online Support Centre at support.ocr.org.uk

follow us on



facebook.com/



linkedin.com/ company/ocr



@OCRexams



youtube.com/



OCR is part of Cambridge University Press & Assessment, a department of the University of Cambridge.

For staff training purposes and as part of our quality assurance programme your call may be recorded or monitored. ©OCR 2024 Oxford Cambridge and RSA Examinations is a Company Limited by Guarantee. Registered in England. Registered office The Triangle Building, Shaftesbury Road, Cambridge, CB2 8EA. Registered company number 3484466. OCR is an exempt charity.

OCR operates academic and vocational qualifications regulated by Ofqual, Qualifications Wales and CCEA as listed in their qualifications registers including A Levels, GCSEs, Cambridge Technicals and Cambridge Nationals.

Cambridge University Press & Assessment is committed to making our documents accessible in accordance with the WCAG 2.1 Standard. We're always looking to improve the accessibility of our documents. If you find any problems or you think we're not meeting accessibility requirements, please contact us.