



A Level Physics B (Advancing physics)

H557/02 Scientific literacy in physics

Insert

Friday 8 June 2018 – Morning

Time allowed: 2 hours 15 minutes

INSTRUCTIONS

- Do not send this Insert for marking; it should be retained in the centre or recycled.
- Please contact OCR Copyright should you wish to re-use this document.

INFORMATION

- This Insert contains the Advance Notice.
- This document consists of 8 pages.

Flying on sunshine

Having left the Earth nearly five years earlier, the space probe Juno entered orbit around Jupiter on July 4, 2016. A little over three weeks later, on July 26, the aeroplane Solar Impulse 2 landed in Abu Dhabi having flown around the world in a number of stages. Juno and Solar Impulse 2, both record-breakers, share a common power source – the Sun.

Juno has travelled further from the Sun than any previous solar-powered probe and Solar Impulse 2 is the first solar-powered aeroplane to circle the globe. These achievements show that there is much more to solar cells than simply units for recharging batteries to power calculators or LED garden lights. Banks of solar cells are increasingly seen on the roofs of houses, factories and schools and missions such as Juno and Solar Impulse 2 help push forward the technology of solar power, improving its efficiency and making sunshine an increasingly attractive source of energy.

Photovoltaic cells

5

10

15

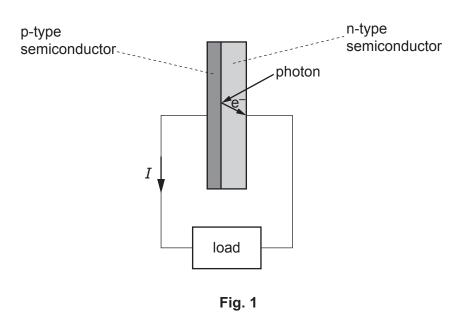
20

25

When light of sufficiently high frequency strikes a metal surface, photoelectrons are released. This is the photoelectric effect, explained by Einstein in 1905. In modern terminology, a photon transfers its energy to an individual electron which, if the energy of the photon is great enough, will escape the surface of the metal.

Photovoltaic cells (or solar cells) also rely on the transfer of energy from a photon to an electron. In this case, photons strike electrons within a semiconductor arrangement known as a p-n junction, a p-type semiconductor joined to an n-type semiconductor. The details of the physics of the junction are beyond the scope of this article.

If photons striking the cell have sufficient energy, electrons will be promoted into the 'n' region. This sets up an e.m.f. which can drive a current through a load. If the wavelength of light falling on the semiconductor is too long there will be no e.m.f. generated.



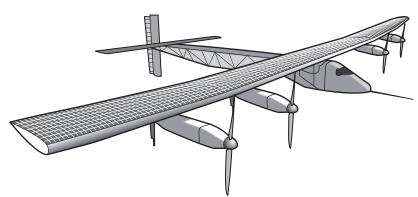
Diagrammatic representation of the principle of the p-n junction photovoltaic cell.

The photovoltaic cell is a slice of p-n material. Its upper surface (the top of the n-type layer) has a grid of wires to collect the electrons which pass through the load and then back to the p-type layer. The upper surface can also be given a non-reflective coating to increase the efficiency of the cell. An individual cell can produce an e.m.f. of about 0.5 V. Combining a number of cells in series increases the e.m.f. of the system. Typically, a number of cells are combined in a module which produces an e.m.f. of 12 V. Such modules can be combined to produce e.m.f.s and currents suitable for a range of applications. In nearly all cases, the cells are used to recharge batteries to provide a constant source of power independent of light levels.

35 Solar Impulse 2

30

A solar-powered aircraft needs to be light and have a large surface area of wing for gliding and to provide a surface for the solar cells.



Solar Impulse 2 Data

Number of solar cells: 17 000 Total area of solar cells: 270 m² Mass of batteries: 630 kg Energy storage in batteries:

 $9.4 \times 10^5 \,\mathrm{J\,kg^{-1}}$

Total mass of plane: 2300 kg Efficiency of solar cells: 23%

Wingspan: 72 m

Fig. 2 Solar Impulse 2

The skin of the wings is supported by an internal frame made from carbon fibre which is low-density, stiff and strong. The plane does not fly at a constant height; during daylight, when there is sufficient light to power the motors and recharge the batteries, it rises to a height of 8500 m. At night it glides down to a height of about 1500 m over a period of 4 hours. After this, the motors are powered by the batteries until the cycle repeats the next day.

Juno

55

60

The Atlas V rocket that launched Juno did not give the spacecraft sufficient energy to climb the gravitational potential well from Earth to Jupiter. To gain more energy, after orbiting the Sun for two years, Juno swung past the Earth, picked up kinetic energy from the planet and headed out for Jupiter.

This is a process known as a gravitational slingshot. Simplifying the situation greatly, imagine the situation shown in Fig. 3, where V_S is the velocity of the spacecraft relative to the Sun and V_E is the velocity of the Earth relative to the Sun.

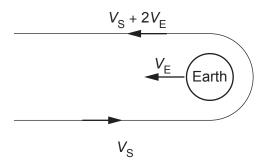
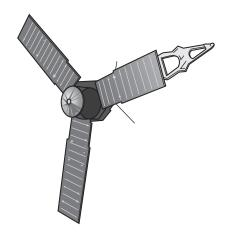


Fig. 3 Velocities of approach and recession of spacecraft to Earth, relative to the Sun.

From the point of view of an observer on the Earth, the spacecraft approaches at velocity $V_{\rm S} + V_{\rm E}$. The spacecraft swings past the Earth and leaves at the same speed relative to the Earth that it approached. But relative to the Sun things look rather different; its initial velocity is $V_{\rm S}$ and when the spacecraft is travelling away with a velocity $V_{\rm S} + V_{\rm E}$ relative to the Earth it will be travelling relative to the Sun at velocity $(V_{\rm S} + V_{\rm E}) + V_{\rm E} = V_{\rm S} + 2V_{\rm E}$.

Of course, spacecraft do not make head-on approaches to planets in this manner but this simplification shows the basic principle. When Juno performed the slingshot manoeuvre with the Earth, it increased its speed from $3.5 \times 10^4 \,\mathrm{m \, s^{-1}}$ to $4.2 \times 10^4 \,\mathrm{m \, s^{-1}}$.



Juno Data

number of solar cells: 19 000 total area of solar cells: 60 m² mass of spacecraft: 3600 kg

Fig. 4 Juno's three solar-cell arrays.

The intensity of solar radiation follows an inverse-square relationship with distance from the Sun. Jupiter is 5.2 astronomical units (AU) from the Sun; in other words, 5.2 times further from the Sun than the Earth is. The solar panels on Juno need to be as large and efficient as practicable. Powered only by the Sun, Juno will orbit Jupiter while sending valuable scientific data back to Earth. It is expected to make about 50 orbits of the planet until its instruments and solar cells are too damaged by radiation to be of further use and the spacecraft will be directed to fall towards Jupiter, burning up in the atmosphere of the giant planet.

65

Juno and Solar Impulse 2 show that solar cells have a bright future – even in the darker reaches of the Solar System.

END OF ADVANCE NOTICE ARTICLE

BLANK PAGE

BLANK PAGE



Copyright Information

OCR is committed to seeking permission to reproduce all third-party content that it uses in its assessment materials. OCR has attempted to identify and contact all copyright holders whose work is used in this paper. To avoid the issue of disclosure of answer-related information to candidates, all copyright acknowledgements are reproduced in the OCR Copyright Acknowledgements Booklet. This is produced for each series of examinations and is freely available to download from our public website (www.ocr.org.uk) after the live examination series.

If OCR has unwittingly failed to correctly acknowledge or clear any third-party content in this assessment material, OCR will be happy to correct its mistake at the earliest possible opportunity.

 $For queries \ or \ further \ information \ please \ contact \ the \ Copyright \ Team, \ First \ Floor, 9 \ Hills \ Road, \ Cambridge \ CB2 \ 1GE.$

OCR is part of the Cambridge Assessment Group; Cambridge Assessment is the brand name of University of Cambridge Local Examinations Syndicate (UCLES), which is itself a department of the University of Cambridge.