



A LEVEL

Examiners' report

CHEMISTRY B (SALTERS)

H433 For first teaching in 2015

H433/03 Summer 2019 series

Version 1

www.ocr.org.uk/science

Contents

Introduction	3
Paper 3 series overview	4
Question 1 (a)	5
Question 1 (b) (ii)	5
Question 1 (c)	6
Question 2 (a)	6
Question 2 (c)	7
Question 2 (d)	8
Question 2 (e) (i)	9
Question 2 (e) (ii)	9
Question 2 (f)	10
Question 2 (g)	10
Question 2 (h) (ii)	11
Question 3 (b)	11
Question 3 (c)	11
Question 3 (d)	11
Question 3 (e)	12
Question 4 (a)	13
Question 4 (b) (ii)	13
Question 4 (c) (i)	13
Question 4 (c) (ii)	14
Question 4 (d) (ii)	14



Would you prefer a Word version?

Did you know that you can save this pdf as a Word file using Acrobat Professional?

Simply click on File > Save As Other ... and select Microsoft Word

(If you have opened this PDF in your browser you will need to save it first. Simply right click anywhere on the page and select *Save as...* to save the PDF. Then open the PDF in Acrobat Professional.)

If you do not have access to Acrobat Professional there are a number of **free** applications available that will also convert PDF to Word (search for *pdf to word* converter).



We value your feedback We'd like to know your view on the resources we produce. By clicking on the icon above you will help us to ensure that our resources work for you.

Introduction

Our examiners' reports are produced to offer constructive feedback on candidates' performance in the examinations. They provide useful guidance for future candidates. The reports will include a general commentary on candidates' performance, identify technical aspects examined in the questions and highlight good performance and where performance could be improved. The reports will also explain aspects which caused difficulty and why the difficulties arose, whether through a lack of knowledge, poor examination technique, or any other identifiable and explainable reason.

Where overall performance on a question/question part was considered good, with no particular areas to highlight, these questions have not been included in the report. A full copy of the question paper can be downloaded from OCR.

Paper 3 series overview

H433/03 is one of the three examination components for the A Level examination for GCE Chemistry B. This synoptic component links together different areas of chemistry within different contexts, some practical, some familiar and some novel. To do well on this paper, candidates need to be comfortable applying their knowledge and understanding to unfamiliar contexts and be familiar with a range of practical techniques.

H433/03 is much more application based than the other two A Level Chemistry Components, H433/01 and H433/02, which have a greater emphasis on knowledge and understanding of the assessment outcomes from the specification.

H433/03 also contains more questions set in a practical context, including an insert based on a practical procedure, than H433/01 and H433/02.

Candidates who performed well on this paper generally did the following:	Candidates who did less well on this paper generally did the following:
 Performed standard calculations showing clear working (which allowed error carried forward marks to be given), and used appropriate significant figures. Produced clear, logical and concise responses for Level of Response Questions: 2(g), 4(d). Produced clear explanations of practical procedures, including errors and uncertainty and health and safety precautions. 2(c), 2(e)(i)(ii), 3(e) and 4(c)(i)(ii). Applied knowledge and understanding to questions set in a novel context: 1, 4. 	 Found it difficult to apply what they had learnt to unfamiliar situations. Produced responses that lacked depth, were sometimes peripheral to what had been asked, and sometimes simply repeating information provided. e.g. 2(g) 4(d). Showed unclear setting out of unstructured calculations, e.g. 3(b),4(b)(ii). Found it difficult to understand and utilise the observations and data included as part of the practical insert needed to answer Question 4.

The paper showed good discrimination with marks ranging from single figures to the mid-fifties.

Presentation continues to improve, and the layout of calculation workings, except for the lower ability candidates, was very good. In the "level of response" questions candidates often displayed good logic and reasoning in their answers but then lost marks by not fully complying with the requirements of the question, for example not identifying paracetamol in 2 (g).

There was no evidence that time constraints had led to a candidate underperforming. Scripts where there was no response to the final question also had large sections of the paper which had not been tackled.

Note

From this series students have been provided with a fixed number of answer lines and an additional answer space. The additional answer space will be clearly labelled as additional, and is only to be used when required. Teachers are encouraged to keep reminding students about the importance of conciseness in their answers. Please follow this link to our SIU

(https://www.ocr.org.uk/administration/support-and-tools/siu/alevel-science-538595/).

Question 1 (a)

1 A student taking A level chemistry and biology was researching the use of polymers in medicine. These are sometimes called biopolymers.

The student found that one of the most frequently used biopolymers is polylactic acid, PLA. PLA is made from lactic acid.

OН

Lactic acid

(a) Lactic acid is a chiral molecule.

Explain the term chiral in this context and use 3-D structures to help your explanation.

Explanation

.....

Structures

[3]

Many responses to this question were expressed in terms of the structure needed in a molecule for it to be chiral, rather than the properties of a chiral molecule such as lactic acid. Examiners were looking for the idea of non-superimposable mirror images (enantiomers) as well as correctly drawn 3D mirror image structures for the lactic acid molecule.

Question 1 (b) (ii)

(ii) State the strongest type of intermolecular bonding that occurs between PLA polymer chains.

Explain, in terms of electronegativity, how this intermolecular bonding arises.

The most common mistake made by a significant number of candidates in this question was to suggest hydrogen bonding was the strongest type of intermolecular bonding between the PLA polymer chains.

Question 1 (c)

(c) The industrial manufacture of PLA uses heterogeneous catalysts.

A simple model of heterogeneous catalysis has four steps.

Describe the four steps involved.

The most common error in answers to this question was to suggest that bonds <u>between</u> reactants (i.e. intermolecular bonds), rather than bonds <u>within</u> reactants (intramolecular bonds), were broken in step 2.

Question 2 (a)

2 A pair of chemistry students are asked to prepare a sample of paracetamol. They use the reaction shown in **Fig. 2.1**.

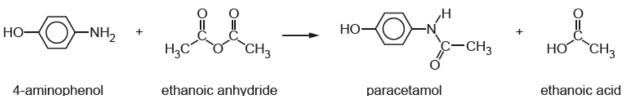


Fig. 2.1

(a) Identify the two functional groups in paracetamol, apart from the benzene ring.

1	
2	

This question was generally well answered by a majority of candidates. The most common errors seen included 'alcohol', rather than 'phenol', and 'amine' rather than 'amide'.

Question 2 (c)

(c) Fig. 2.2 shows some information found on a bottle of ethanoic anhydride.

The students use the information in Fig. 2.2 to write a risk assessment for ethanoic anhydride.

Ethanoic anhydride	Hazards
	Flammable
	Harmful by inhalation and if swallowed
$\mathbf{\nabla}$	Corrosive – causes burns



Suggest three precautions that the students should take when using ethanoic anhydride.

 دا دا	ì

Most candidates showed a good knowledge of appropriate safety precautions, although the suggestion of using a 'gas mask', as suggested by a small but significant proportion of candidates, was a disproportionate precaution relative to the hazard presented by ethanoic anhydride.

Question 2 (d)

(d) The mechanism for the reaction for the formation of paracetamol is shown in Fig. 2.3.

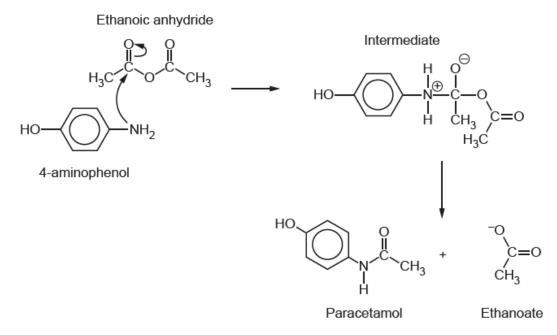


Fig. 2.3

Mark curly arrows to show the electron movements that occur in the **intermediate** to allow formation of the products in Fig. 2.3. [1]

This question proved very challenging and only higher ability candidates were able to show the electron movements.

()	AfL	It may help in future teaching and learning practice if students are encouraged to work backwards in questions like this.
		For example, in the paracetamol molecule the C=O must mean a pair of electrons have moved to form the 'second' bond in this structure. Likewise the three bonds to the N atom in paracetamol from the four bonds in the intermediate must mean the two bonding electrons have moved to the top H atom in the intermediate.

Question 2 (e) (i)

(e) The students carry out the preparation using water as solvent. Paracetamol is insoluble in water.

The students use the apparatus in Fig. 2.4 to separate the paracetamol from the reaction mixture.

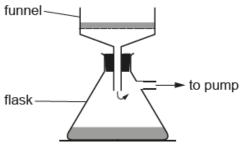


Fig. 2.4

(i) Name the technique in Fig. 2.4 and explain how this apparatus is used to get a sample of impure solid paracetamol.

[3]

Many good responses contained a detailed explanation of the technique. Others were rather vague and suggested a weaker understanding e.g. 'pressure in flask decreases allowing liquid to pass through funnel' or 'the pump provides high pressure to make sure the water ends up in the flask'.

Question 2 (e) (ii)

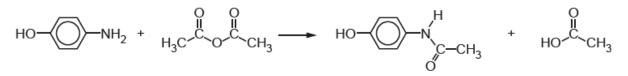
(ii) Suggest a reason for using the technique in Fig. 2.4 rather than simple filtration.

......[1]

Many candidates recognised that vacuum filtration was faster, however others were often too vague, answering in terms of efficiency- (e.g. the simple statement, seen many times, 'technique is more efficient' did not score this mark).

Question 2 (f)

Fig. 2.1 is repeated below.



4-aminophenol

ethanoic anhydride

paracetamol

ethanoic acid

Fig. 2.1

(f) The students then recrystallised their paracetamol sample.

The students started with a mass of 2.1g of 4-aminophenol and used excess ethanoic anhydride.

The mass of the dried recrystallised paracetamol produced was 1.5g.

Calculate the percentage yield for the students' reaction.

Give your answer to an appropriate number of significant figures.

percentage yield =% [3]

This question was well answered by a majority of candidates, the most common error being the wrong choice of significant figures. Candidates should make sure they give answers to the number of significant figures specified in the question. In this case, the question asks for the answer to be given to the 'appropriate' number of significant figures – this should be interpreted as the smallest number of significant figures in the data provided for the question (in this case, two).

Question 2 (g)

(g) The students sent pure samples of their reagents and products to a university lab. Spectra of all the compounds were produced.

The spectra from one of the compounds are shown below.

Use pieces of evidence from all the spectra to identify the compound. [6]

.....

A small, but significant, number of candidates did not read the question carefully enough and did not identify the compound at all, or produced a structure that was not one of the reactants or products. The best answers used all the spectra to not only to identify paracetamol as the compound, but also to explain why certain absorptions ruled out the other compounds featured in the synthesis.

Question 2 (h) (ii)

(ii) Suggest why there is a small peak at 61.

......[1]

A majority of candidate answers correctly indicated the presence of a ¹³C isotope; however some were unfortunately too vague, talking in general terms about 'different isotopes' being present.

Question 3 (b)

(b) K_a for ethanoic acid is 1.7×10^{-5} mol dm⁻³.

Show by calculation that the initial pH in experiment B is 4.8.

[2]

Examiners were looking for students to realise that [ethanoate ion] = [acid] and that following on from that $K_a = [H]$ and pK = pH (-log 1.7 x 10⁻⁵).

Candidate responses just stating $-\log 1.7 \times 10^{-5} = 4.8$ were not credited.

Question 3 (c)

(c) Explain why the pH of sodium ethanoate in experiment C is alkaline.

Include an equation in your answer.

.....

.....

......[2]

This question proved one of the most difficult on the paper. Very few appropriate equations were seen, with a common equation being the ionisation of sodium ethanoate in water. This was not credited.

The idea of a solution being alkaline because the concentration of hydroxide ions is higher than the concentration of hydrogen ions was often missing.

Question 3 (d)

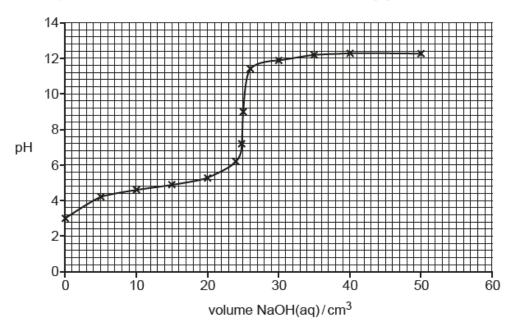
(d) Calculate the pH of the solution formed after the addition of sodium hydroxide solution in experiment D.

pH =[3]

Higher ability candidates tended to score 2 or 3 marks on this question - the third mark often dropped because the concentration of hydroxide ion used in the K_w expression had not been halved.

Question 3 (e)

(e) In a follow-up experiment, 25.0 cm³ of the ethanoic acid solution is titrated with a solution of sodium hydroxide of unknown concentration and the following graph is obtained.



Suggest a suitable practical procedure that would enable this graph to be obtained.

[3]

This question proved challenging. Many responses involved a standard titration using indicators which does not relate to the procedure used in this question. Only a few candidates realised the addition of much smaller volumes of NaOH was required near the 'end point' where the pH starts to rapidly change.

AfL	The extra emphasis on practical in this paper does require students to have hands on experience of practical techniques and procedures to be able to fully answer questions like the one above.
	Helpful written material on various practical procedures can be found in both the specification and in endorsed course textbooks, but these are no substitute to for the experience of carrying out and writing up these procedures.

Question 4 (a)

- 4 This question refers to the **Practical Insert** that is provided as an insert to this paper.
 - (a) Suggest why the titre values in Table 2 increase from sample 1 to sample 4.

.....[1]

Careful reading of the Practical insert is a necessity to answer questions that follow from the practical procedure. It was clear that many candidates did not spot that the length of time the spinach was left in the acid was the crucial factor here.

Question 4 (b) (ii)

(ii) Foods 'high' in iron usually contain more than 4 mg of iron per 100 g of foodstuff. A student states that the data in **Tables 1** and **2** show that spinach is 'high in iron'.

Comment on the student's statement.

Show calculations to support your comments, using the data for sample 4.

.....

.....[4]

This was one of the most discriminating questions on the paper.

Clarity of working by many candidates allowed examiners to award a significant number of 'ecf' marks.

Common mistakes included failing to correct back to 250 cm³ (but calculation often proceeded correctly thereafter); not converting to mg and/or not converting to 100g for the final step.

Question 4 (c) (i)

- (c) A student suggests that the titre values in the experiment are too small and give an unacceptable error for the final answer.
 - (i) Calculate the percentage uncertainty in titre 1 for sample 4.

percentage uncertainty = % [1]

The idea of uncertainties arising from certain techniques and measurements is an important concept in science (Specification mathematical requirement M1.3). Candidates found this question challenging, suggesting that they find the calculation of percentage uncertainty difficult.

(OCR support	The Practical Skills handbook contains information on the calculation of uncertainties (in Appendix 4, Measurements) which can be shared with
		students: https://www.ocr.org.uk/Images/208932-chemistry-practical-skills-
		handbook.pdf.

Question 4 (c) (ii)

(ii) The students want to reduce the percentage uncertainty in the titre values, while using the same equipment.

Suggest two ways in which they can do this.

This question differentiated well with higher ability candidates understanding how to reduce percentage uncertainty. Lower ability candidates often missed the statement in the question stem 'while using the same equipment', and provided answers about accuracy of apparatus- e.g. 'use a more accurate burette' or precision of measurements e.g. 'take more readings'.

Question 4 (d) (ii)

(d)* There are several d block metal ions, including complex ions, mentioned in the insert. These ions are different colours.

Explain the term **complex ion** and why different complexes of d block elements have different colours.

Give examples from the Insert.

[6]

This was less well answered than LoR Question 2 (g).

Many candidates had a better idea of what constituted "colour" than what constituted a complex ion. Failure to give an example of a complex ion (from the insert) resulted in the loss of marks and "emission" as the cause of colour is still being seen frequently.

Exemplar 1 below is a response of a very good response given a Level 3.

Exemplar 1

The term complex ion denotes a transition metal which is banded to a ligands by coordinate covalent bonds. A ligand is a molecule lion which has a lone pair of electrons which it can form covalest bond s nith complex jons have different coloured compounds, and this is because when ligenche form coordinate bands with transition metals they canac the d orbitals to spirt as they gain energy, with the destrong usually eccupying the loner energy states orbital. As the electrons of energy, the chy a bear bing light enorgy). they more up to the next orbital with the higher energy level (DE=hr) and the complementary colour is thansmitted Difference in colours of complex i ons is due to the difference of DE for ends conder, which is affected by the type of ligand (as different ligands cause & subshells to split differently) . type of metal isn, etc. An example seen in the Intert is the Fert which is Additional answer space if required Kithe can be shown as [Fe (1+20) 672+ , which is green, uhilst TFe (11-0), 7 34 (also written as Fest) is proposition Drange. So, edour or complex ions can also be affected by axidation state Another example is [Mg (11296)] 2t, which is pish. The colours of these complexes differ due to different. oxidation states or metal ions

The exemplar above uses all the key chemistry expected to answer this question. It has a clear logical structure and avoids the pitfalls such as emission of light being responsible for the colour as well as giving clear examples. This is a Level 3 response.

Supporting you

For further details of this qualification please visit the subject webpage.

Review of results

If any of your students' results are not as expected, you may wish to consider one of our review of results services. For full information about the options available visit the <u>OCR website</u>. If university places are at stake you may wish to consider priority service 2 reviews of marking which have an earlier deadline to ensure your reviews are processed in time for university applications.

activeresults

Review students' exam performance with our free online results analysis tool. Available for GCSE, A Level and Cambridge Nationals.

It allows you to:

- review and run analysis reports on exam performance
- analyse results at question and/or topic level*
- compare your centre with OCR national averages
- identify trends across the centre
- facilitate effective planning and delivery of courses
- identify areas of the curriculum where students excel or struggle
- help pinpoint strengths and weaknesses of students and teaching departments.

*To find out which reports are available for a specific subject, please visit <u>ocr.org.uk/administration/</u> <u>support-and-tools/active-results/</u>

Find out more at ocr.org.uk/activeresults

CPD Training

Attend one of our popular CPD courses to hear exam feedback directly from a senior assessor or drop in to an online Q&A session.

Please find details for all our courses on the relevant subject page on our website.

www.ocr.org.uk

OCR Resources: the small print

OCR's resources are provided to support the delivery of OCR qualifications, but in no way constitute an endorsed teaching method that is required by OCR. Whilst every effort is made to ensure the accuracy of the content, OCR cannot be held responsible for any errors or omissions within these resources. We update our resources on a regular basis, so please check the OCR website to ensure you have the most up to date version.

This resource may be freely copied and distributed, as long as the OCR logo and this small print remain intact and OCR is acknowledged as the originator of this work.

Our documents are updated over time. Whilst every effort is made to check all documents, there may be contradictions between published support and the specification, therefore please use the information on the latest specification at all times. Where changes are made to specifications these will be indicated within the document, there will be a new version number indicated, and a summary of the changes. If you do notice a discrepancy between the specification and a resource please contact us at: resources.feedback@ocr.org.uk.

Whether you already offer OCR qualifications, are new to OCR, or are considering switching from your current provider/awarding organisation, you can request more information by completing the Expression of Interest form which can be found here: www.ocr.org.uk/expression-of-interest

Please get in touch if you want to discuss the accessibility of resources we offer to support delivery of our qualifications: resources.feedback@ocr.org.uk

Looking for a resource?

There is now a quick and easy search tool to help find **free** resources for your qualification:

www.ocr.org.uk/i-want-to/find-resources/

www.ocr.org.uk

OCR Customer Support Centre

General qualifications

Telephone 01223 553998 Facsimile 01223 552627

Email general.qualifications@ocr.org.uk

OCR is part of Cambridge Assessment, a department of the University of Cambridge. For staff training purposes and as part of our quality assurance programme your call may be recorded or monitored.

© **OCR 2019** Oxford Cambridge and RSA Examinations is a Company Limited by Guarantee. Registered in England. Registered office The Triangle Building, Shaftesbury Road, Cambridge, CB2 8EA. Registered company number 3484466. OCR is an exempt charity.



