Qualification Accredited



AS LEVEL

Examiners' report

PHYSICAL EDUCATION

H155

For first teaching in 2016

H155/01 Summer 2022 series

Contents

Introduction	3
Paper 1 series overview	4
Question 1 (a)	5
Question 1 (b)	6
Question 1 (c) (i)	7
Question 1 (c) (ii)	8
Question 1 (d) (i)	8
Question 1 (d) (ii)	9
Question 2 (a)	9
Question 2 (b) (i)	10
Question 2 (b) (ii)	11
Question 2 (c) (i)	11
Question 2 (c) (ii)	12
Question 2 (d)	12
Question 3 (a)	13
Question 3 (b)	14
Question 3 (c) (i)	14
Question 3 (c) (ii)	15
Question 3 (d)	15
Section B	16
Question 4*	16

Introduction

Our examiners' reports are produced to offer constructive feedback on candidates' performance in the examinations. They provide useful guidance for future candidates.

The reports will include a general commentary on candidates' performance, identify technical aspects examined in the questions and highlight good performance and where performance could be improved. A selection of candidate answers are also provided. The reports will also explain aspects which caused difficulty and why the difficulties arose, whether through a lack of knowledge, poor examination technique, or any other identifiable and explainable reason.

Where overall performance on a question/question part was considered good, with no particular areas to highlight, these questions have not been included in the report.

A full copy of the question paper and the mark scheme can be downloaded from OCR.

Advance Information for Summer 2022 assessments

To support student revision, advance information was published about the focus of exams for Summer 2022 assessments. Advance information was available for most GCSE, AS and A Level subjects, Core Maths, FSMQ, and Cambridge Nationals Information Technologies. You can find more information on our website.

Would you prefer a Word version?

Did you know that you can save this PDF as a Word file using Acrobat Professional?

Simply click on File > Export to and select Microsoft Word

(If you have opened this PDF in your browser you will need to save it first. Simply right click anywhere on the page and select **Save as...** to save the PDF. Then open the PDF in Acrobat Professional.)

If you do not have access to Acrobat Professional, there are a number of **free** applications available that will also convert PDF to Word (search for PDF to Word converter).

3

Paper 1 series overview

There were some very good scripts offered in response to the Summer 2022 H155/01 examination paper, yet performance overall, quite logically varied greatly. The focus on AO1, AO2 and AO3 in centres appears to have clearly been embedded. Now that the specification is a few years old there is evidence that centres have a good grasp of what is required at the exam level. Candidates appear to understand what is required of them throughout all four sections and there was almost no evidence of candidates misinterpreting questions. Candidates clearly addressed the command words well in the majority of cases and followed the rubric of the paper accurately.

In response to the 10-mark question which required longer answers and different examination technique, candidates continue to show evidence of knowing the five generic criteria: 1. Knowledge and understanding, 2. Development of knowledge, 3. Examples, 4. Technical Vocabulary, and 5. Good quality of written communication. The question asked for candidates to describe methods of measuring types of strength specific to a heptathlete and evaluate the use of force plates in helping a heptathletes performance. Overall AO1 and AO2 were covered well, however the majority of candidates were unable to apply their answers in any depth to the heptathlete and the types of measurement which would best suit a heptathlete, so missed AO3 marks.

Candidates who did well on this paper generally did the following:

- interpreted the stroke volume heart rate graph accurately
- were able to explain how the muscle and respiratory pumps cause changes to venous return during exercise and recovery
- were able to evaluate glycogen loading using positives and negatives
- were able to analyse how cardiovascular adaptations affect a sports performer
- were able to describe all four lifestyle diseases of the cardiovascular system
- were able to explain the unbalanced forces on the upward phase of vertical jump
- included efficiency speed and range lever systems
- were able to relate methods of assessing strength to the heptathlete and give several positive evaluations of force plates.

Candidates who did less well on this paper generally did the following:

- didn't show workings for the heart rate / stroke volume calculations
- confused litres and millilitres in units for cardiac output
- misinterpreted the requirements of the question about venous return during exercise and recovery
- made vague definitions for breathing frequency and tidal volume
- included Internal intercostal muscles as contracting at rest
- were unable to evaluate the performance effects of glycogen loading
- didn't analyse cardiovascular adaptations
- did not use specific sporting examples for periodisation cycles
- considered asthma and cancer as lifestyle diseases of the CV system
- only managed to give the lever system number without explanation
- were not able to relate methods of assessing strength to the heptathlete and chose the wrong method for the component of strength.

Question 1 (a)

1 (a) Fig. 1.1 shows a performer stretching their right leg.



Fig. 1.1

Complete the table to analyse the movement at the right ankle joint as it moves in the direction of the arrow.

Joint	Movement	Agonist muscle	Type of contraction	Plane of movement	Fixator muscle
Right Ankle					

[5]

This question was generally well answered. The best candidates also included the correct fixator muscle, however the majority appeared to understand the concept of a fixator in the leg.

Question 1 (b)

(b) Fig. 1.2 is a graph showing the changes in heart rate and stroke volume for a performer from rest to maximal exercise and during a period of recovery.

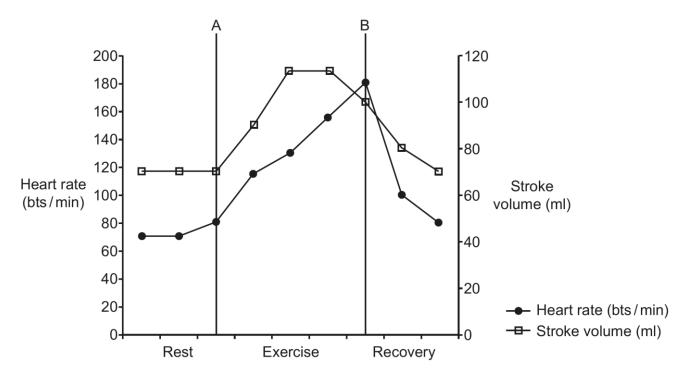


Fig. 1.2

Heart rate and stroke volume are used to calculate cardiac output.

Use the data in **Fig. 1.2** to calculate the cardiac output at point A and at point B, shown by the vertical lines.

What is the increase in cardiac output between points A and B? Show your workings.

Cardiac output at point A	
Cardiac output at point B	
ncrease in cardiac output between points A and B	
rı	

Graph misinterpretation

Many candidates used the data from the left hand side of the graph for both heart rate and stroke volume. They were still given marks if their calculations were correct even if they had used the wrong numerical value for the stroke volume. Very few were able to interpret the graph – 3 points given if maths was correct which is where most scored marks – many lost marks as they did not use of units.

(c) Venous return is the movement of blood from the veins to the right atrium of the heart.

Question 1 (c) (i)

(i)	Two mechanisms that aid venous return are the muscle pump and the respiratory pump. Describe these two venous return mechanisms.
	Muscle nump:

wiuscie pump.	
Respiratory pump:	
	[2]

Candidates showed appropriate understanding but did not express themselves correctly in their answers – they were too vague. In the mark scheme we were particularly looking for candidates to describe the effect on the veins for the muscle pump and the pressure changes in the respiratory pump.

Exemplar 1

Muscle pump: Thus is where skeletal muscles contract, Baveezn
the veins they surround jorcing blood back up to the
Decreofe Respiratory pump: On pressure in thoracic country is Pressure in blood very law, pressure created by inhalation, that pressure diffuses into blood makes from
stream high to Cow so blood returns back to hart also during exploration pressure is pharmeosed + forced throughout [2] blood vessels moving blood back up to hart

This is a good example of a candidate completing the question fully with reference to veins in the muscle pump and pressure assisting respiratory pump.

Question 1 (c) (ii)

(ii)	Explain how the muscle and respiratory pumps cause changes to venous return during exercise and during recovery.
	Exercise:
	Recovery:
	[2]
contractions /	ates repeated answers given in 1 (c) (i)— very little reference was made to more muscle breathing or fewer contractions. If candidates did get it correct, they often forgot to link with ease or decrease.

Question 1 (d) (i)

(d)	(i)	Define the terms breathing frequency and tidal volume and give a resting value for each.
		Breathing frequency:
		Resting value:
		Tidal volume:
		Resting value: [4]

A common mistake was breathing in **and** out – tidal volume often linked to heart beats. Units not used for resting values and often the resting values used were incorrect.

Question 1	(d)	(ii)	١

		(ii)	The	muscles that contract during breathing at rest are:	
			Put	a tick (✓) in the box next to the correct answer.	
			Α	Diaphragm and external intercostal muscles	
			В	Diaphragm and internal intercostal muscles	
			С	External intercostal and internal intercostal muscles	
			D	External intercostal and sternocleidomastoid muscles [1]	
	nerall ternal.		ell an	swered question. Some candidates considered 'C' with internal intercostals not	
Qı	uesti	on 2	2 (a)		
2	(a)	Gly	coge	n or carbohydrate loading is a nutritional ergogenic aid.	
		Eva	aluate	e the use of glycogen loading to aid performance in sport.	
				[5]	

A large percentage of the mark was based on what and how glycogen loading was and how it was completed. Most marks given for advantages and some marks hit a good spread of disadvantages. Many candidates missed marks by not referring to the stage of the loading (depletion or loading) when identifying strengths or weaknesses.

9

Exemplar 2

Ass An advantage of glycogen localing is the uncreased amount of glycogen stores in the body This means that parque is delayed which would be helpful for long distance athletes eg marathon
iunnis.
A disadiantage is there is a chance of wight gain which would prinche percomance in endurance events eq. leng distance swimming
There is also quistrointestinal problems when queoden loading are to the high amount q autonywates being tarin in
Adoliticnally, glycogen localing increases the rule

This is a good example of a candidate completing the question well and balancing strengths and weaknesses successfully

Question 2 (b) (i)

- (b) The aerobic capacity of a sports performer is affected by their age and gender.
 - (i) State two other factors that affect aerobic capacity.

1	
---	--

2**[2]**

This question was generally answered well.

Question 2 (b) (ii)

(ii)	Identify two cardiovascular adaptations from aerobic training and analyse how each of these adaptations would affect a sports performer.
	[4]
Many candid	ates scored well and were given 4 marks.
Question 2	2 (c) (i)
(c) (i)	Use a sporting example to explain each of the periodisation cycles of training.

Candidates who had a clear understanding of the topic area generally answered this question well, highlighting the link to length of time and practical example. Less successful candidates often talked about pre-season, competitive season and recovery.

Question 2 (c) (ii)

(ii)	How would the use of periodisation benefit performance in sport?
	[2]

Candidates generally were less successful on this question. Often producing long answers which didn't hit the requirements for marks to be achieved. Those candidates who were more successful generally hit points 1,2 and 5 on the marks scheme.

Question 2 (d)

(d)	Some people may develop diseases as a result of leading an unhealthy lifestyle.
	Describe four lifestyle diseases of the cardiovascular system.
	[41

Poor descriptions of lifestyle diseases – many candidates described lifestyle diseases for the respiratory system and not the cardiovascular system. Points 2 and 3 often not linked to coronary artery or restricting blood flow to the heart.

Question 3 (a)

3 (a) Fig. 3.1 is a diagram showing the stationary preparation phase, and the upward execution phase of a vertical jump.

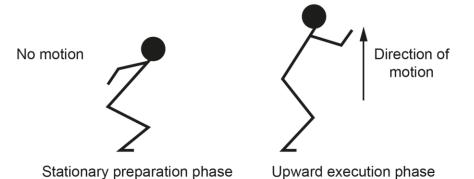


Fig. 3.1

phase of the vertical jump.
Stationary preparation phase
Upward execution phase
[6]

Apply your knowledge of balanced and unbalanced forces to explain the motion in each

The higher performing candidates on this question hit points 1,2,3,5,6 on the marks scheme. Very few candidates referenced Newton's first law in the stationary preparation stage. Generally, candidates who mentioned point 7 in the mark scheme did not reference it being a positive force.

Question 3 (b)

(b)	Explain the role of the components of a lever system in the production of movement.
	[5]

Generally done well. Diagrams used effectively. Very few candidates hit point 9 in the marks scheme.

Question 3 (c) (i)

- (c) Fig. 3.2 shows a diagram of a speed skater gliding in a straight line on an ice rink.
 - (i) Use Fig. 3.2 to draw the vertical and horizontal forces acting on the speed skater at this point in their skating action.

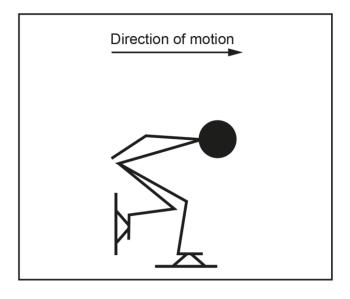


Fig. 3.2

[4]

The size of the arrows drawn by candidates were at times vague. Very few candidates were credited for point 3 (friction) as it often went in the wrong direction. Centre of mass not always starting point.

Question 3 (c) (ii)

	force acting between the surface of the skate and the ice.
	Why:
	How:
	[2]
-	was not answered well. Many responses showed a lack of understanding and many ven failed to access marks,

(ii) Use your diagram to suggest why and how the speed skater reduces the size of the

Question 3 (d)

(d)	Define the term centre of mass and use a practical example from sport to describe a factor that affects the position of the centre of mass.
	[3]

Candidates generally did not provide a detailed and accurate definition for the centre of mass. Point 2 was often missed. Sporting examples should be relevant and needed to reference the performer changing body position.

Section B

Question 4*

4 *	In athletics, the women's heptathlon has seven events: 100 m hurdles, 200 m and 800 m run, jump, long jump, shot put and javelin throw. Strength is a key fitness component for an athlet be able to maximise performance in the heptathlon.	_
	Describe the methods of measuring the types of strength that are most specific to a heptathle	te.
	Evaluate the use of force plates to aid the heptathlete's performance.	[10]

A good question but few candidates managed to hit Level 3. Those candidates that did showed equal balance between describing the methods used to measure strength and evaluate the use of force plates. Those in the middle band showed good knowledge but at times did not link this to a heptathlete and often talked about just the strength tests and force plates. Many in the bottom band did not refer to heptathlete activities, giving an unbalanced answer, either hitting just strength tests or just force plates. Some candidates scored low marks due to poor knowledge.

Exemplar 3

The one tep max best is where you set a weeky
white 21 that I have always and more reported
IK to can he was for any macrine to can be
weeks no several Groups of muscus. This measures
Maximal Stranger and explasive so it god for sharper out
donern and can be for ADDALLON 200m, and 100 m hardles.
The handgit dynamoraties a test of
maximal forethin straight sinted to Shappet and
daneila es sirong grip is necessary. Vou Oza
70.00 the algranoment and soils you strong wood
you head and adjust us your size Than as you
Squeeze tache your air down and you can do 3
Cepesitions on Lam Oun

This is a good example of a candidate completing the question well, managing to evaluate the method of measurement and applying it to the requirements of the heptathlete. 1 RM and hand grip dynamometer done well.

Supporting you

Post-results services

If any of your students' results are not as expected, you may wish to consider one of our post-results services. For full information about the options available visit the OCR website.

Keep up-to-date

We send a weekly roundup to tell you about important updates. You can also sign up for your subject specific updates. If you haven't already, sign up here.

OCR Professional Development

Attend one of our popular CPD courses to hear directly from a senior assessor or drop in to a Q&A session. Most of our courses are delivered live via an online platform, so you can attend from any location.

Please find details for all our courses on the relevant subject page on our <u>website</u> or visit <u>OCR professional development</u>.

Signed up for ExamBuilder?

ExamBuilder is the question builder platform for a range of our GCSE, A Level, Cambridge Nationals and Cambridge Technicals qualifications. Find out more.

ExamBuilder is **free for all OCR centres** with an Interchange account and gives you unlimited users per centre. We need an Interchange username to validate the identity of your centre's first user account for ExamBuilder.

If you do not have an Interchange account please contact your centre administrator (usually the Exams Officer) to request a username, or nominate an existing Interchange user in your department.

Active Results

Review students' exam performance with our free online results analysis tool. It is available for all GCSEs, AS and A Levels and Cambridge Nationals.

It allows you to:

- · review and run analysis reports on exam performance
- analyse results at question and/or topic level
- compare your centre with OCR national averages
- · identify trends across the centre
- · facilitate effective planning and delivery of courses
- · identify areas of the curriculum where students excel or struggle
- help pinpoint strengths and weaknesses of students and teaching departments.

Find out more.

Need to get in touch?

If you ever have any questions about OCR qualifications or services (including administration, logistics and teaching) please feel free to get in touch with our customer support centre.

Call us on

01223 553998

Alternatively, you can email us on **support@ocr.org.uk**

For more information visit

- □ ocr.org.uk/qualifications/resource-finder
- ocr.org.uk
- **6** /ocrexams
- **y** /ocrexams
- // /company/ocr
- /ocrexams

We really value your feedback

Click to send us an autogenerated email about this resource. Add comments if you want to. Let us know how we can improve this resource or what else you need. Your email address will not be used or shared for any marketing purposes.





Please note – web links are correct at date of publication but other websites may change over time. If you have any problems with a link you may want to navigate to that organisation's website for a direct search.



OCR is part of Cambridge University Press & Assessment, a department of the University of Cambridge.

For staff training purposes and as part of our quality assurance programme your call may be recorded or monitored. © OCR 2022 Oxford Cambridge and RSA Examinations is a Company Limited by Guarantee. Registered in England. Registered office The Triangle Building, Shaftesbury Road, Cambridge, CB2 8EA. Registered company number 3484466. OCR is an exempt charity.

OCR operates academic and vocational qualifications regulated by Ofqual, Qualifications Wales and CCEA as listed in their qualifications registers including A Levels, GCSEs, Cambridge Technicals and Cambridge Nationals.

OCR provides resources to help you deliver our qualifications. These resources do not represent any particular teaching method we expect you to use. We update our resources regularly and aim to make sure content is accurate but please check the OCR website so that you have the most up to date version. OCR cannot be held responsible for any errors or omissions in these resources.

Though we make every effort to check our resources, there may be contradictions between published support and the specification, so it is important that you always use information in the latest specification. We indicate any specification changes within the document itself, change the version number and provide a summary of the changes. If you do notice a discrepancy between the specification and a resource, please contact us.

You can copy and distribute this resource freely if you keep the OCR logo and this small print intact and you acknowledge OCR as the originator of the resource.

OCR acknowledges the use of the following content: N/A

 $Whether you already offer OCR qualifications, are new to OCR or are thinking about switching, you can request more information using our \underline{\text{Expression of Interest form}}.$

Please get in touch if you want to discuss the accessibility of resources we offer to support you in delivering our qualifications.